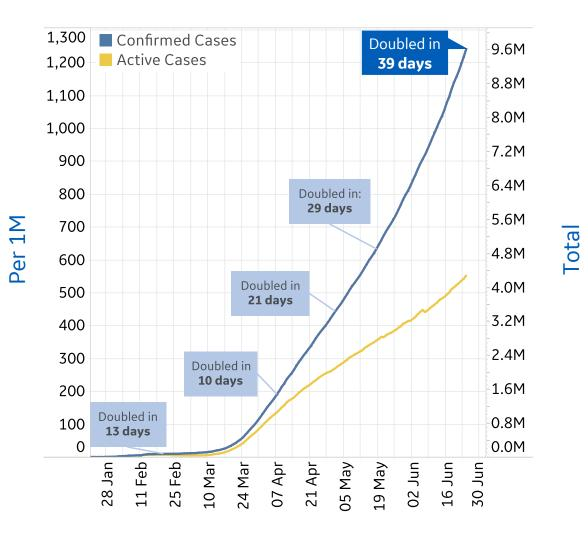


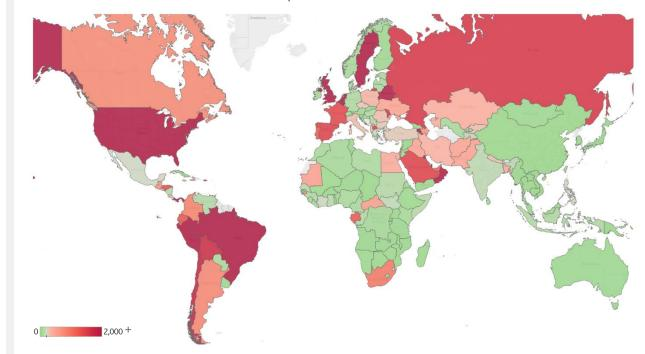
GE Healthcare COMMAND CENTERS

Updated 26 June 2020, 3:30 GMT 1

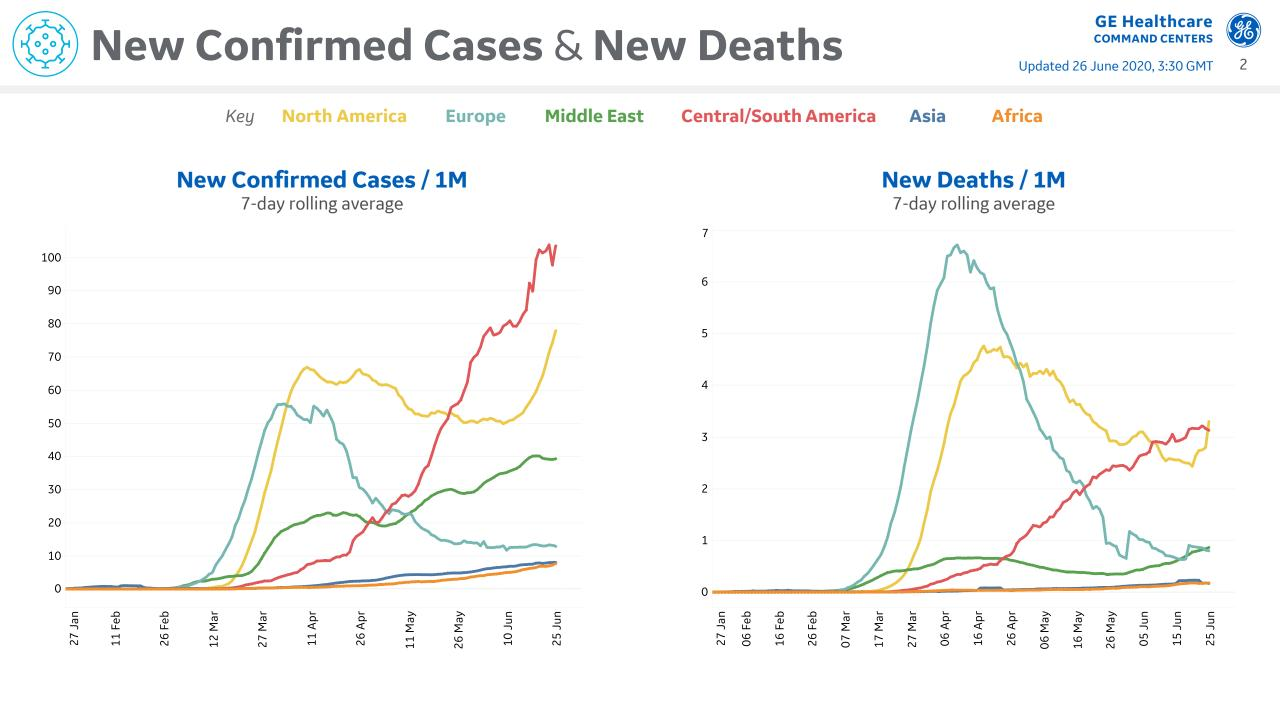
Trend since 22 Jan



Today per 1M Active cases = Confirmed – Recovered – Deaths



Per 1M:	Today	Change
Active Today	553	+2%
Active	10 new	+2%
Confirmed	23 new	+2%
Deaths	1 new	+1%
Recovered	12 new	+2%







Updated 26 June 2020, 3:30 GMT 3

1 - 25						•		26 - 50						•	
1-23			Today		Tota	l since a	22 Jan	20-50			Today		Total	since	22 Jan
	Active Today	Confirmed	Deaths	Recovered	Total Confirmed	Total Deaths	Total Recovered		Active Today	Confirmed	Deaths	Recovered	Total Confirmed	Total Deaths	Total Recovered
Qatar	5,966	368	1	507	31,877	37	25,874	Portugal	1,224	31	1	29	3,964	152	2,587
Sweden	5,808	155	2	0	6,326	518	0	Dom. Rep.	1,126	47	1	20	2,686	64	1,495
US	4,938	121	7	23	7,318	376	2,005	UAE	1,121	43	0	76	4,708	31	3,555
UK	3,900	16	2	0	4,558	638	20	Singapore	1,044	19	0	52	7,305	4	6,257
Armenia	3,630	260	4	181	7,589	134	3,825	Eq. Guinea	1,036	240	0	0	1,426	23	367
Peru	3,294	119	5	-12	8,146	266	4,586	South Africa	946	111	1	52	1,996	39	1,011
Bahrain	3,238	300	1	308	14,152	42	10,873	Colombia	845	70	2	24	1,519	51	624
Oman	3,180	267	0	108	6,835	28	3,627	EU	822	10	0	7	2,817	298	1,698
Panama	3,169	233	4	1	6,730	131	3,430	Argentina	808	58	1	21	1,161	25	327
Belgium	2,967	9	0	10	5,264	839	1,457	Canada	769	10	1	9	2,768	227	1,772
Netherlands	2,557	6	0	0	2,925	357	11	Israel	703	41	0	7	2,588	36	1,849
Brazil	2,322	186	5	90	5,778	259	3,197	Guinea-Bissau	684	0	0	0	791	10	97
Kuwait	2,127	213	0	130	10,019	79	7,813	Guatemala	672	45	1	1	872	35	165
Belarus	1,965	46	1	138	6,390	39	4,386	Azerbaijan	652	54	1	29	1,465	18	795
Chile	1,822	243	9	221	13,552	256	11,473	Kosovo	588	0	0	0	1,175	20	567
Bolivia	1,735	87	3	47	2,442	78	629	Central Africa	538	30	0	8	672	8	126
Russia	1,576	49	1	44	4,202	59	2,567	Mauritania	515	47	1	32	804	26	263
Moldova	1,575	93	2	50	3,831	124	2,132	Afghanistan	496	14	1	7	775	17	261
North Macedo	1,519	72	3	36	2,686	127	1,040	Ukraine	490	23	0	8	934	25	420
Saudi Arabia	1,474	97	1	146	4,901	41	3,386	Iraq	489	61	3	31	973	36	449
Spain	1,471	9	0	0	5,293	606	3,216	Pakistan	487	13	0	13	886	18	381
France	1,419	0	0	3	3,032	456	1,156	Bangladesh	446	24	0	11	769	10	313
Honduras	1,347	80	1	6	1,551	43	162	Haiti	433	10	0	0	486	8	45
Ecuador	1,288	86	4	63	3,013	246	1,479	Egypt	413	15	1	4	597	25	160
Gabon	1,248	59	0	42	2,286	18	1,020	Total World	553	23	1	12	1,241	63	625

Several countries are revising and updating case counts

Confirmed Cases in **Armenia** increased 14% since 21 June

Top 50 countries selected by Active Cases / 1M Excluded countries with population < 1M



Top 50 Countries: Raw Volume

1 - 25			Today		Total since 22 Jan26 - 50			Today			Total since 22 Jan				
	Active Cases	Confirmed	Deaths	Recovered	Total Confirmed	Total Deaths	Total Recovered		Active Cases	Confirmed	Deaths	Recovered	Total Confirmed	Total Deaths	Total Recovered
US	1,634,327	39,972	2,425	7,401	2,422,299	124,410	663,562	Belarus	18,567	437	5	1,312	60,382	367	41,448
Brazil	493,619	39,483	1,141	19,055	1,228,114	54,971	679,524	Qatar	17,188	1,060	2	1,461	91,838	106	74,544
EU	365,811	4,534	142	2,930	1,254,271	132,542	755,918	Oman	16,238	1,366	2	548	34,902	144	18,520
UK	264,780	1,118	149	16	309,455	43,314	1,361	Panama	13,673	1,007	17	6	29,037	564	14,800
Russia	229,997	7,105	91	6,335	613,148	8,594	374,557	Honduras	13,340	795	9	54	15,366	426	1,600
Pakistan	107,615	2,775	59	2,861	195,745	3,962	84,168	Portugal	12,484	311	6	299	40,415	1,549	26,382
Peru	108,616	3,913	175	-364	268,602	8,761	151,225	Dom. Rep.	12,220	510	7	217	29,141	698	16,223
France	92,655	0	21	224	197,885	29,755	75,475	Guatemala	12,047	800	22	19	15,619	623	2,949
Bangladesh	73,490	3,946	39	1,829	126,606	1,621	51,495	UAE	11,090	430	1	760	46,563	308	35,165
Spain	68,780	400	3	0	247,486	28,330	150,376	Armenia	10,756	771	11	538	22,488	397	11,335
Sweden	58,660	1,566	21	0	63,890	5,230	0	Kuwait	9,082	909	2	558	42,788	339	33,367
South Africa	56,109	6,579	87	3,100	118,375	2,292	59,974	Azerbaijan	6,613	547	6	291	14,852	180	8,059
Saudi Arabia	51,329	3,372	41	5,085	170,639	1,428	117,882	Moldova	6,352	375	7	199	15,453	502	8,599
Netherlands	43,817	110	3	0	50,122	6,119	186	Singapore	6,106	113	0	305	42,736	26	36,604
Colombia	42,973	3,553	87	1,212	77,313	2,611	31,729	Israel	6,084	356	1	67	22,400	309	16,007
Egypt	42,259	1,569	83	403	61,130	2,533	16,338	Bahrain	5,509	511	2	524	24,081	71	18,501
Argentina	36,519	2,606	34	972	52,457	1,150	14,788	Haiti	4,935	114	4	0	5,543	96	512
Chile	34,834	4,648	172	4,234	259,064	4,903	219,327	North Macedo	3,164	150	6	75	5,595	265	2,166
Belgium	34,391	109	4	119	61,007	9,726	16,890	Gabon	2,777	131	1	93	5,087	40	2,270
Canada	29,027	376	23	336	104,463	8,567	66,869	Central Africa	2,597	145	2	35	3,244	40	607
Ecuador	22,716	1,513	69	1,106	53,156	4,343	26,097	Mauritania	2,395	220	3	151	3,739	119	1,225
Ukraine	21,411	1,002	17	356	40,854	1,078	18,365	Eq. Guinea	1,454	337	0	0	2,001	32	515
Bolivia	20,252	1,016	37	543	28,503	913	7,338	Guinea-Bissau	1,346	0	0	0	1,556	19	191
Afghanistan	19,326	535	36	305	30,175	675	10,174	Kosovo	1,085	0	0	0	2,169	37	1,047
Iraq	19,651	2,437	107	1,237	39,139	1,437	18,051	Total World	4,281,596	178,479	6,554	92,803	9,609,829	489,312	4,838,921

Reported deaths in **Argentina** increased 21% over the last 7 days

Top 50 countries selected by Active Cases / 1M Excluded countries with population < 1M

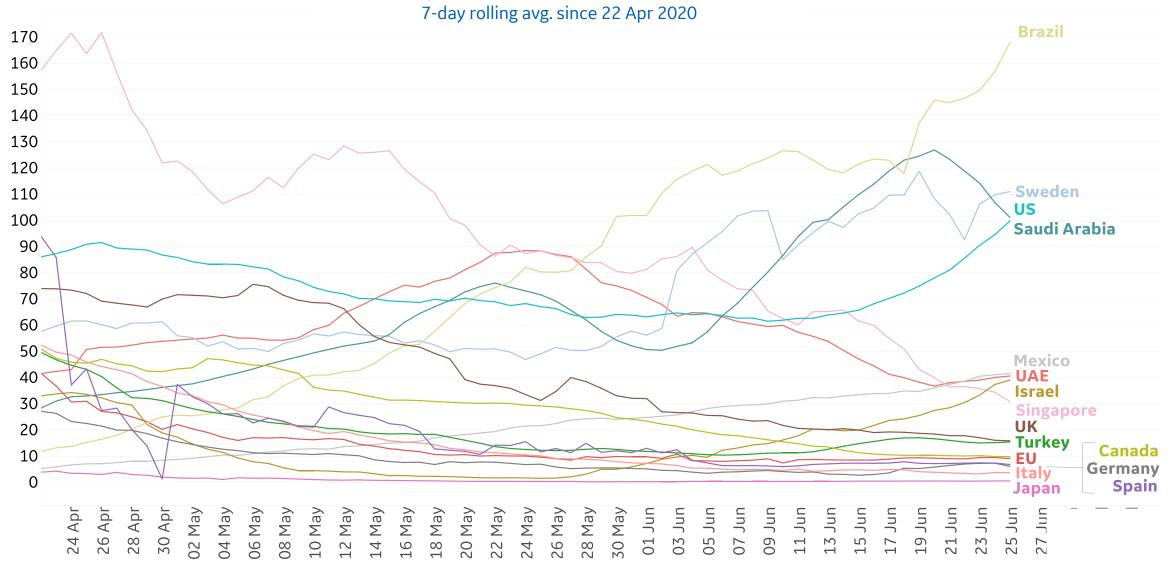
New Confirmed Cases in Select Countries

GE Healthcare

5

Updated 26 June 2020, 3:30 GMT

Daily New Confirmed Cases / 1M



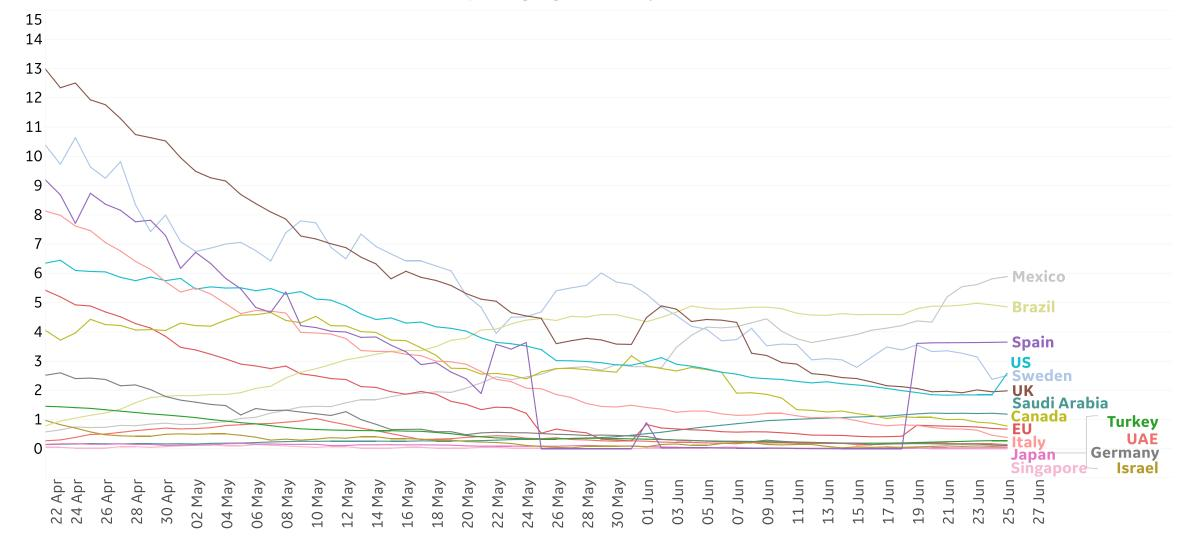




Updated 26 June 2020, 3:30 GMT 6

Daily New Deaths / 1M

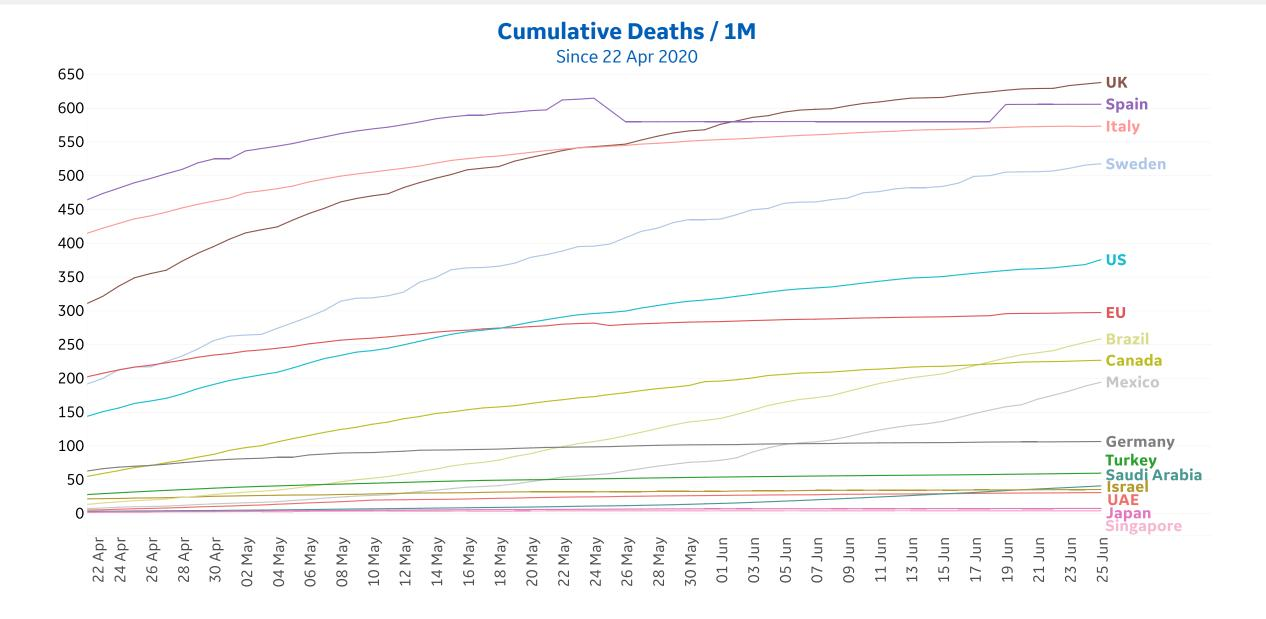
7-day rolling avg. since 22 Apr 2020



Cumulative Deaths in Select Countries رُوُُو^ا



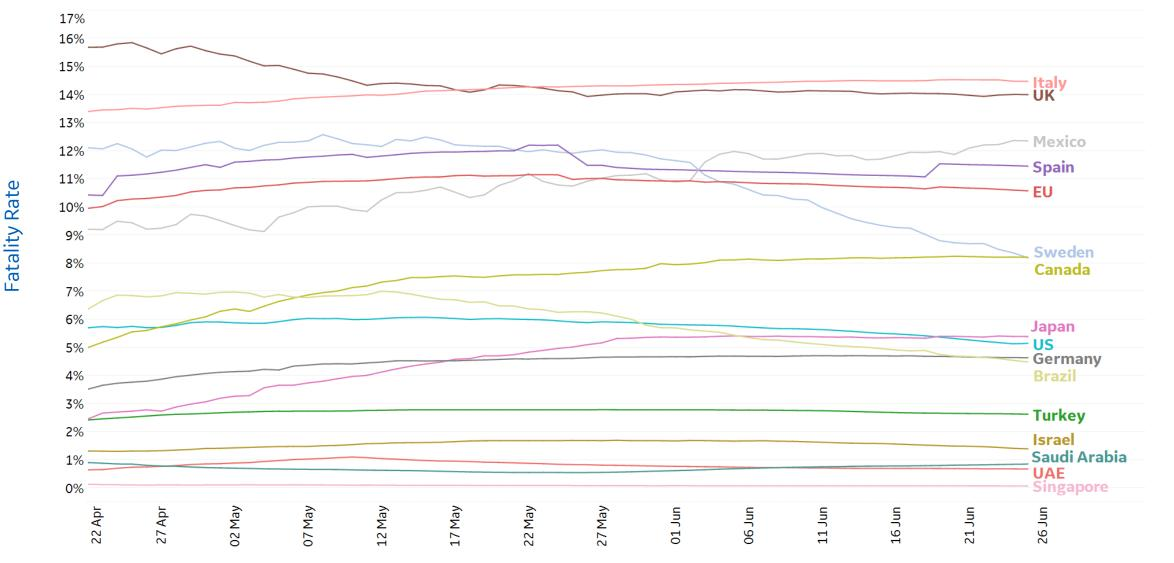
Updated 26 June 2020, 3:30 GMT







Since 22 Apr 2020



🛞 % Change in Case Volume in Select Countries

Updated 26 June 2020, 3:30 GMT

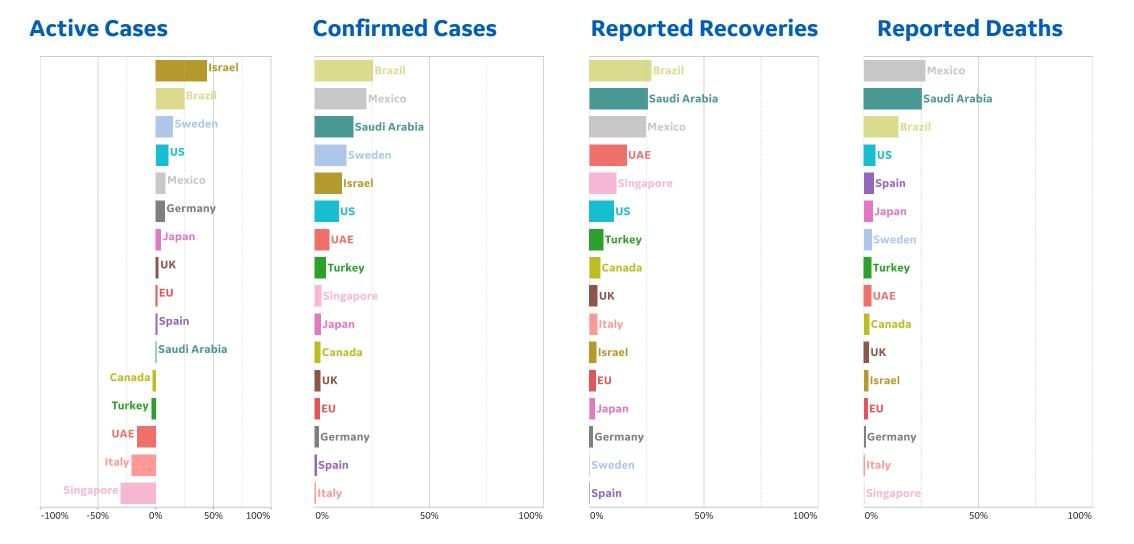
GE Healthcare

COMMAND CENTERS

ge)

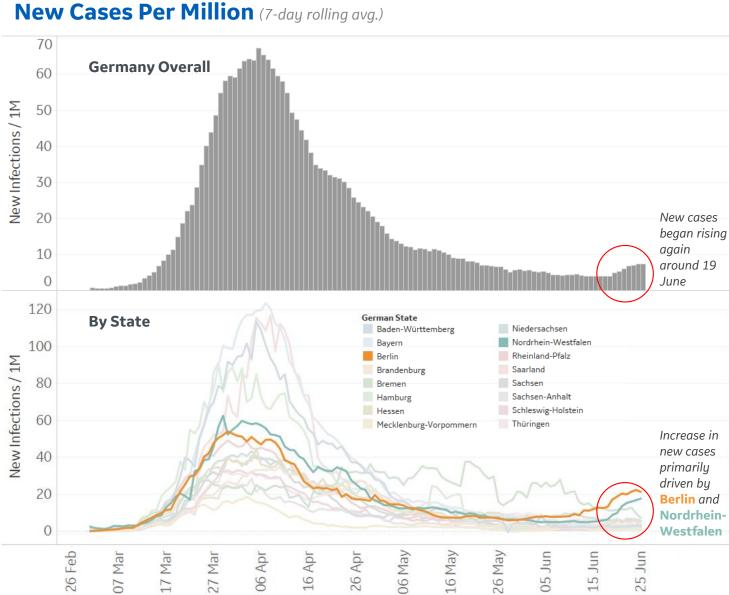
9

Over Previous 7 days

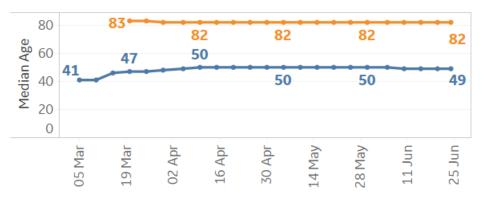


ر°°°' **Feature: Germany**

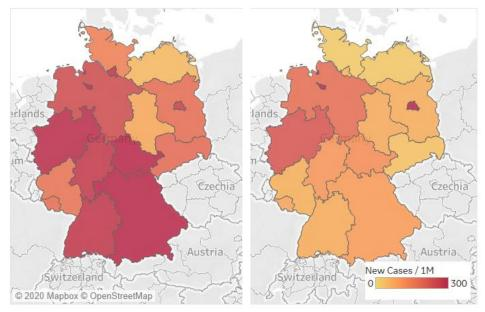
GE Healthcare ge . **COMMAND CENTERS**



Median Age of All Cases and Deaths over time



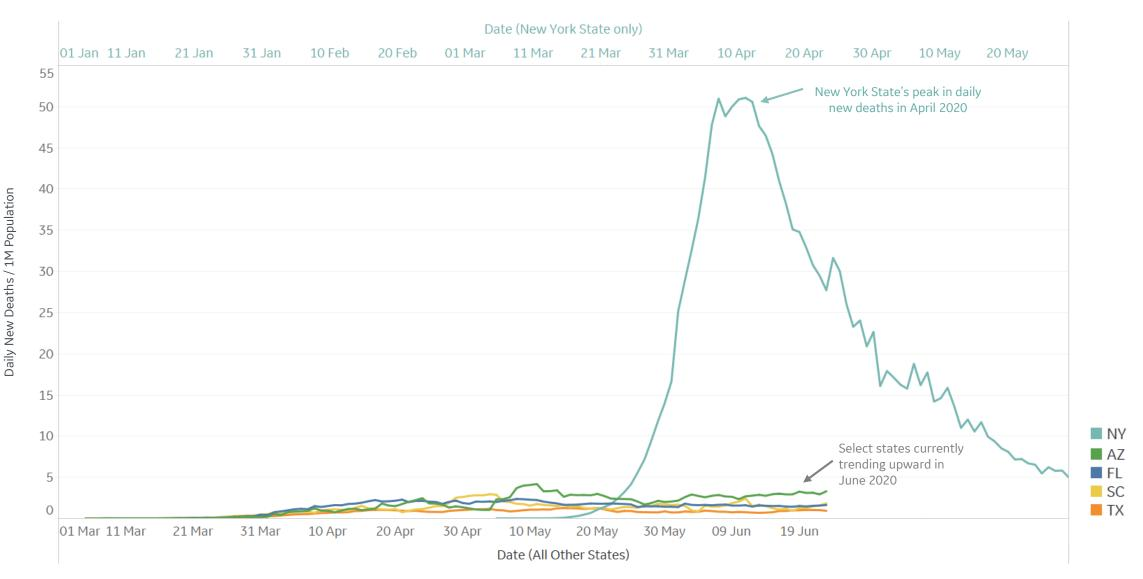
New Cases in May vs. June



New Cases / 1M from 1 May – 31 May New Cases / 1M from 1 Jun – 25 Jun



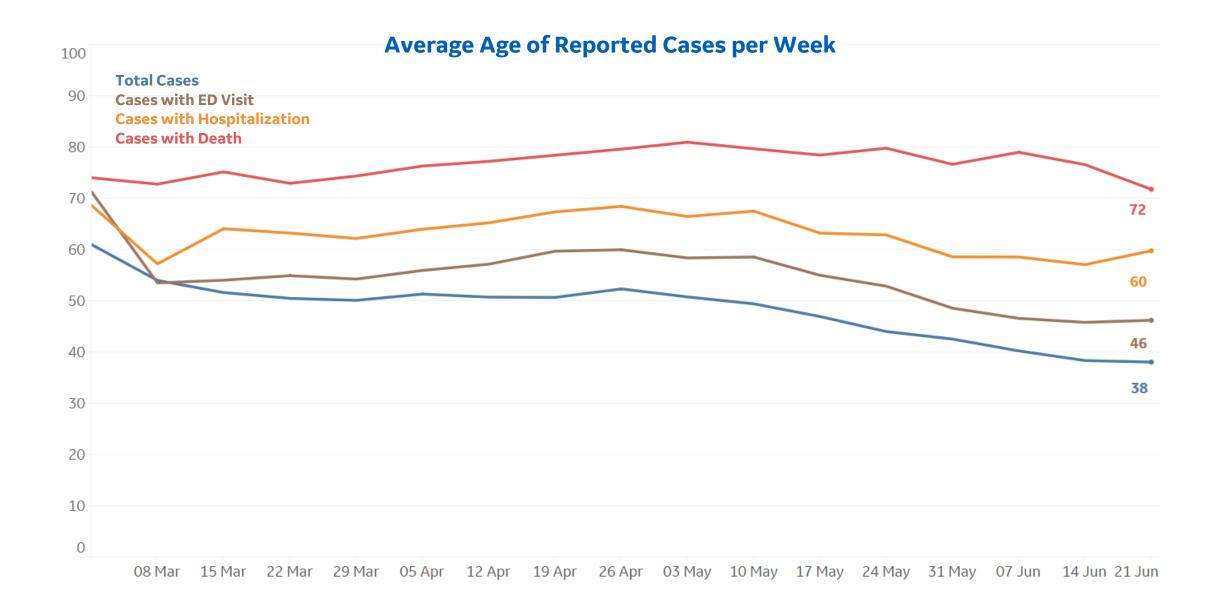
Daily New Deaths / 1M in New York in April compared to Select States in June (7 day moving avg)



Feature: Cases by Age Over Time in Florida



Updated 26 June 2020, 3:30 GMT 12





Feature: Trends in CC Ecosystem Cities

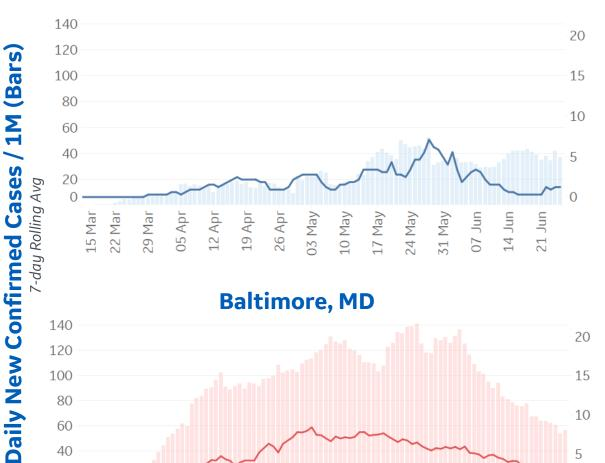


/ 1M (Lines)

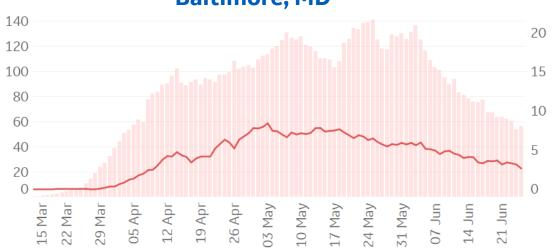
Updated 26 June 2020, 3:30 GMT 13

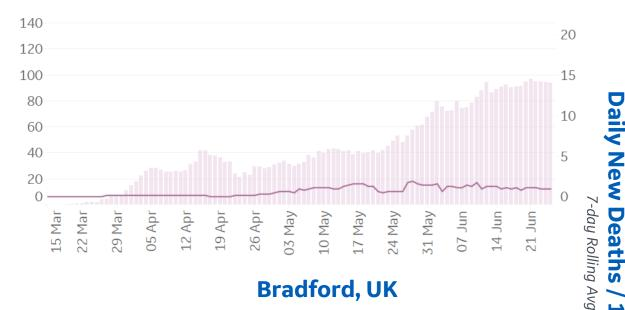






Baltimore, MD





Bradford, UK





Daily New Confirmed Cases / 1M (Bars)

Feature: Trends in CC Ecosystem Cities



Daily New Deaths

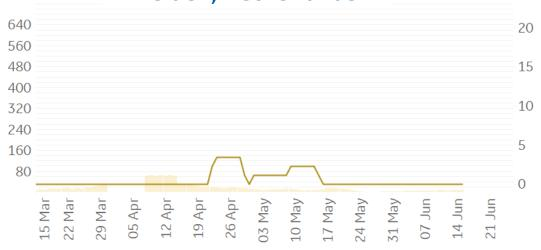
/ 1M (Lines)

Updated 26 June 2020, 3:30 GMT 14





Leiden, Netherlands





Los Angeles, CA



Hanford, CA

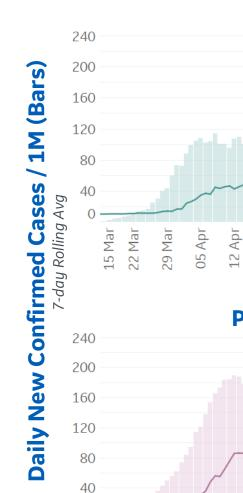


Feature: Trends in CC Ecosystem Cities



/ 1M (Lines)

Updated 26 June 2020, 3:30 GMT 15



0

15 Mar

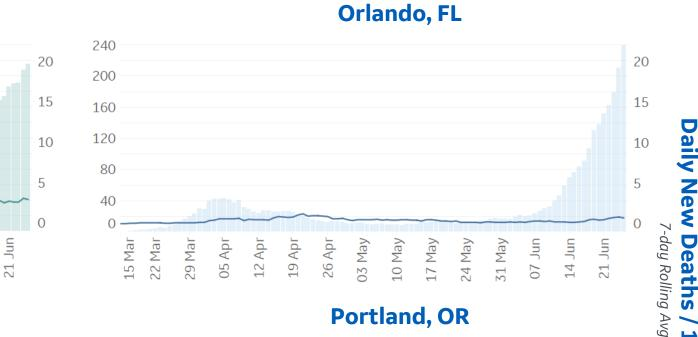
22 Mar

29 Mar

12 Apr

05 Apr

Miami, FL



Portland, OR





03 May

10 May

26 Apr

19 Apr

03 May

26 Apr

19 Apr

10 May

17 May

17 May

24 May

31 May

07 Jun

24 May

31 May

14 Jun

14 Jun

21 Jun

20

15

10

5

 \cap

07 Jun



Daily New Confirmed Cases / 1M (Bars)

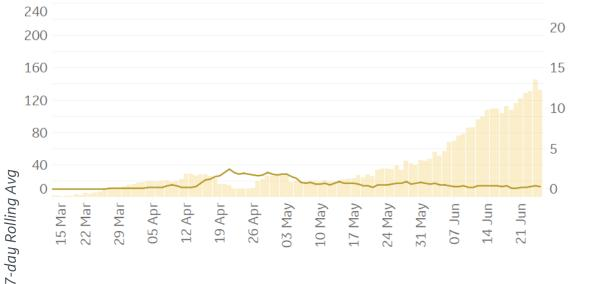
Feature: Trends in CC Ecosystem Cities



/ 1M (Lines)

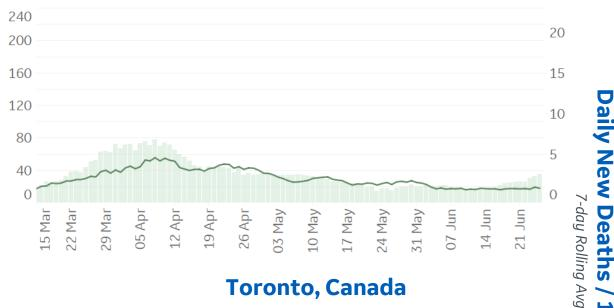
Updated 26 June 2020, 3:30 GMT 16



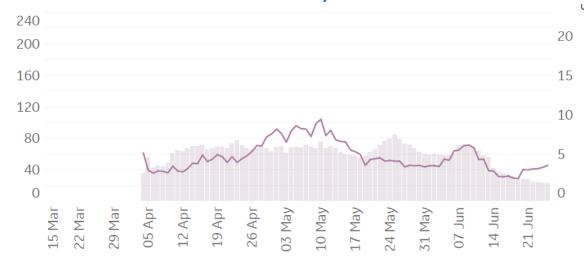


Tampa, FL





Toronto, Canada

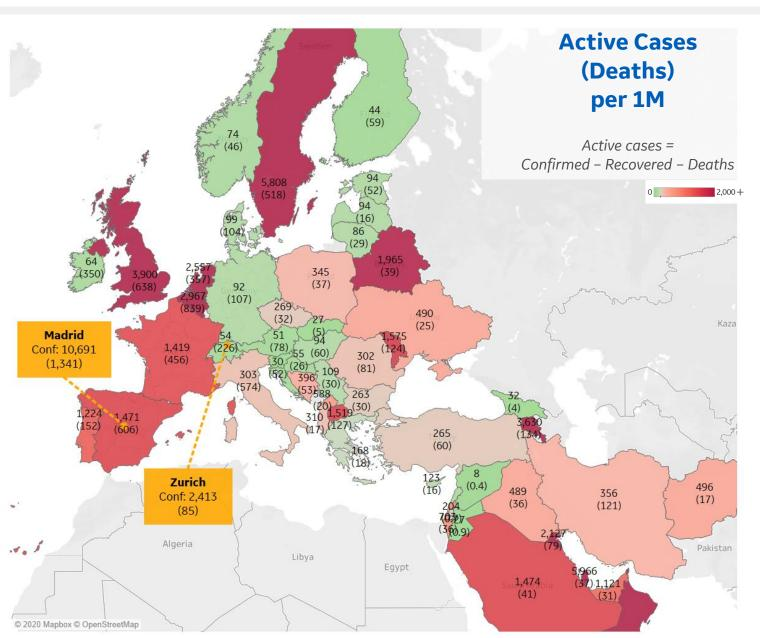


Seattle, WA



Per	1M in Region	
	Today	Change
Active Cases	938	+0.3%
Confirmed	25 new	+1%
Deaths	1 new	+0.3%
Recovered	21 new	+1%

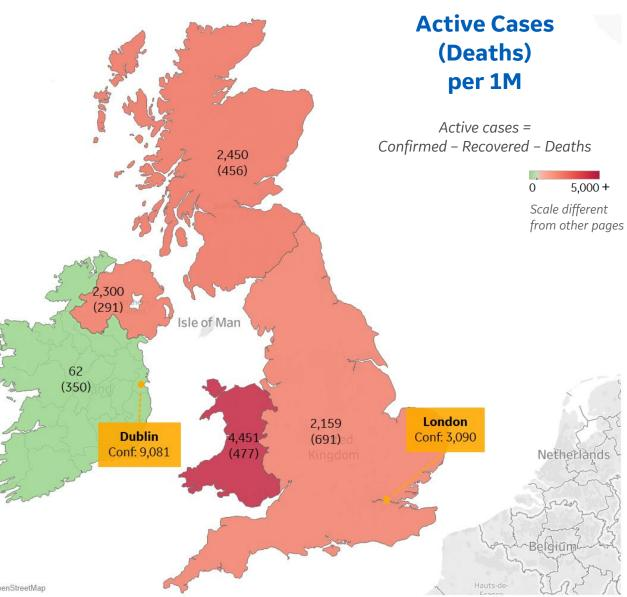
Qatar	5,966
Sweden	5,808
UK	3,900
Armenia	3,630
Bahrain	3,238
Oman	3,180
Belgium	2,967
Netherlands	2,557
Kuwait	2,127
Belarus	1,965





Per 1	M in Region	
	Today	Change
Active Cases	3,640	+0.4%
Confirmed	15 new	+0.3%
Deaths	2 new	+0.3%
Recovered	1 new	+0.3%

Wales	4,451
Scotland	2,450
Northern Ireland	2,300
England	2,159
Ireland	62





GE Healthcare ee) **COMMAND CENTERS**

	Per 1M in Region	
	Today	Change
Active Cases	198	+6%
Confirmed	47 new	+3%
Deaths	б new	+3%
Recovered	30 new	+3%

8

Most Active Cases per 1M

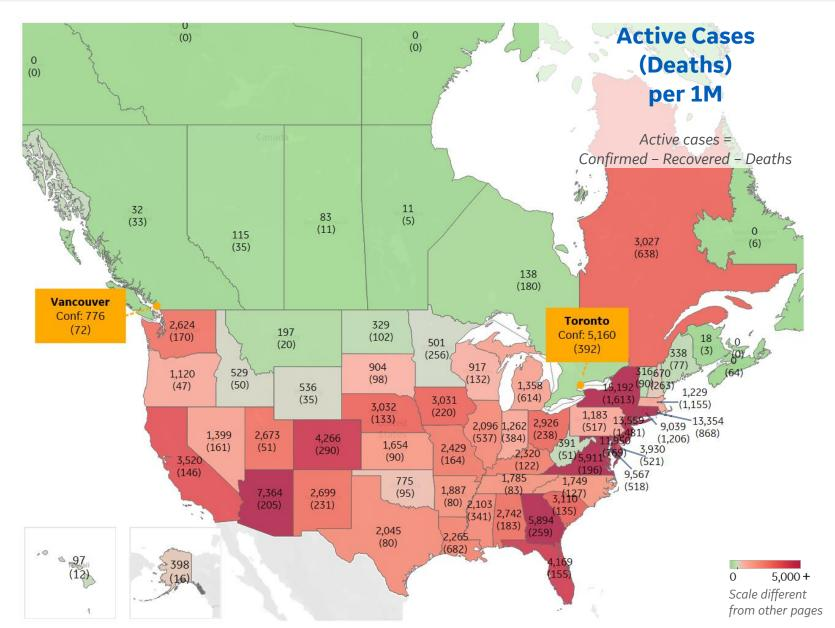
Tabasco	489
Distrito Federal	426
Yucatan	380
Tamaulipas	333
Quintana Roo	313
Puebla	279
Aguascalientes	266
Guanajuato	264
Nayarit	262
Baja California Sur	260





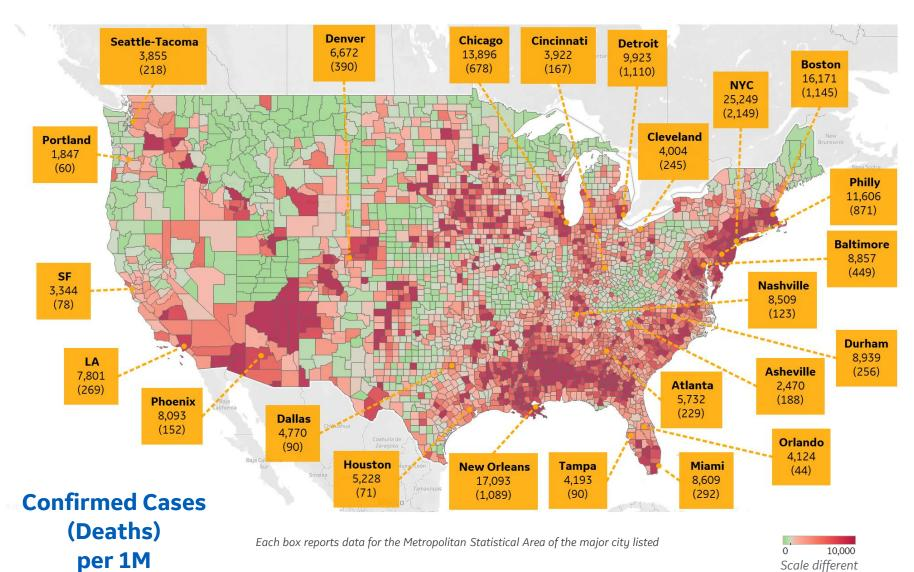
Per 1N	1 in Region	
	Today	Change
Active Cases	4,511	+2%
Confirmed	109 new	+2%
Deaths	7 new	+2%
Recovered	21 new	+1%

New York	15,192
New Jersey	13,559
Rhode Island	13,354
DC	11,950
Maryland	9,567
Connecticut	9,039
Arizona	7,364
Virginia	5,911
Georgia	5,894
Colorado	4,266









Top 10 Northeast Counties

Total Confirmed Cases / 1M

Rockland County, NY	41,368
Westchester County, NY	35,588
Passaic County, NJ	33,296
Nassau County, NY	30,494
Union County, NJ	29,339
Hudson County, NJ	28,571
Suffolk County, NY	27,665
Orange County, NY	27,578
New York City*	25,364
Suffolk County, MA	24,215

Top 10 Other US Counties Total Confirmed Cases / 1M

Yakima County, WA	23,472
Jefferson Parish, LA	19,865
Prince George's County, MD	19,446
Drleans Parish, LA	19,161
Cook County, IL	16,769
Prince William County, VA	14,352
District of Columbia, DC	14,057
Kane County, IL	13,661
ake County, IL	13,255
Montgomery County, MD	13,226

Note: Includes counties ≥ 250K population

from other pages

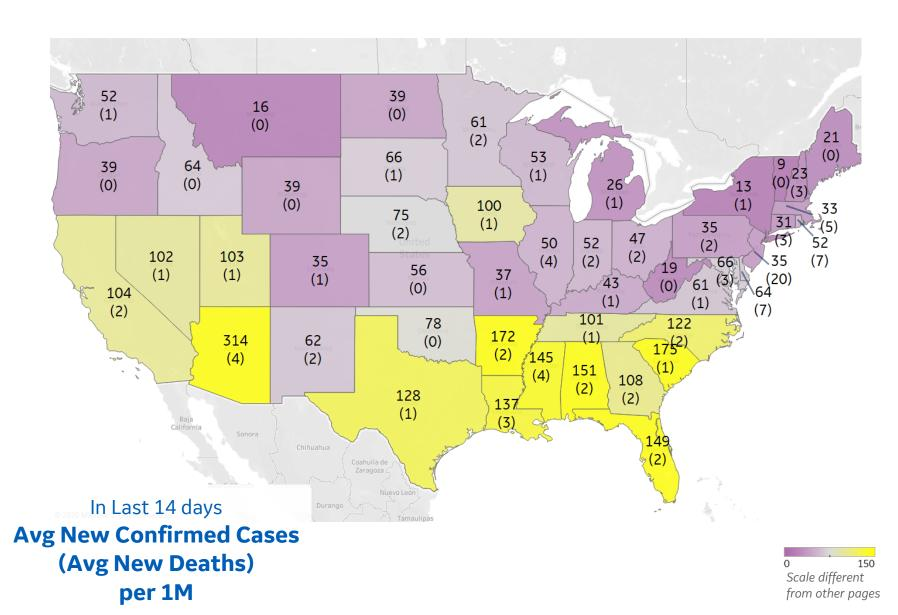
* New York City counties aggregated into one reporting area



GE Healthcare

.

Updated 26 June 2020, 3:30 GMT 22



Top 10 by New Confirmed

Avg New Confirmed Cases / 1M

Arizona	314
South Carolina	175
Arkansas	172
Alabama	151
Florida	149
Mississippi	145
Louisiana	137
Texas	128
North Carolina	122
Georgia	108

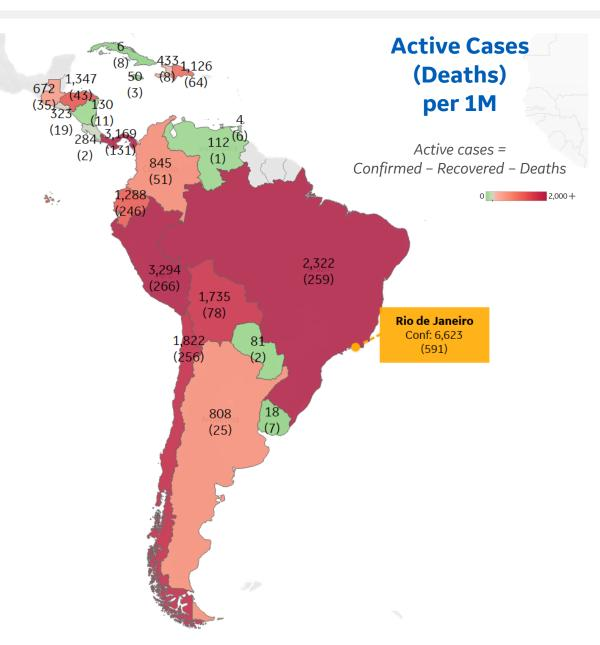
Top 10 by New Deaths Avg New Deaths / 1M

New Jersey	20
Delaware	7
Rhode Island	7
Massachusetts	5
Arizona	4
District of Columbia	4
Illinois	4
Mississippi	4
Connecticut	3
Louisiana	3



Per		
	Today	Change
Active Cases	1,584	+4%
Confirmed	116 new	+3%
Deaths	3 new	+2%
Recovered	53 new	+2%

Peru	3,294
Panama	3,169
Brazil	2,322
Chile	1,822
Bolivia	1,735
Honduras	1,347
Ecuador	1,288
Dom. Rep.	1,126
Colombia	845
Argentina	808





Active Cases

Confirmed

Recovered

Deaths

Per 1M in Region

24 Updated 26 June 2020, 3:30 GMT

Colombia	Suriname 19,598 (447) 32,416 (466)	o 5,000+ Scale different from other pages
16,23 (659		10,590 (264) 5,218 (167) 11,183 (245) 10,160 5,769 (210)
13,951 (380) 10,2 (26) Bolivia	53) 3,489 (133) 2,785 12,891 (55) (169)	(470) 9,608 3,650 9,171 (287) (108) (241)
© 2020 Mapbox © OpenStreetMap	2,347 (22) 5,414 (300) 1,559 (47) (47) 2,027 (44) Urugua	6,134 (547) Active Cases (Deaths) per 1M Active cases = Confirmed – Recovered – Deaths

Most Active Cases per 1M ----

Today

2,322

186 new

5 new

90 new

.

Change

+4%

+3%

+2%

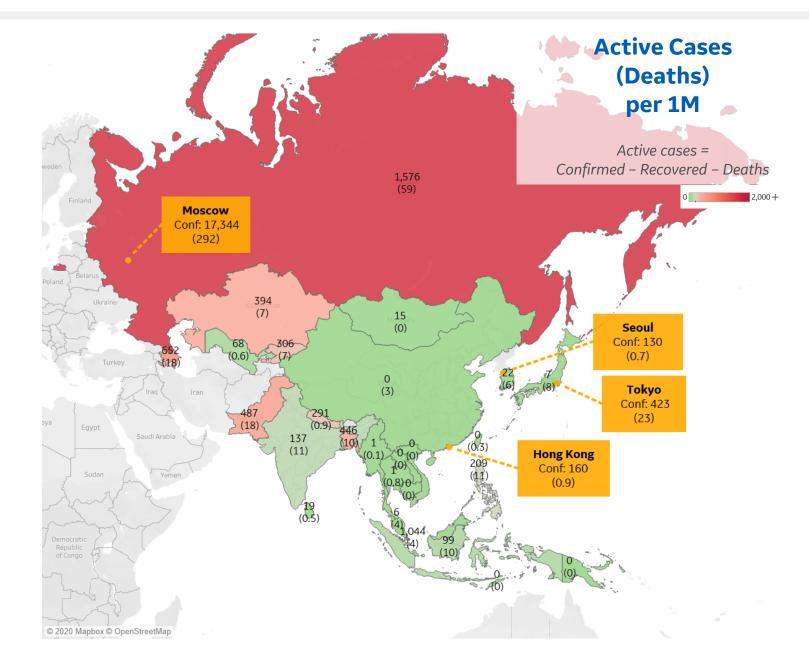
+3%

Amazonas	16,230
Distrito Federal	12,891
Ceará	11,183
Pará	10,931
Maranhão	10,590
Rondônia	10,225
Paraíba	10,160
Espírito Santo	10,015
Alagoas	9,608
Sergipe	9,171



	Per 1M in Region	
	Today	Change
Active Cases	158	+1%
Confirmed	8 new	+2%
Deaths	0.2 new	+2%
Recovered	<mark>6</mark> new	+3%

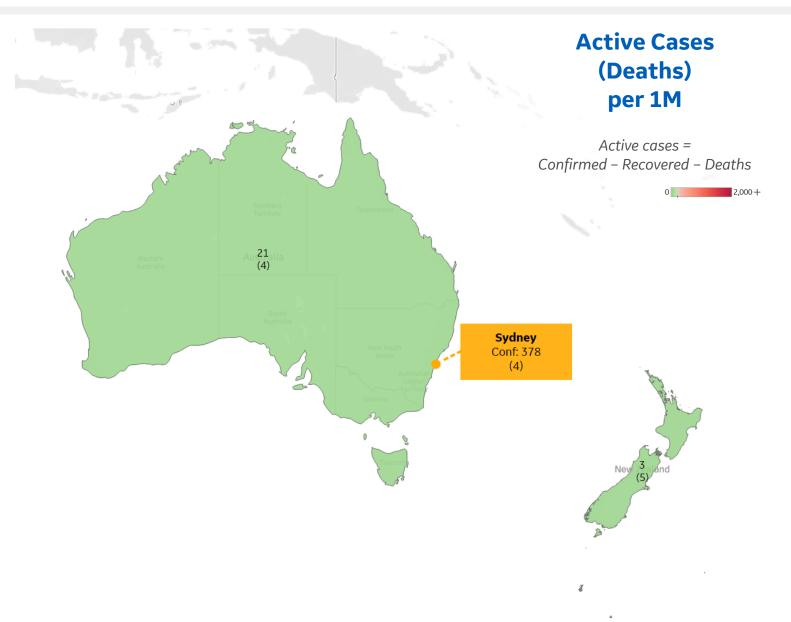
Russia	1,576
Singapore	1,044
Azerbaijan	652
Pakistan	487
Bangladesh	446
Kazakhstan	394
Kyrgyzstan	306
Nepal	291
Philippines	209
India	137





•••••• P		
	Today	Change
Active Cases	18	+2%
Confirmed	1 new	+0.4%
Deaths	0 new	+0%
Recovered	1 new	+0.4%

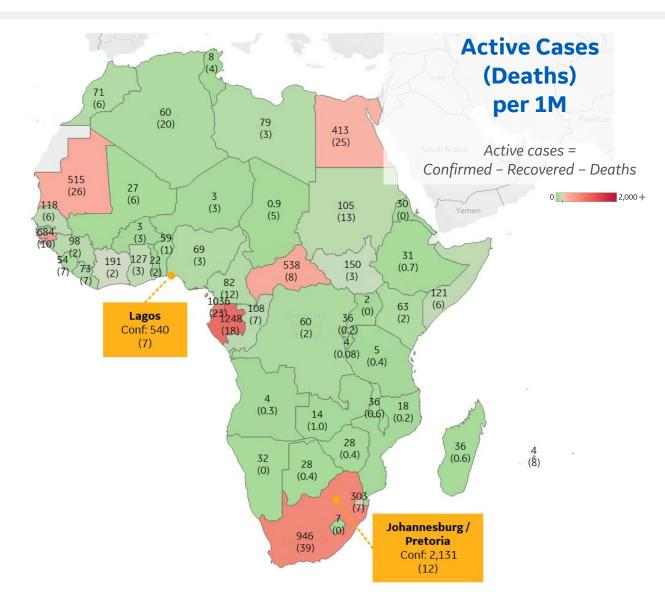
Australia	21
New Zealand	3





Per 1M	1 in Region	
	Today	Change
Active Cases	129	+4%
Confirmed	9 new	+4%
Deaths	0.2 new	+2%
Recovered	4 new	+3%

Gabon	1,248
Eq. Guinea	1,036
South Africa	946
Guinea-Bissau	684
Central African R	538
Mauritania	515
Egypt	413
Eswatini	303
Cote d'Ivoire	191
South Sudan	150





** Per 1M = Per 1 Million Population unless otherwise noted

Johns Hopkins Coronavirus Resource Center: https://coronavirus.jhu.edu/map.html

Worldometer Coronavirus Reporting: https://www.worldometers.info/coronavirus/

Public Health England: https://www.gov.uk/government/publications/covid-19-track-coronavirus-cases

US Department of Homeland Security, Homeland Infrastructure Foundation-Level Data: https://hifld-geoplatform.opendata.arcgis.com/datasets/hospitals

City of New York, NYC Health: https://www1.nyc.gov/site/doh/covid/covid-19-data.page

Chicago Coronavirus Latest Data: https://www.chicago.gov/city/en/sites/covid-19/home/latest-data.html

National Health Commission of the PRC: http://www.nhc.gov.cn/xcs/yqtb/202003/bf66696029ba420098164607240074f8.shtml

Korean Centers for Disease Control and Prevention: http://www.cdc.go.kr/cdc_eng/

CDC, Severe Outcomes Among Patients with Coronavirus Disease 2019 (COVID-19): https://www.cdc.gov/mmwr/volumes/69/wr/mm6912e2.htm

Italian Department of Civil Protection, COVID Monitoring: http://opendatadpc.maps.arcgis.com/apps/opsdashboard/index.html#/b0c68bce2cce478eaac82fe38d4138b1

The COVID Tracking Project: https://covidtracking.com/data/

UK Office for National Statistics https://www.ons.gov.uk/peoplepopulationandcommunity/birthsdeathsandmarriages/deaths/bulletins/deathsregisteredweeklyineng landandwalesprovisional/weekending24april2020

WHO Europe, Surveillance Report: http://www.euro.who.int/en/health-topics/health-emergencies/coronavirus-covid-19/weekly-surveillance-report

WHO Europe, Principles for Transition: http://www.euro.who.int/en/media-centre/sections/statements/2020/statement-transition-to-a-new-normal-during-the-covid-19-pandemic-must-be-guided-by-public-health-principles COVID-19 Information for Switzerland: https://www.corona-data.ch/

CIA World Factbook: https://www.cia.gov/library/publications/resources/the-world-factbook/

Italian Ministry of Health: <u>http://www.salute.gov.it/portale/nuovocoronavirus/dettaglioContenutiNuovoCoronavirus.jsp?lingua=italiano&id=5351&area=nu</u> <u>ovoCoronavirus&menu=vuoto</u>

New South Wales Government: https://www.health.nsw.gov.au/Infectious/diseases/Pages/covid-19-latest.aspx

Provincial Health Services Authority of Canada. BC Center for Disease Control: http://www.bccdc.ca/about/news-stories/stories/2020/information-on-novel-coronavirus

Coronavirus Cases in Japan by Prefecture, Nippon Communications Foundation: https://www.nippon.com/en/japan-data/h00657/coronavirus-cases-in-japan-by-prefecture.html

Secretary of Health, Mexico: https://www.gob.mx/salud/en

OECD Economic Outlooks, Statistics: https://www.oecd-ilibrary.org/economics/data/oecd-economic-outlook-statistics-and-projections_eo-data-en

Public Health Authority of Sweden: https://www.folkhalsomyndigheten.se/smittskydd-beredskap/utbrott/aktuella-utbrott/covid-19/bekraftade-fall-i-sverige

National Public Health Agency of France: https://www.santepubliquefrance.fr/regions/ile-de-france/documents/bulletin-regional/2020/covid-19-point-epidemiologiqueen-ile-de-france-du-23-avril-2020

National Public Health Agency of France: https://www.santepubliquefrance.fr/regions/ile-de-france/documents/bulletin-regional/2020/covid-19-point-epidemiologiqueen-ile-de-france-du-23-avril-2020

Feature Sources:

Florida: https://floridahealthcovid19.gov/

Germany: https://www.rki.de/DE/Content/InfAZ/N/Neuartiges_Coronavirus/Situationsberichte/Gesamt.html