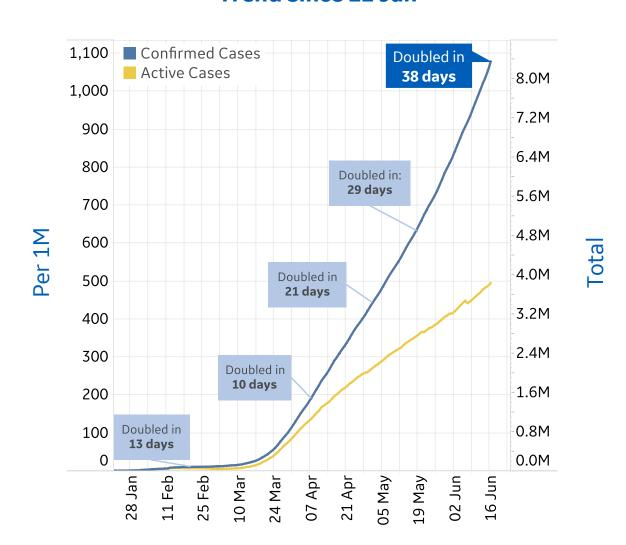


Updated 18 June 2020, 3:30 GMT

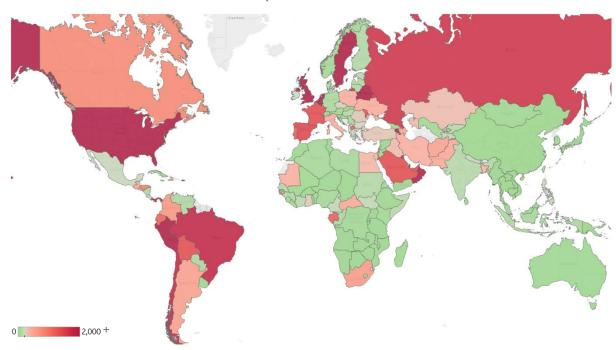
(° ° °) H

Trend since 22 Jan



Today per 1M

Active cases = Confirmed - Recovered - Deaths



Per 1M:	Today	Change
Active Today	494	+1%
Active	7 new	+1%
Confirmed	23 new	+2%
Deaths	1 new	+1%
Recovered	15 new	+3%



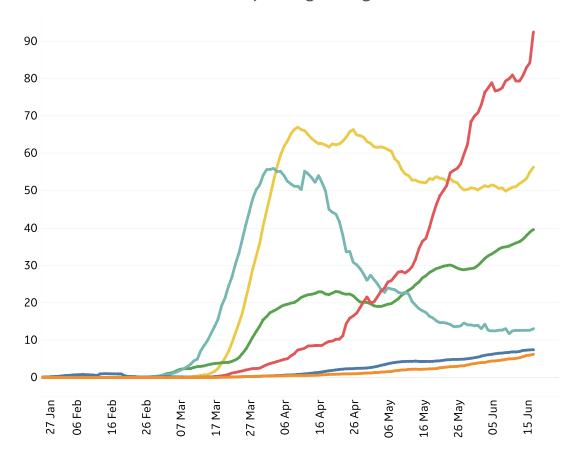
Updated 18 June 2020, 3:30 GMT

New Confirmed Cases & New Deaths

North America Central/South America Africa Key **Europe** Middle East Asia

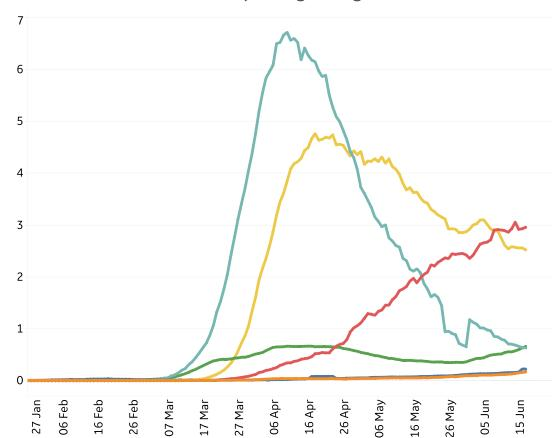
New Confirmed Cases / 1M

7-day rolling average



New Deaths / 1M

7-day rolling average



Top 50 Countries: Per 1M

Updated 18 June 2020, 3:30 GMT

7.7	0 c	N 47	г
2.2	() (-	ııvı	

1 - 25		Today Total since			l since 2	22 Jan	
	Active Today	Confirmed	Deaths	Recovered	Total Confirmed	Total Deaths	Total Recovered
Qatar	7,261	381	1	594	28,869	28	21,580
Sweden	4,903	123	10	0	5,403	499	0
US	4,391	77	2	26	6,536	356	1,789
UK	3,788	16	3	0	4,430	622	19
Armenia	3,684	184	3	82	6,086	102	2,300
Bahrain	3,366	240	1	187	11,731	29	8,336
Peru	3,185	114	6	104	7,306	220	3,901
Belgium	2,924	8	1	6	5,198	835	1,440
Oman	2,774	159	0	139	5,107	23	2,310
Netherlands	2,517	7	0	0	2,884	356	11
Belarus	2,431	70	1	154	5,930	34	3,464
Kuwait	1,951	135	1	161	8,789	72	6,766
Panama	1,936	147	3	0	5,237	109	3,192
Chile	1,835	1,893	12	1,344	11,541	189	9,517
Brazil	1,825	151	6	146	4,495	219	2,451
Russia	1,653	54	1	69	3,786	51	2,082
Singapore	1,581	42	0	132	7,045	4	5,459
Spain	1,437	8	0	0	5,233	580	3,216
France	1,401	7	0	5	2,984	453	1,130
Saudi Arabia	1,393	141	1	61	4,057	31	2,633
Bolivia	1,371	69	2	22	1,772	58	343
UAE	1,368	39	0	68	4,384	30	2,986
Moldova	1,295	118	2	43	3,156	107	1,754
Portugal	1,233	33	0	37	3,695	149	2,313
Gabon	1,210	52	0	33	1,900	13	676

26 - 50		Today			Tota	l since 2	22 Jan
	Active Today	Confirmed	Deaths	Recovered	Total Confirmed	Total Deaths	Total Recovered
North Macedo	1,185	88	4	22	2,151	101	865
Ecuador	1,168	31	2	12	2,748	227	1,354
Honduras	893	65	1	4	1,040	34	113
Dom. Rep.	853	39	2	7	2,222	58	1,310
EU	803	10	1	6	2,741	292	1,645
Eq. Guinea	796	0	0	0	1,186	23	367
Canada	792	11	1	37	2,689	220	1,677
Guinea-Bissau	673	0	0	0	758	8	78
Colombia	645	37	2	8	1,083	37	401
South Africa	580	69	1	38	1,356	28	747
Argentina	534	31	1	8	787	20	233
Afghanistan	519	14	0	17	690	13	158
Guatemala	481	30	1	6	628	24	123
Azerbaijan	472	32	1	12	1,084	13	599
Israel	465	33	0	1	2,286	35	1,786
Central Africa	444	32	1	1	531	4	83
Pakistan	443	24	1	3	725	14	268
Haiti	402	12	0	0	411	7	2
Ukraine	401	18	1	10	777	22	354
Italy	396	5	1	15	3,934	570	2,968
Poland	383	13	0	7	811	34	394
Iran	370	31	1	25	2,322	109	1,843
Mauritania	366	36	0	12	478	20	92
Bangladesh	358	24	0	12	598	8	232
Total World	494	23	1	15	1,078	58	526

Top 50 Countries: Raw Volume

Upd

1 - 25		Today			Tota	l since 2	22 Jan
	Active Cases	Confirmed	Deaths	Recovered	Total Confirmed	Total Deaths	Total Recovered
US	1,453,382	25,559	754	8,688	2,163,290	117,717	592,191
Brazil	387,821	32,188	1,269	31,041	955,377	46,510	521,046
EU	357,440	4,433	267	3,000	1,220,324	130,230	732,654
UK	257,175	1,117	184	11	300,717	42,238	1,304
Russia	241,281	7,824	194	10,020	552,549	7,468	303,800
Peru	105,029	3,752	201	3,417	240,908	7,257	128,622
Pakistan	97,810	5,358	118	778	160,118	3,093	59,215
France	91,436	458	28	332	194,805	29,578	73,791
Spain	67,171	355	0	0	244,683	27,136	150,376
Bangladesh	58,995	4,008	43	1,925	98,489	1,305	38,189
Sweden	49,521	1,239	102	0	54,562	5,041	0
Saudi Arabia	48,481	4,919	39	2,122	141,234	1,091	91,662
Netherlands	43,133	117	4	0	49,412	6,093	186
Belgium	33,885	89	12	59	60,244	9,675	16,684
South Africa	34,407	4,078	49	2,268	80,412	1,674	44,331
Colombia	32,796	1,872	79	414	55,083	1,887	20,400
Iran	31,054	2,612	120	2,137	195,051	9,185	154,812
Canada	29,899	404	41	1,381	101,491	8,312	63,280
Chile	35,082	36,179	232	25,699	220,628	3,615	181,931
Italy	23,925	328	43	929	237,828	34,448	179,455
Argentina	24,127	1,393	35	338	35,552	913	10,512
Belarus	22,973	663	6	1,462	56,032	324	32,735
Qatar	20,920	1,097	2	1,711	83,174	82	62,172
Ecuador	20,602	547	37	197	48,490	4,007	23,881
Afghanistan	20,212	564	13	650	26,874	504	6,158

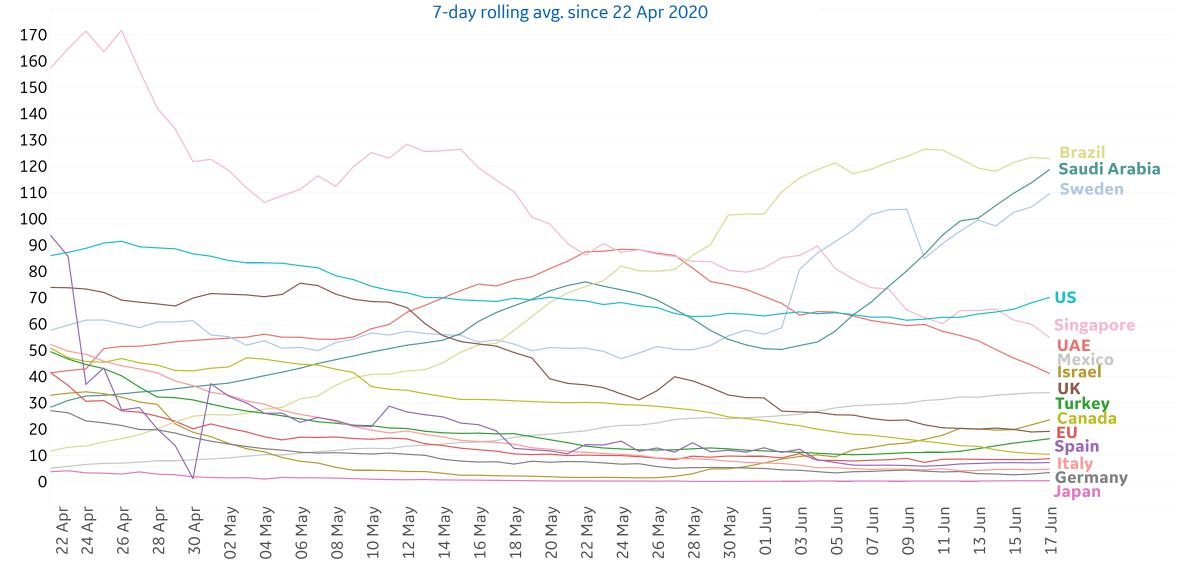
26 - 50		Today Total since 2			22 Jan		
	Active Cases	Confirmed	Deaths	Recovered	Total Confirmed	Total Deaths	Total Recovered
Ukraine	17,548	777	31	431	33,986	953	15,485
Bolivia	16,004	802	20	250	20,685	679	4,002
Poland	14,494	506	14	267	30,701	1,286	14,921
Oman	14,166	810	2	708	26,079	116	11,797
UAE	13,532	382	2	676	43,364	295	29,537
Portugal	12,569	336	1	368	37,672	1,523	23,580
Armenia	10,917	544	9	243	18,033	302	6,814
Dom. Rep.	9,256	419	18	83	24,105	633	14,216
Singapore	9,252	247	0	775	41,216	26	31,938
Honduras	8,847	643	6	41	10,299	336	1,116
Guatemala	8,619	545	14	104	11,251	432	2,200
Panama	8,353	635	13	0	22,597	470	13,774
Kuwait	8,331	575	3	690	37,533	306	28,896
Bahrain	5,727	408	2	319	19,961	49	14,185
Moldova	5,222	478	10	176	12,732	433	7,077
Azerbaijan	4,783	329	7	127	10,991	133	6,075
Haiti	4,582	141	2	0	4,688	82	24
Israel	4,021	288	1	10	19,783	303	15,459
Gabon	2,694	115	1	73	4,229	30	1,505
North Macedo	2,469	183	9	46	4,482	210	1,803
Central Africa	2,144	154	4	6	2,564	18	402
Mauritania	1,701	166	2	54	2,223	95	427
Guinea-Bissau	1,324	0	0	0	1,492	15	153
Eq. Guinea	1,117	0	0	0	1,664	32	515
Total World	3,827,036	176,010	5,274	118,786	8,349,950	448,959	4,073,955



New Confirmed Cases in Select Countries

Updated 18 June 2020, 3:30 GMT

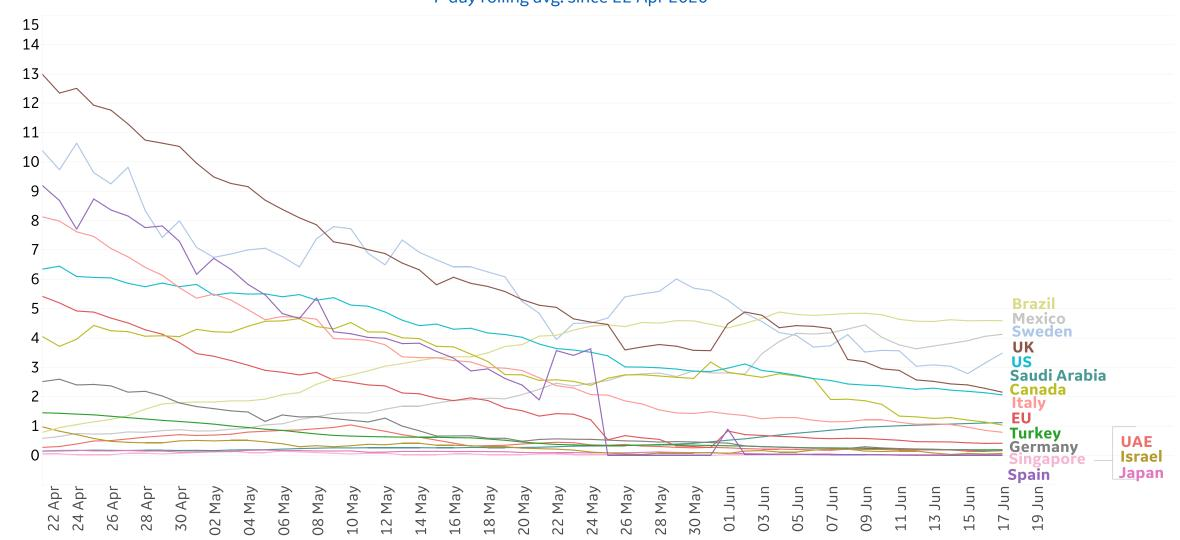




New Deaths in Select Countries

Daily New Deaths / 1M

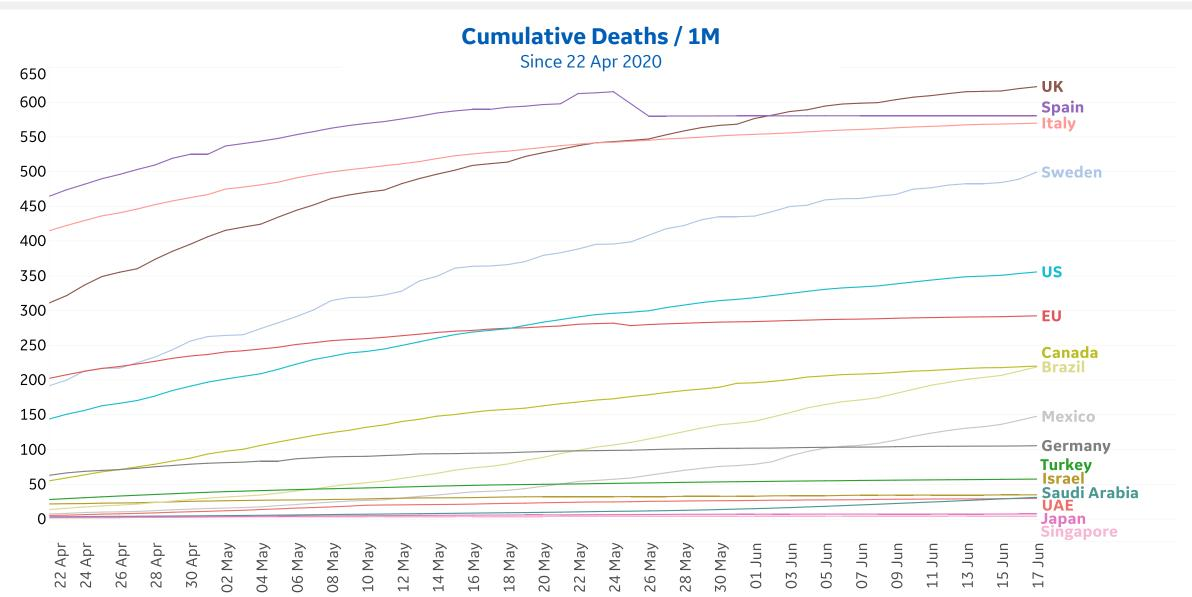
7-day rolling avg. since 22 Apr 2020





Cumulative Deaths in Select Countries

Updated 18 June 2020, 3:30 GMT

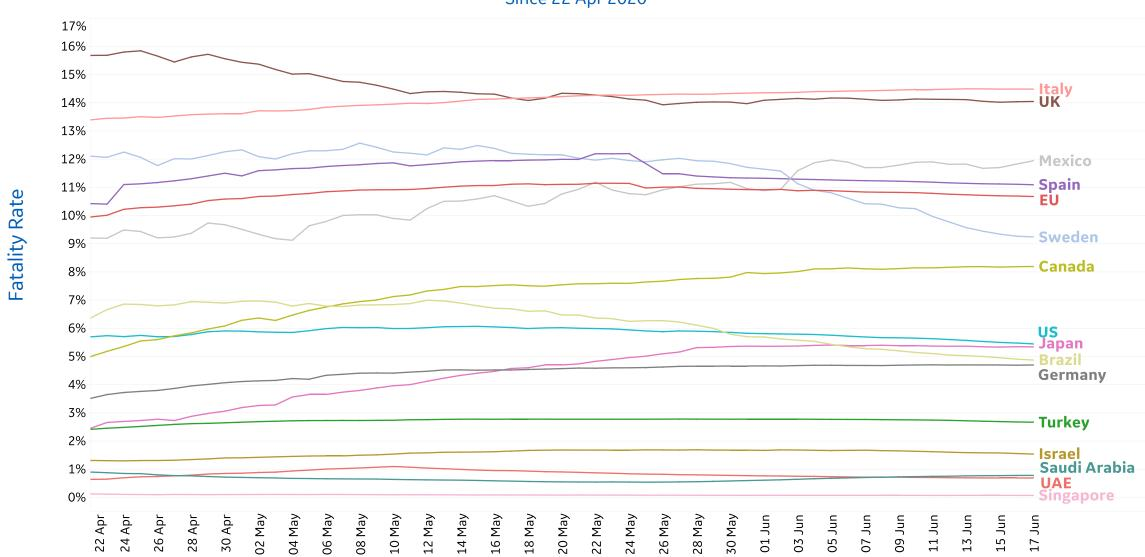






Deaths / Confirmed Cases

Since 22 Apr 2020







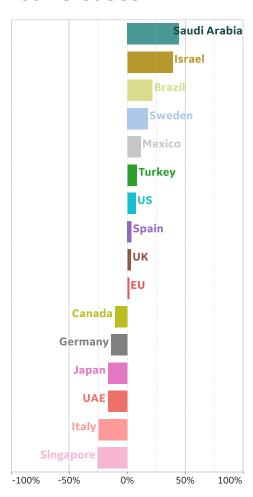
% Change in Case Volume in Select Countries

GE Healthcare

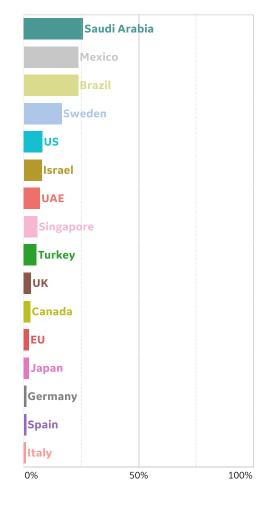
Updated 18 June 2020, 3:30 GMT

Over Previous 7 days

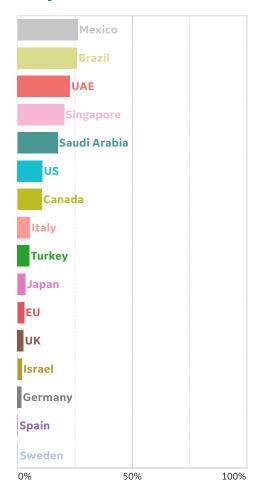
Active Cases



Confirmed Cases



Reported Recoveries



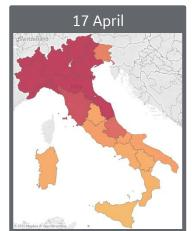
Reported Deaths





Active Cases per 1M Population Over Time (by Region)

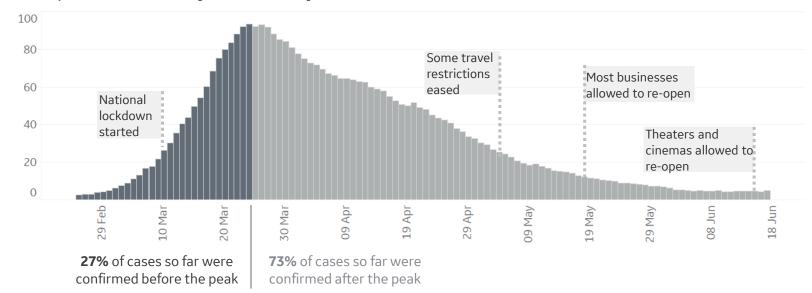






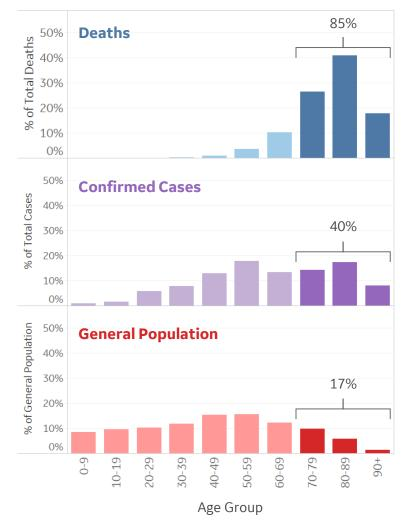


Daily New Cases per 1M Population (7-day moving average)



Age Profiles

Italians > 70 years old represent about 17% of the population, but account for 40% of confirmed cases and 85% of COVID-related deaths.



COMMAND CENTERS



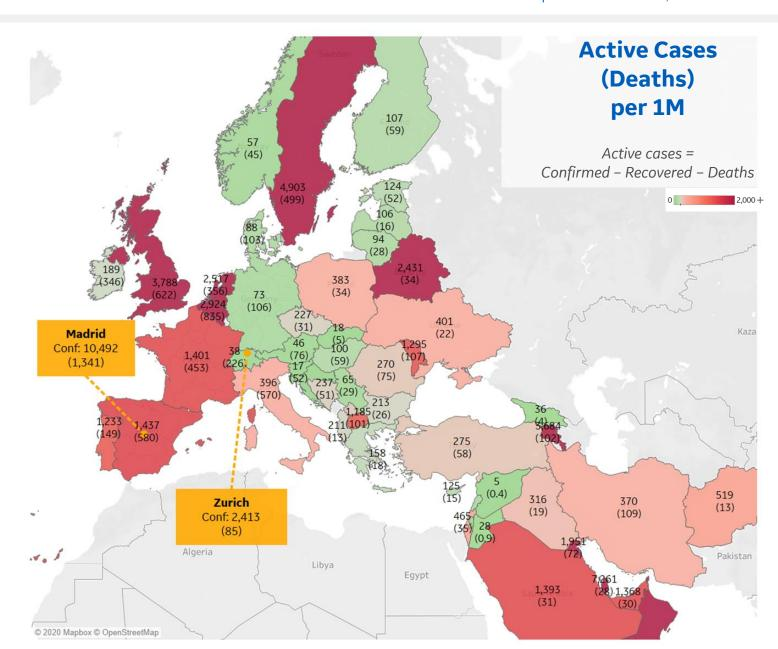
Europe & Middle East

Per 1M in Region

	Today	Change
Active Cases	912	+1%
Confirmed	24 new	+1%
Deaths	1 new	+0.4%
Recovered	17 new	+1%

7,261
4,903
3,788
3,684
3,366
2,924
2,774
2,517
2,431
1,951

^{*} Excludes regions with population < 1M



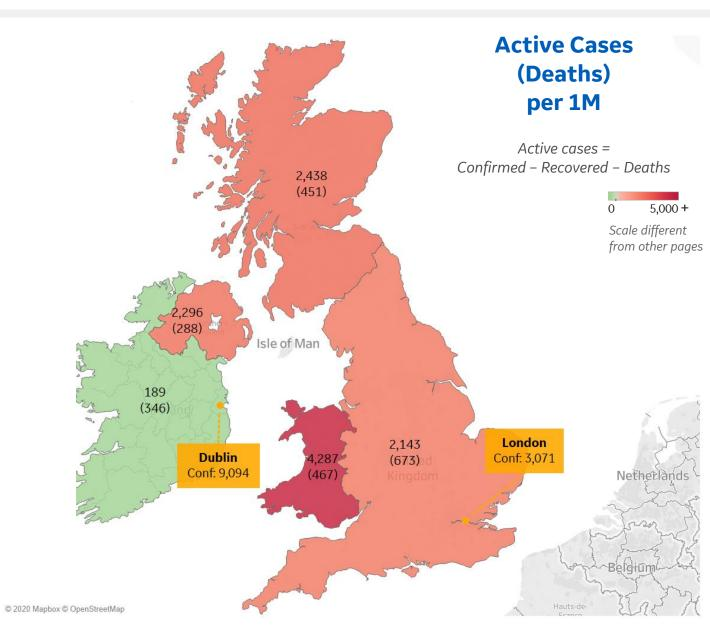
COMMAND CENTERS



Per 1M in Region

	Today	Change
Active Cases	3,544	+0.4%
Confirmed	15 new	+0.3%
Deaths	3 new	+0.4%
Recovered	1 new	+0.3%

Wales	4,287
Scotland	2,438
Northern Ireland	2,296
England	2,143
Ireland	189



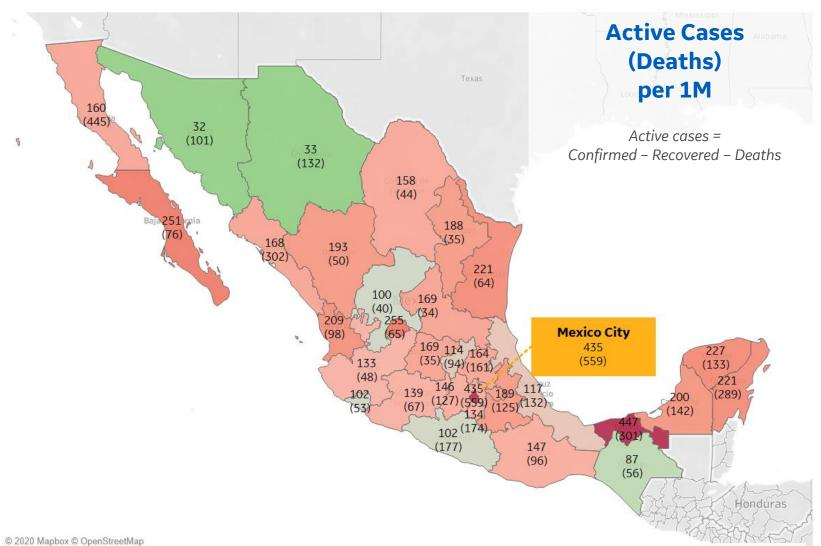
COMMAND CENTERS



Per 1M in Region

	Today	Change
Active Cases	172	+5%
Confirmed	38 new	+3%
Deaths	6 new	+4%
Recovered	24 new	+3%

Tabasco	447
Distrito Federal	435
Aguascalientes	255
Baja California Sur	251
Yucatan	227
Quintana Roo	221
Tamaulipas	221
Nayarit	209
Campeche	200
Durango	193

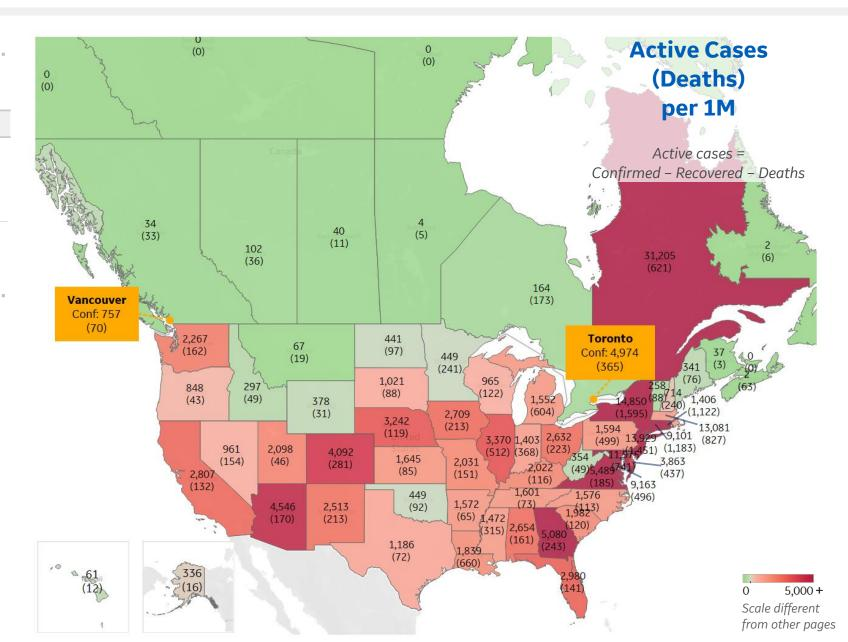




Per 1M in Region

	Today	Change
Active Cases	4,023	+1%
Confirmed	70 new	+1%
Deaths	2 new	+1%
Recovered	28 new	+2%

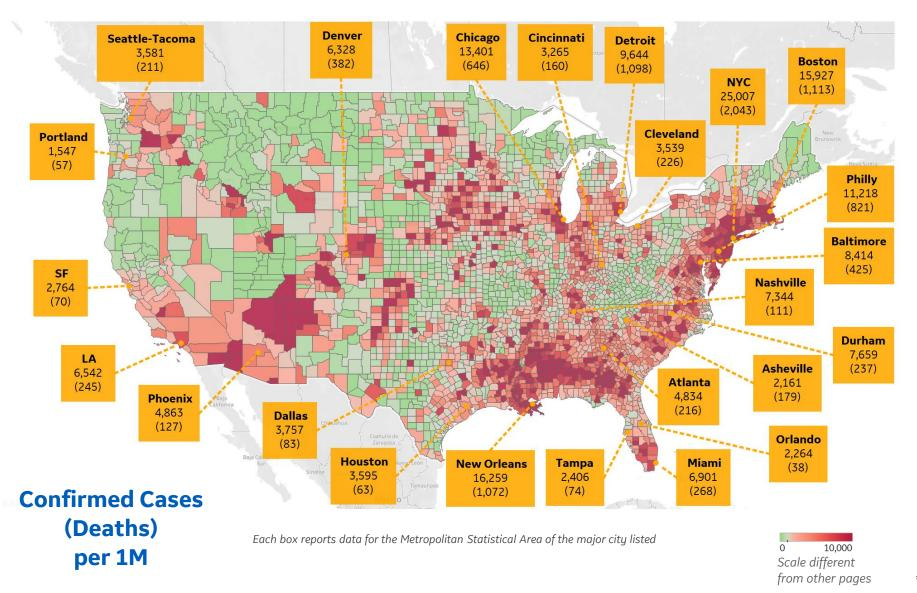
New York	14,850
New Jersey	13,929
Rhode Island	13,081
DC	11,575
Maryland	9,163
Connecticut	9,101
Virginia	5,489
Georgia	5,080
Arizona	4,546
Colorado	4,092





COMMAND CENTERS

Updated 18 June 2020, 3:30 GMT



Top 10 Northeast Counties

Total Confirmed Cases / 1M

Rockland County, NY	41,057
Westchester County, NY	35,253
Passaic County, NJ	32,941
Nassau County, NY	30,247
Union County, NJ	29,201
Hudson County, NJ	28,349
Suffolk County, NY	27,419
Orange County, NY	27,382
New York City*	24,989
Suffolk County, MA	23,813

Top 10 Other US Counties

Total Confirmed Cases / 1M

Yakima County, WA	19,601
Orleans Parish, LA	18,728
Jefferson Parish, LA	18,710
Prince George's County, MD	18,523
Cook County, IL	16,232
Prince William County, VA	13,529
District of Columbia, DC	13,512
Kane County, IL	13,032
Lake County, IL	12,784
Montgomery County, MD	12,501

Note: Includes counties ≥ 250K population

^{*} New York City counties aggregated into one reporting area

40 (1) 46 (1) 69 (0) 22 (3)(0) 72 50 28 31 (1) (1) (0) (0)20 25 (2) (1) (0)94 47 87 (2) 36 (2) 56 58 (3) 75 67 (3) (5) (9)32 38 (1) (8) 54 (1) 27 (2) (0) (1) (1) 79 (1) (4) (2) 76 38 107 131 (1) 113(1) 182 66 (0) (1) 104 (3) (3)123 (2) (4)75 (3) (1) (2)In Last 14 days

Top 10 by New Confirmed

Avg New Confirmed Cases / 1M

Arizona	182
Arkansas	131
Alabama	123
Louisiana	115
South Carolina	113
North Carolina	107
Mississippi	104
Maryland	94
lowa	94
Nebraska	87

Top 10 by New Deaths

Avg New Deaths / 1M

Rhode Island	9
New Jersey	8
Massachusetts	6
Connecticut	5
District of Columbia	5
Illinois	5
Delaware	4
Maryland	4
Mississippi	4
Arizona	3

Avg New Confirmed Cases
(Avg New Deaths)
per 1M

0 150 Scale different from other pages



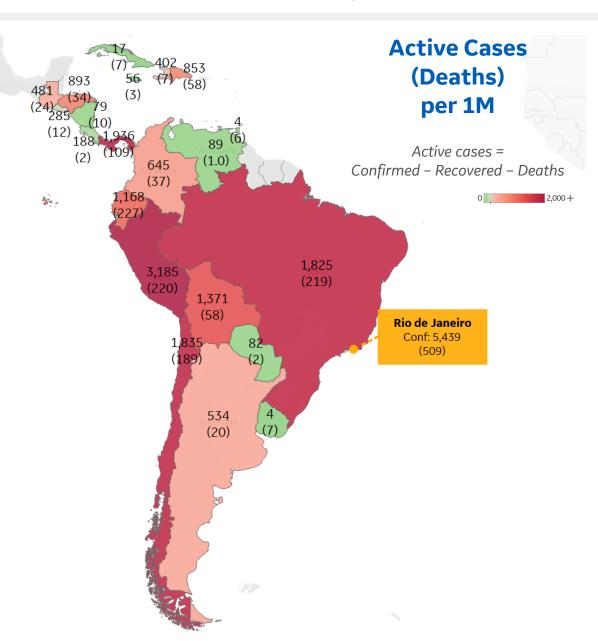
Central & South America

Per 1M in Region

	Today	Change
Active Cases	1,284	+2%
Confirmed	153 new	+5%
Deaths	4 new	+3%
Recovered	119 new	+7%

Peru	3,185
Panama	1,936
Chile	1,835
Brazil	1,825
Bolivia	1,371
Ecuador	1,168
Honduras	893
Dom. Rep.	853
Colombia	645
Argentina	534

^{*} Excludes regions with population < 1M



COMMAND CENTERS

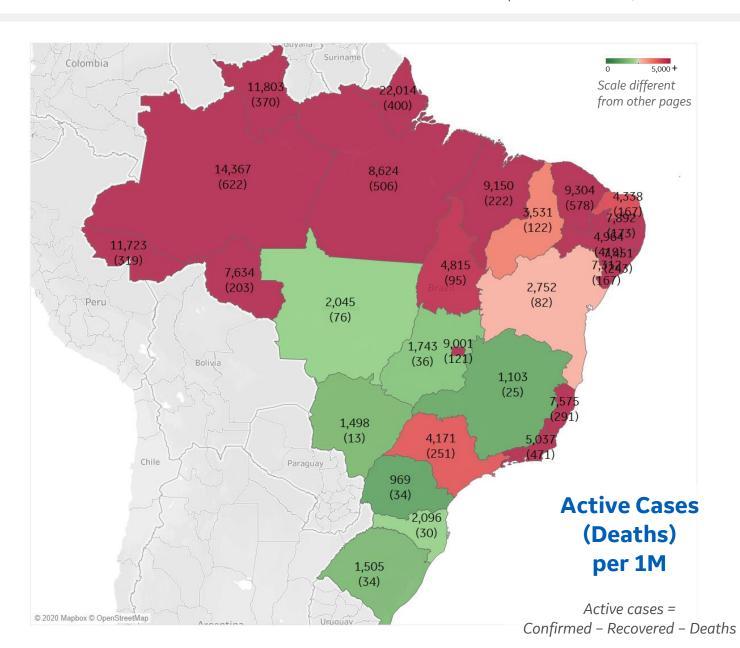


Per 1M in Region

	Today	Change
Active Cases	1,825	-0.03%
Confirmed	151 new	+3%
Deaths	6 new	+3%
Recovered	146 new	+6%

Amazonas	14,367
Ceará	9,304
Maranhão	9,150
Distrito Federal	9,001
Pará	8,624
Paraíba	7,892
Rondônia	7,634
Espírito Santo	7,575
Alagoas	7,451
Sergipe	7,312

^{*} Excludes regions with population < 1M



COMMAND CENTERS

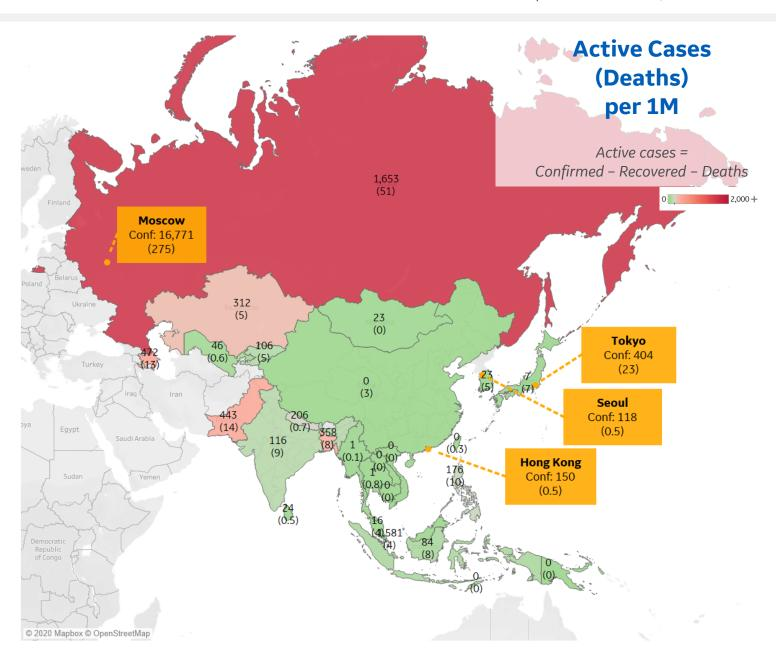


Per 1M in Region

	Today	Change
Active Cases	145	+2%
Confirmed	8 new	+2%
Deaths	0.2 new	+2%
Recovered	6 new	+3%

Russia	1,653
	,
Singapore	1,581
Azerbaijan	472
Pakistan	443
Bangladesh	358
Kazakhstan	312
Nepal	206
Philippines	176
India	116
Kyrgyzstan	106

^{*} Excludes regions with population < 1M



COMMAND CENTERS

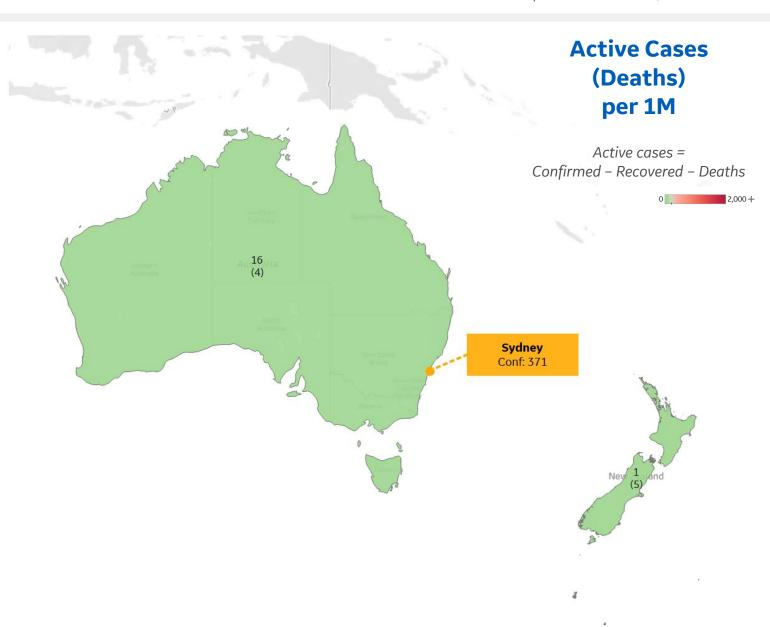


Per 1M in Region

	Today	Change
Active Cases	13	+1%
Confirmed	1 new	+0.2%
Deaths	0 new	+0%
Recovered	0 new	+0%

Australia	16
New Zealand	1

^{*} Excludes regions with population < 1M



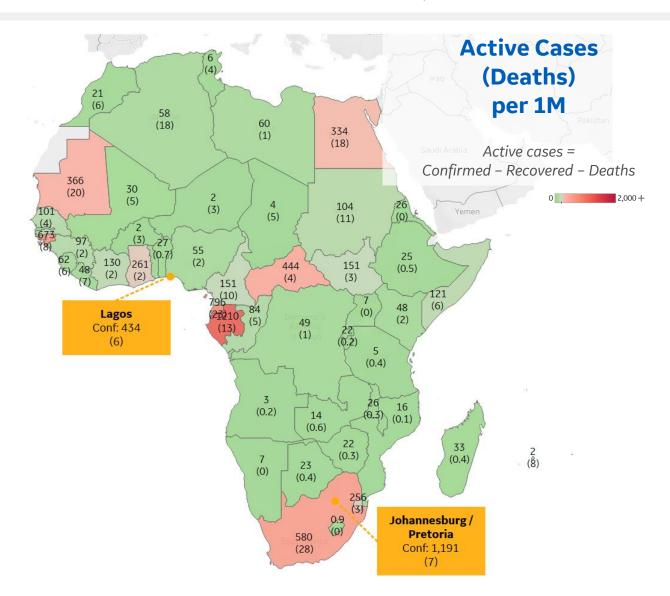


Per 1M in Region

	Today	Change
Active Cases	103	+3%
Confirmed	7 new	+3%
Deaths	0.2 new	+3%
Recovered	3 new	+3%

Gabon	1,210
Eq. Guinea	796
Guinea-Bissau	673
South Africa	580
Central African R	444
Mauritania	366
Egypt	334
Ghana	261
Eswatini	256
Cameroon	151

^{*} Excludes regions with population < 1M







** Per 1M = Per 1 Million Population unless otherwise noted

Johns Hopkins Coronavirus Resource Center:

https://coronavirus.jhu.edu/map.html

Worldometer Coronavirus Reporting:

https://www.worldometers.info/coronavirus/

Public Health England:

https://www.gov.uk/government/publications/covid-19-track-coronavirus-cases

US Department of Homeland Security, Homeland Infrastructure Foundation-Level Data:

https://hifld-geoplatform.opendata.arcgis.com/datasets/hospitals

City of New York, NYC Health:

https://www1.nyc.gov/site/doh/covid/covid-19-data.page

Chicago Coronavirus Latest Data:

https://www.chicago.gov/city/en/sites/covid-19/home/latest-data.html

National Health Commission of the PRC:

http://www.nhc.gov.cn/xcs/vatb/202003/bf66696029ba420098164607240074f8.shtml

Korean Centers for Disease Control and Prevention:

http://www.cdc.go.kr/cdc_eng/

CDC, Severe Outcomes Among Patients with Coronavirus Disease 2019 (COVID-19):

https://www.cdc.gov/mmwr/volumes/69/wr/mm6912e2.htm

COVID-19 Information for Switzerland:

https://www.corona-data.ch/

Italian Department of Civil Protection, COVID Monitoring:

http://opendatadpc.maps.arcgis.com/apps/opsdashboard/index.html#/b0c68bce2cce478eaac82fe38d4138b1

The COVID Tracking Project:

https://covidtracking.com/data/

UK Office for National Statistics

https://www.ons.gov.uk/peoplepopulationandcommunity/birthsdeathsandmarriages/deaths/bulletins/deathsregisteredweeklyineng

landandwalesprovisional/weekending24april2020

WHO Europe, Surveillance Report:

http://www.euro.who.int/en/health-topics/health-emergencies/coronavirus-covid-19/weekly-surveillance-report

WHO Europe, Principles for Transition:

http://www.euro.who.int/en/media-centre/sections/statements/2020/statement-transition-to-a-new-normal-during-the-covid-19-pandemic-must-be-guided-by-public-health-principles

CIA World Factbook:

https://www.cia.gov/library/publications/resources/the-world-factbook/

Italian Ministry of Health:

http://www.salute.gov.it/portale/nuovocoronavirus/dettaglioContenutiNuovoCoronavirus.jsp?lingua=italiano&id=5351&area=nuovo

New South Wales Government:

https://www.health.nsw.gov.au/Infectious/diseases/Pages/covid-19-latest.aspx

Provincial Health Services Authority of Canada. BC Center for Disease Control:

http://www.bccdc.ca/about/news-stories/stories/2020/information-on-novel-coronavirus

Coronavirus Cases in Japan by Prefecture, Nippon Communications Foundation:

https://www.nippon.com/en/japan-data/h00657/coronavirus-cases-in-japan-by-prefecture.html

Secretary of Health, Mexico:

https://www.gob.mx/salud/en

OECD Economic Outlooks, Statistics:

https://www.oecd-ilibrary.org/economics/data/oecd-economic-outlook-statistics-and-projections_eo-data-en

Public Health Authority of Sweden:

https://www.folkhalsomyndigheten.se/smittskydd-beredskap/utbrott/aktuella-utbrott/covid-19/bekraftade-fall-i-sverige

National Public Health Agency of France:

 $\underline{\text{https://www.santepubliquefrance.fr/regions/ile-de-france/documents/bulletin-regional/2020/covid-19-point-epidemiologique-de-france/documents/bulletin-regional/2020/covid-19-point-epidemiologique-de-france/documents/bulletin-regional/2020/covid-19-point-epidemiologique-de-france/documents/bulletin-regional/2020/covid-19-point-epidemiologique-de-france/documents/bulletin-regional/2020/covid-19-point-epidemiologique-de-france/documents/bulletin-regional/2020/covid-19-point-epidemiologique-de-france/documents/bulletin-regional/2020/covid-19-point-epidemiologique-de-france/documents/bulletin-regional/2020/covid-19-point-epidemiologique-de-france/documents/bulletin-regional/2020/covid-19-point-epidemiologique-de-france/documents/bulletin-regional/2020/covid-19-point-epidemiologique-de-france/documents/bulletin-regional/2020/covid-19-point-epidemiologique-de-france/documents/bulletin-regional/2020/covid-19-point-epidemiologique-de-france/documents/bulletin-regional/2020/covid-19-point-epidemiologique-de-france/documents/bulletin-regional/2020/covid-19-point-epidemiologique-de-france/documents/bulletin-regional/2020/covid-19-point-epidemiologique-de-france/documents/bulletin-regional/2020/covid-19-point-epidemiologique-de-france/documents/bulletin-regional/2020/covid-19-point-epidemiologique-de-france/documents/bulletin-regional/2020/covid-19-point-epidemiologique-de-france/documents/bulletin-regional/2020/covid-19-point-epidemiologique-de-france/documents/bulletin-regional/2020/covid-19-point-epidemiologique-de-france/documents/bulletin-regional/2020/covid-19-point-epidemiologique-de-france/documents/bulletin-regional/2020/covid-19-point-epidemiologique-de-france/documents/bulletin-regional/2020/covid-19-point-epidemiologique-de-france/documents/bulletin-regional/2020/covid-19-point-epidemiologique-de-france/documents/bulletin-regional/2020/covid-19-point-epidemiologique-de-france/documents/bulletin-regional/2020/covid-19-point-epidemiologique-de-france/documents/bulletin-regional/2020/covid-19-point-epidemiolog$

en-ile-de-france-du-23-avril-2020

National Public Health Agency of France:

 $\frac{\text{https://www.santepubliquefrance.fr/regions/ile-de-france/documents/bulletin-regional/2020/covid-19-point-epidemiologique-en-ile-de-france-du-23-avril-2020}{\text{https://www.santepubliquefrance.fr/regions/ile-de-france/documents/bulletin-regional/2020/covid-19-point-epidemiologique-en-ile-de-france-du-23-avril-2020}{\text{https://www.santepubliquefrance.fr/regions/ile-de-france/documents/bulletin-regional/2020/covid-19-point-epidemiologique-en-ile-de-france-du-23-avril-2020}{\text{https://www.santepubliquefrance.fr/regions/ile-de-france/documents/bulletin-regional/2020/covid-19-point-epidemiologique-en-ile-de-france-du-23-avril-2020}{\text{https://www.santepubliquefrance.fr/regions/ile-de-france-du-23-avril-2020}}{\text{https://www.santepubliquefrance.fr/regions/ile-de-france-du-23-avril-2020}}{\text{https://www.santepubliquefrance.fr/regions/ile-de-france-du-23-avril-2020}}{\text{https://www.santepubliquefrance.fr/regions/ile-de-france-du-23-avril-2020}}{\text{https://www.santepubliquefrance.fr/regions/ile-de-france-du-23-avril-2020}}{\text{https://www.santepubliquefrance.fr/regions/ile-de-france-du-23-avril-2020}}{\text{https://www.santepubliquefrance.fr/regions/ile-de-france-du-23-avril-2020}}{\text{https://www.santepubliquefrance.fr/regions/ile-de-france-du-23-avril-2020}}{\text{https://www.santepubliquefrance.fr/regions/ile-de-france-du-23-avril-2020}}{\text{https://www.santepubliquefrance.fr/regions/ile-de-france-du-23-avril-2020}}{\text{https://www.santepubliquefrance.fr/regions/ile-de-france-du-23-avril-2020}}{\text{https://www.santepubliquefrance.fr/regions/ile-de-france-du-23-avril-2020}}{\text{https://www.santepubliquefrance-du-23-avril-2020}}{\text{https://www.santepubliquefrance-du-23-avril-2020}}{\text{https://www.santepubliquefrance-du-23-avril-2020}}{\text{https://www.santepubliquefrance-du-23-avril-2020}}{\text{https://www.santepubliquefrance-du-23-avril-2020}}{\text{https://www.santepubliquefrance-du-23-avril-2020}}{\text{https://www.santepubliquefrance-du-23-avril-2020}}{\text{https://www.santepubliquefrance-du-23-avril-2020}}{\text{https://www.santepubliquefrance-du-23-avril-2020$

en-lie-de-france-du-25-avrii-20

Ministry of Health:

https://www.health.govt.nz/

Feature: Deaths by Age Group:

https://dc-covid.site.ined.fr/fr/donnees/

Istituto Superiore di Sanità:

https://www.epicentro.iss.it/coronavirus/

Dipartimento della Protezione Civile:

http://www.protezionecivile.it/ & https://github.com/pcm-dpc