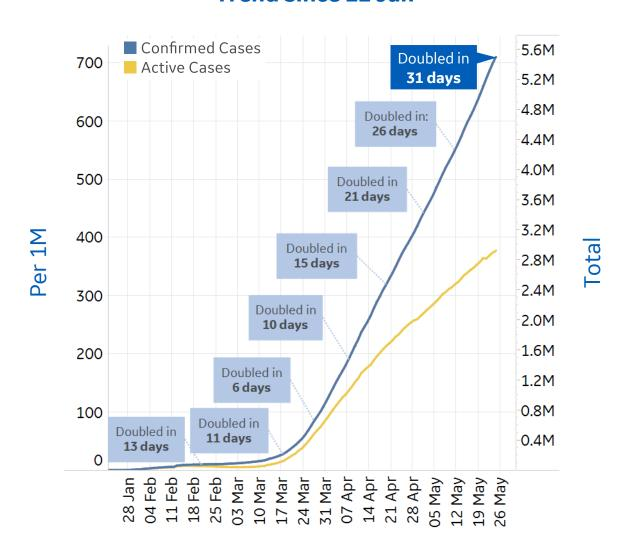


Updated 26 May 2020, 3:30 GMT

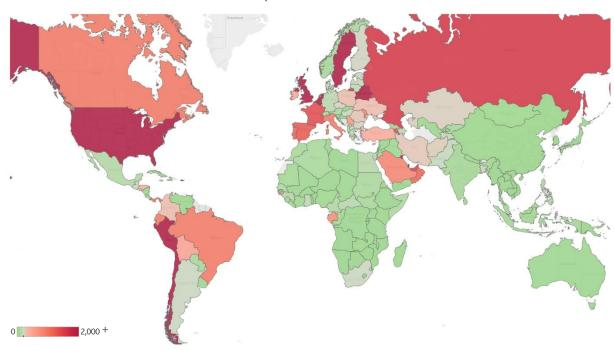
H 000 H

Trend since 22 Jan



Today per 1M

Active cases = Confirmed - Recovered - Deaths



Per 1M:	Today	Change
Active Today	377	+1%
Active	3 new	+1%
Confirmed	11 new	+2%
Deaths	0.2 new	+0.3%
Recovered	8 new	+3%



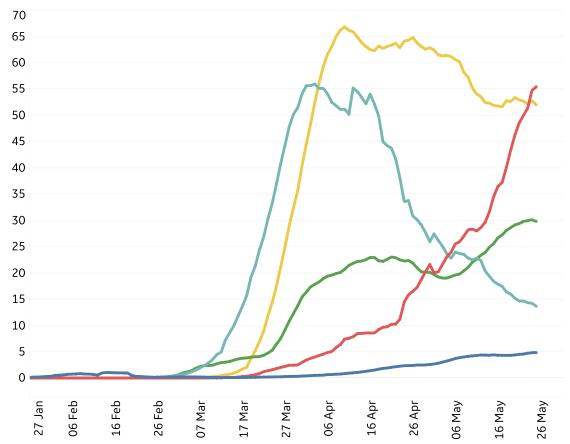
Updated 26 May 2020, 3:30 GMT

New Confirmed Cases & New Deaths

North America Europe Middle East **Central/South America**

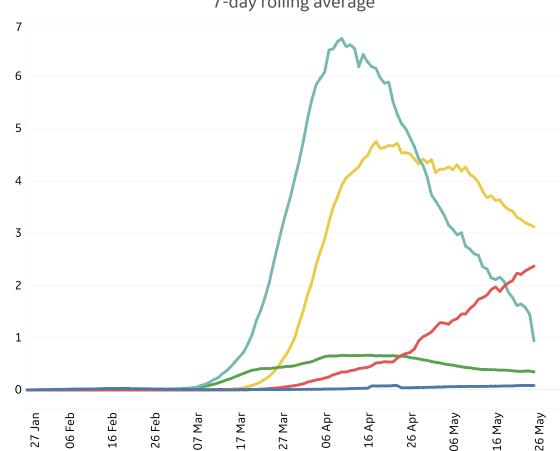
New Confirmed Cases / 1M

7-day rolling average



New Deaths / 1M

7-day rolling average



Top 50 Countries: Per 1M

Updated 26 May 2020, 3:30 GMT

26 May 2020, 3:30 GMT	Г	CM.	\cap	.70	\ Z	\cap	12	1	, 2	lau	N/	6	1

1 - 25			Today		Total since 22 Jan		
	Active Today	Confirmed	Deaths	Recovered	Total Confirmed	Total Deaths	Total Recovered
Qatar	12,175	608	1	414	15,781	9	3,597
US	3,580	58	2	37	5,022	297	1,145
Kuwait	3,555	156	2	118	5,144	39	1,550
UK	3,305	24	2	0	3,867	545	17
Belgium	2,824	22	3	2	4,948	803	1,320
Singapore	2,769	59	0	147	5,463	4	2,690
Bahrain	2,588	19	0	97	5,390	8	2,793
Sweden	2,460	38	3	0	3,351	399	492
Belarus	2,380	100	1	31	3,931	22	1,529
Netherlands	2,312	12	0	0	2,664	341	10
Chile	2,298	256	2	61	3,871	40	1,533
Peru	2,105	122	5	35	3,760	110	1,545
Russia	1,583	61	1	38	2,422	25	814
UAE	1,456	83	0	61	3,064	25	1,583
France	1,368	5	1	9	2,805	436	1,001
Armenia	1,310	153	2	27	2,400	29	1,061
Spain	1,245	-8	-41	0	5,035	574	3,216
Portugal	1,141	16	1	27	3,019	130	1,748
Oman	1,136	0	0	0	1,522	7	379
Panama	1,065	60	1	0	2,592	72	1,455
Canada	949	27	3	17	2,308	176	1,183
Brazil	930	55	4	19	1,764	110	724
Ecuador	915	34	5	818	2,117	182	1,020
Italy	915	5	2	25	3,807	544	2,348
Saudi Arabia	825	64	0	62	2,148	11	1,312

26 - 50		Today			Total since 22 Jan			
	Active Today	Confirmed	Deaths	Recovered	Total Confirmed	Total Deaths	Total Recovered	
EU	793	5	-4	10	2,537	278	1,466	
Moldova	765	13	3	22	1,772	65	942	
Gabon	700	90	1	47	959	6	253	
Eq. Guinea	617	59	1	0	743	9	118	
Dom. Rep.	583	25	0	14	1,389	42	764	
Serbia	576	4	0	8	1,281	27	678	
Guinea-Bissau	574	33	1	0	599	4	21	
Bolivia	493	34	1	1	571	22	55	
Ireland	412	12	0	0	5,002	325	4,265	
Turkey	396	12	0	16	1,871	52	1,423	
Honduras	357	24	0	1	423	18	48	
Colombia	314	16	0	4	432	15	103	
Ukraine	306	6	0	2	486	14	165	
Poland	300	8	0	2	572	27	245	
Romania	283	11	1	12	950	63	605	
Cyprus	270	2	0	0	776	14	492	
Iran	269	24	0	22	1,640	89	1,282	
Afghanistan	253	15	0	0	287	6	28	
Israel	248	2	0	18	1,933	32	1,653	
Kazakhstan	235	23	0	8	478	2	240	
Czechia	234	4	0	9	841	30	577	
Finland	215	4	0	54	1,191	56	920	
North Macedo	215	10	0	8	960	54	691	
Bulgaria	207	1	0	3	350	19	124	
Total World	377	11	0	8	709	45	288	

Top 50 Countries: Raw Volume

Updated 26 May 2020, 3:30 GM1

26	May	2020	3:30 GMT	

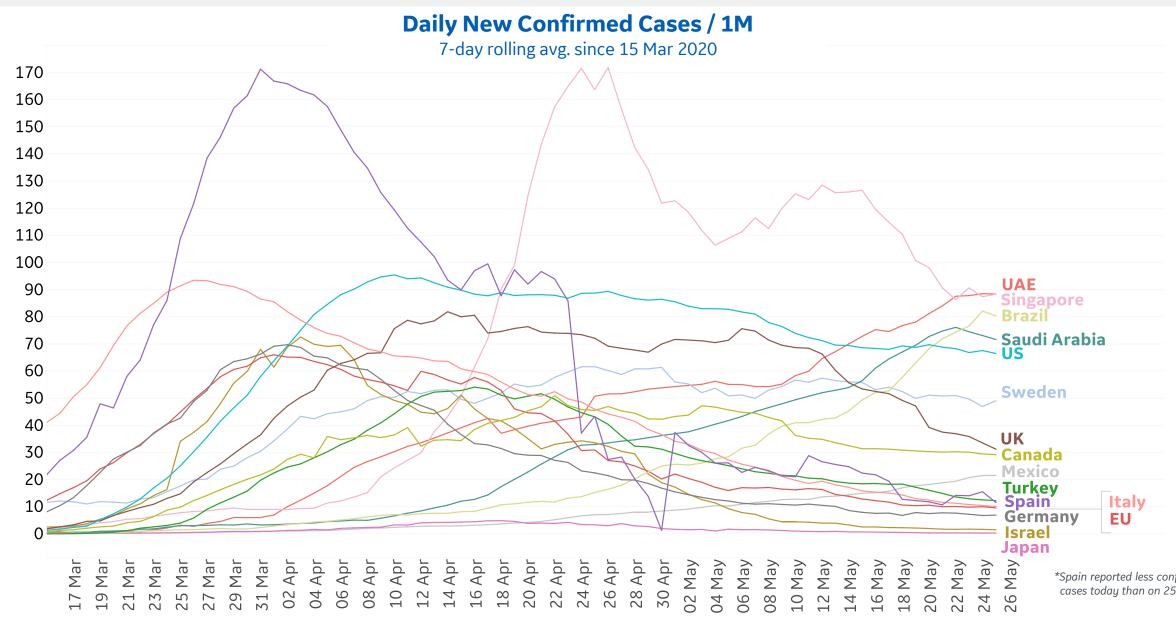
1 - 25		Today Total since 22			22 Jan		
	Active Cases	Confirmed	Deaths	Recovered	Total Confirmed	Total Deaths	Total Recovered
US	1,184,925	19,056	500	12,421	1,662,302	98,220	379,157
EU	353,001	2,321	-1,583	4,248	1,129,527	123,958	652,568
Russia	230,996	8,946	92	5,499	353,427	3,633	118,798
UK	224,390	1,631	121	10	262,547	36,996	1,161
Brazil	197,592	11,687	807	3,922	374,898	23,473	153,833
France	89,290	358	90	582	183,067	28,460	65,317
Peru	69,401	4,020	173	1,154	123,979	3,629	50,949
Spain	58,190	-372	-1,918	0	235,400	26,834	150,376
Italy	55,300	300	92	1,502	230,158	32,877	141,981
Chile	43,934	4,895	43	1,154	73,997	761	29,302
Netherlands	39,624	210	8	0	45,647	5,849	174
Canada	35,813	1,013	121	653	87,119	6,655	44,651
Qatar	35,076	1,751	3	1,193	45,465	26	10,363
Turkey	33,430	987	29	1,321	157,814	4,369	120,015
Belgium	32,733	250	32	25	57,342	9,312	15,297
Saudi Arabia	28,728	2,235	9	2,148	74,795	399	45,668
Sweden	24,843	384	31	0	33,843	4,029	4,971
Ecuador	16,149	599	95	14,443	37,355	3,203	18,003
Iran	22,560	2,023	34	1,912	137,724	7,451	107,713
Belarus	22,491	946	5	294	37,144	204	14,449
Singapore	16,199	344	0	862	31,960	23	15,738
Colombia	15,966	806	23	249	21,981	750	5,265
Kuwait	15,181	665	9	504	21,967	165	6,621
UAE	14,402	822	3	601	30,307	248	15,657
Ukraine	13,388	259	6	126	21,245	623	7,234

26 - 50			Today			Total since 22 Jan		
	Active Cases	Confirmed	Deaths	Recovered	Total Confirmed	Total Deaths	Total Recovered	
Portugal	11,636	165	14	273	30,788	1,330	17,822	
Poland	11,348	305	11	82	21,631	1,007	9,276	
Afghanistan	9,857	591	1	22	11,173	219	1,097	
Dom. Rep.	6,328	272	2	152	15,073	460	8,285	
Oman	5,800	0	0	0	7,770	37	1,933	
Bolivia	5,752	397	11	18	6,660	261	647	
Romania	5,448	213	20	231	18,283	1,205	11,630	
Serbia	5,034	34	1	63	11,193	239	5,920	
Panama	4,594	257	4	0	11,183	310	6,279	
Kazakhstan	4,419	438	0	163	8,969	35	4,515	
Bahrain	4,404	33	0	166	9,171	14	4,753	
Armenia	3,881	452	6	81	7,113	87	3,145	
Honduras	3,534	239	2	5	4,189	182	473	
Moldova	3,084	54	11	89	7,147	261	3,802	
Czechia	2,503	47	2	104	9,002	317	6,182	
Israel	2,146	17	2	154	16,734	281	14,307	
Ireland	2,032	59	-2	0	24,698	1,606	21,060	
Gabon	1,559	201	2	103	2,135	14	562	
Bulgaria	1,441	6	0	22	2,433	130	862	
Finland	1,191	20	1	300	6,599	308	5,100	
Guinea-Bissau	1,129	64	1	0	1,178	7	42	
Eq. Guinea	866	83	1	0	1,043	12	165	
North Macedo	447	21	0	17	1,999	113	1,439	
Cyprus	326	2	0	0	937	17	594	
Total World	2,917,091	87,448	1,173	63,175	5,495,061	346,232	2,231,738	



New Confirmed Cases in Select Countries

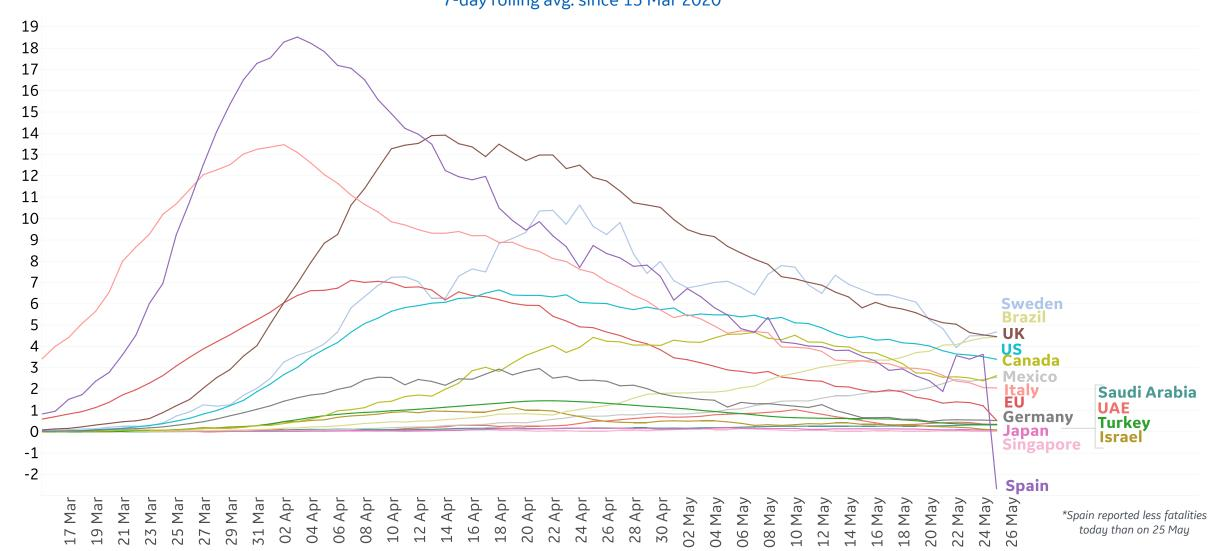
Updated 26 May 2020, 3:30 GMT



Updated 26 May 2020, 3:30 GMT

Daily New Deaths / 1M

7-day rolling avg. since 15 Mar 2020

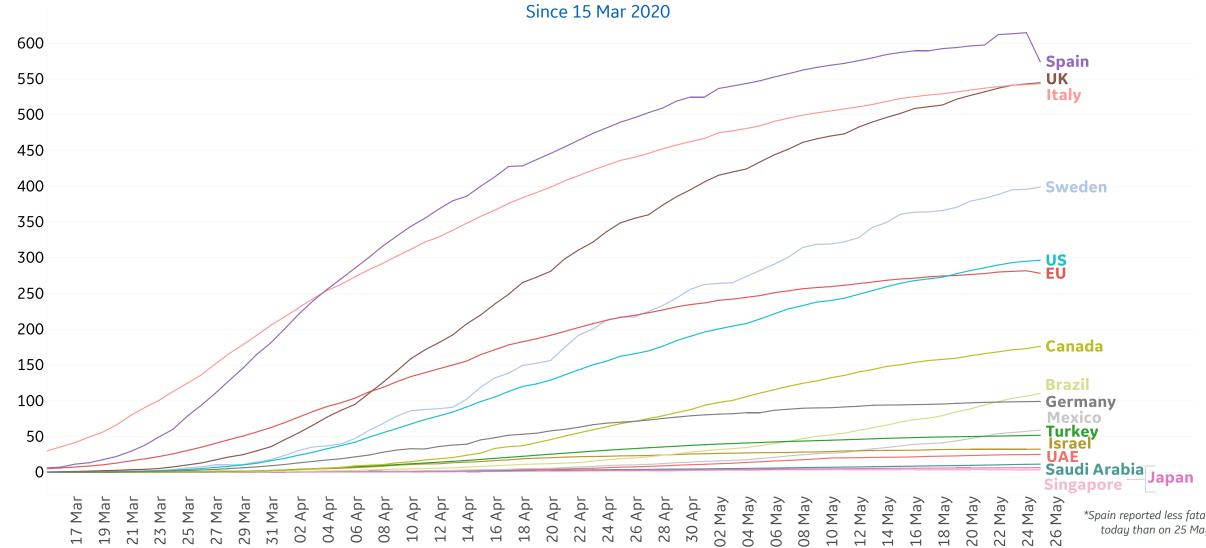




Cumulative Deaths in Select Countries

Updated 26 May 2020, 3:30 GMT





*Spain reported less fatalities today than on 25 May

26

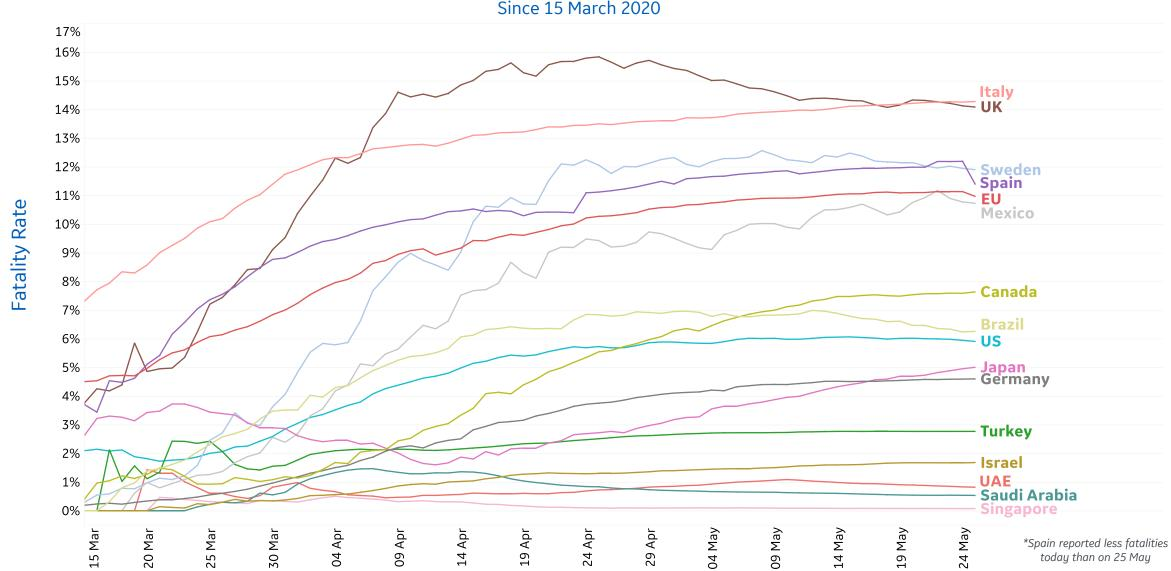
24

20











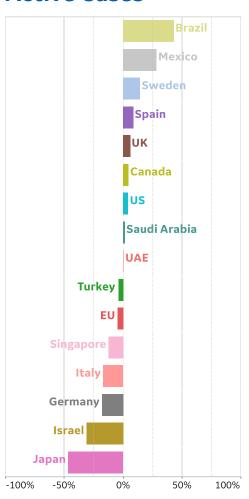
% Change in Case Volume in Select Countries

Updated 26 May 2020, 3:30 GMT

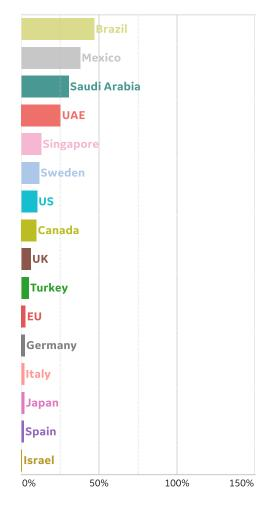
9

Over Previous 7 days

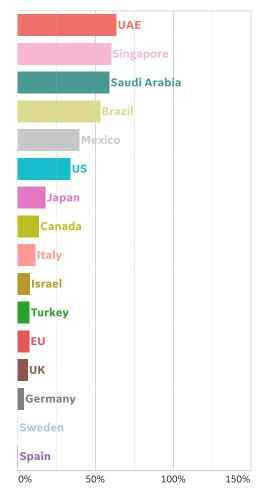
Active Cases



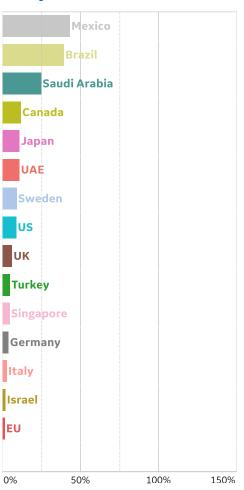
Confirmed Cases



Reported Recoveries



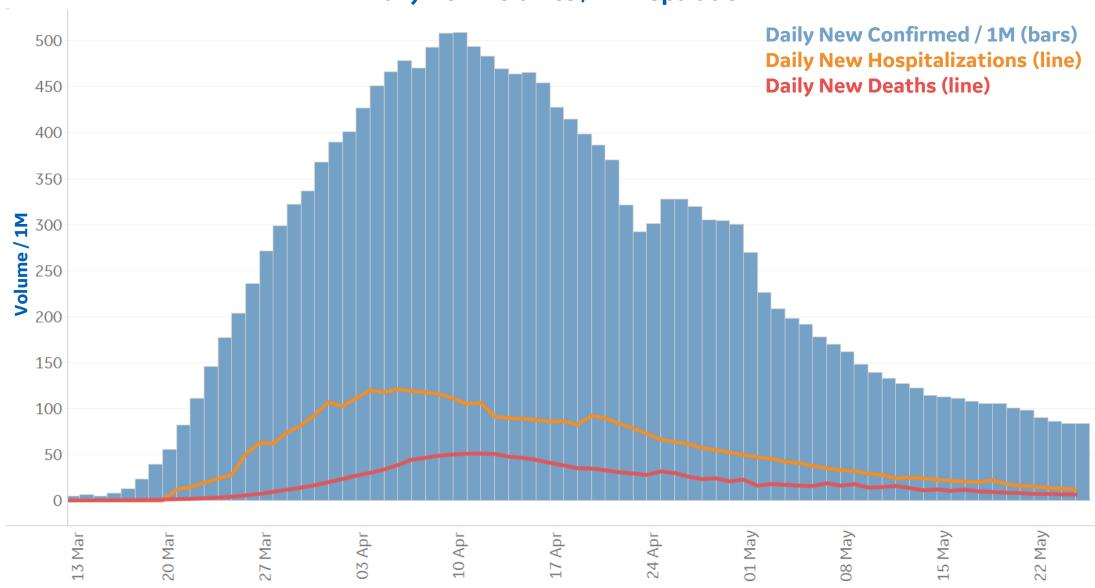
Reported Deaths



COMMAND CENTERS











Feature: Stringency around the World

football competitions are

planned to reopen

Updated 26 May 2020, 3:30 GMT

_ _ _ 1



other cities

Netherlands Sweden High schools, museums, and 7.3% of Stockholm residents are public transport expected to reported to have developed the reopen 1 June antibodies to fight coronavirus Germany France Hotels reopening across states Reported hospitalizations this week. Traffic deaths are at continue to decrease their lowest since 1990 Italy Lockdown continues to soften. Government to ask citizens to volunteer and enforce social distancing rules **Spain** Foreign visitors no longer required to quarantine upon arrival as of 1 July **Turkey Portugal** New nationwide curfew locks On 1 June larger stores, down residents of over 81 cities, nurseries, cinemas, and official

banning them from leaving

home through 26 May

The **Oxford Stringency Index** rates the number and strictness of government policies in response to COVID.

Higher score indicates more restrictive official policies.

Defined by the Oxford COVID-19 Government Response Tracker (OxCGRT) stringency index.



Japan

Nationwide State of Emergency lifted 25 May. Travel Ban list extended to 111 countries starting 27 May

Stringency Score
0 100

COMMAND CENTERS



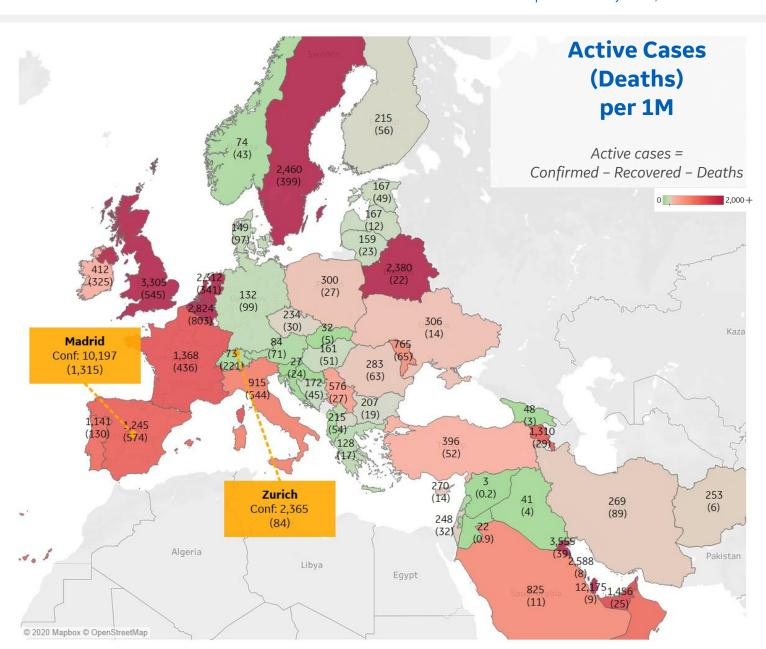
Europe & Middle East

Per 1M in Region

	Today	Change
Active Cases	831	+0.4%
Confirmed	16 new	+1%
Deaths	-1 new	-1%
Recovered	13 new	+1%

Qatar	12,175
Kuwait	3,555
UK	3,305
Belgium	2,824
Bahrain	2,588
Sweden	2,460
Belarus	2,380
Netherlands	2,312
UAE	1,456
France	1,368

^{*} Excludes regions with population < 1M

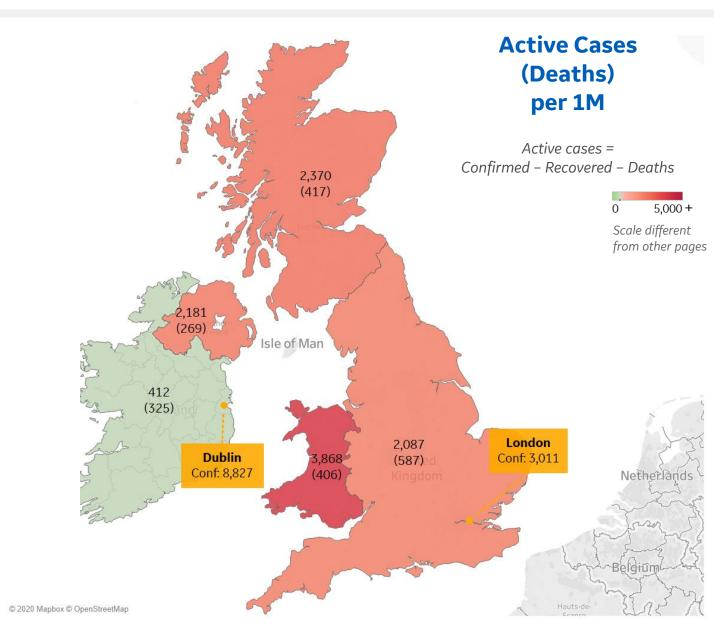




Per 1M in Region

	Today	Change
Active Cases	3,109	+1%
Confirmed	23 new	+1%
Deaths	2 new	+0.3%
Recovered	0 new	+0%

Wales	3,868
Scotland	2,370
Northern Ireland	2,181
England	2,087
Ireland	412



from other pages

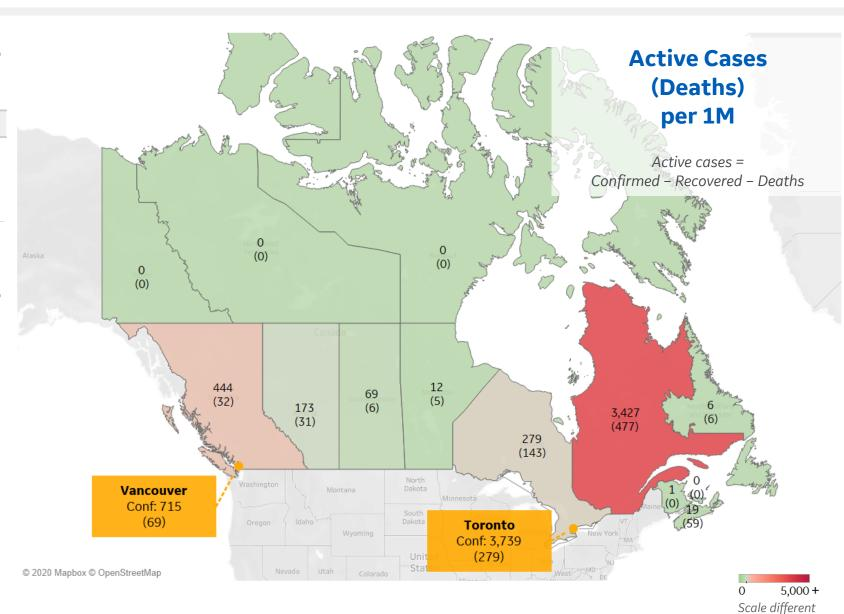


Per 1M in Region

	Today	Change
Active Cases	949	+1%
Confirmed	27 new	+1%
Deaths	3 new	+2%
Recovered	17 new	+1%

Most Active Cases per 1M

Quebec	3,427
British Columbia	444
Ontario	279
Alberta	173
Saskatchewan	69
Nova Scotia	19
Manitoba	12
Newfoundland an	6
New Brunswick	1





Per 1M in Region

	Today	Change
Active Cases	109	-2%
Confirmed	19 new	+4%
Deaths	2 new	+3%
Recovered	20 new	+5%

Distrito Federal	416
Tabasco	246
Sinaloa	182
Yucatan	177
Tlaxcala	161
Baja California	152
Hidalgo	136
Quintana Roo	136
Queretaro	124
Aguascalientes	118



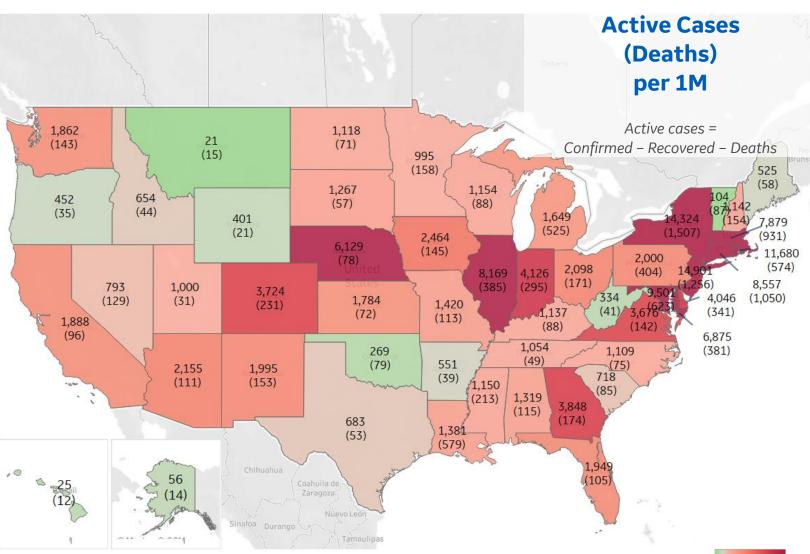
GE Healthcare **COMMAND CENTERS**



Per 1M in Region

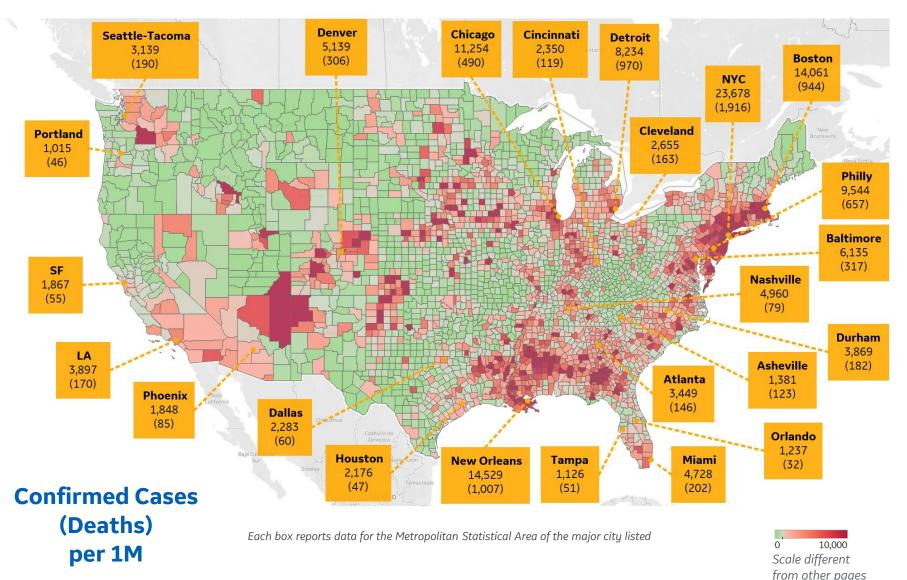
	Today	Change
Active Cases	3,580	+1%
Confirmed	58 new	+1%
Deaths	2 new	+1%
Recovered	37 new	+3%

New Jersey	14,901
New York	14,324
Rhode Island	11,680
DC	9,501
Connecticut	8,557
Illinois	8,169
Massachusetts	7,879
Maryland	6,875
Nebraska	6,129
Indiana	4,126



US by County & Metro, Total to Date

Updated 26 May 2020, 3:30 GMT



Top 10 Northeast Counties

Total Confirmed Cases / 1M

39,203
33,423
30,428
28,913
27,392
26,661
25,911
25,867
23,170
20,752

Top 10 Other US Counties

Total Confirmed Cases / 1M

Orleans Parish, LA	17,565
Jefferson Parish, LA	16,328
Prince George's County, MD	13,065
Cook County, IL	12,486
Wayne County, MI	10,970
District of Columbia, DC	10,432
Lake County, IL	9,631
Yakima County, WA	9,460
Kane County, IL	8,778
Marion County, IN	8,759

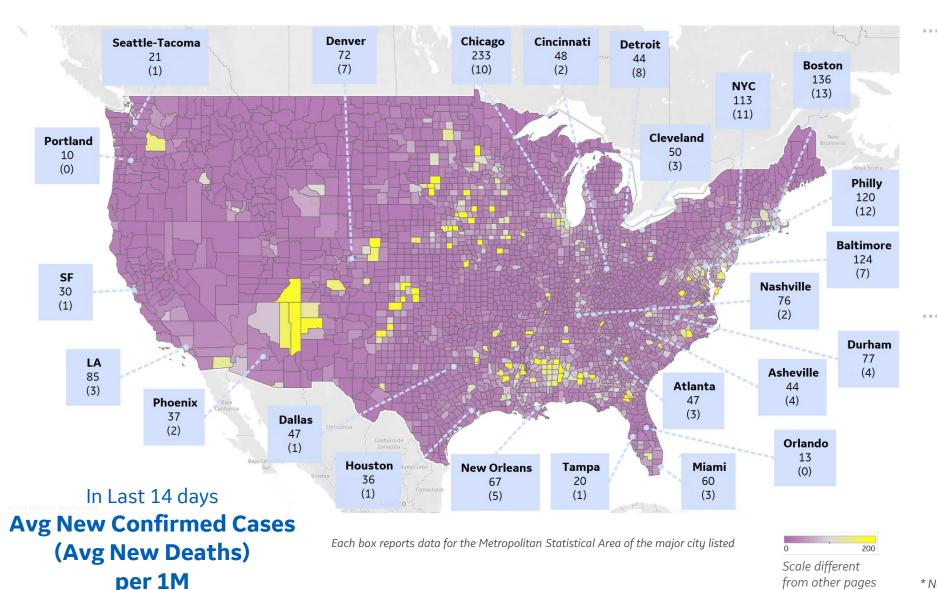
Note: Includes counties ≥ 250K population

^{*} New York City counties aggregated into one reporting area

US by County & Metro, New in Last 14 days

GE Healthcare **COMMAND CENTERS**

Updated 26 May 2020, 3:30 GMT



Top 10 Northeast Counties

Avg New Confirmed Cases / 1M

Worcester County, MA	231
Providence County, RI	216
Mercer County, NJ	213
Bristol County, MA	213
Hartford County, CT	199
Essex County, MA	194
Suffolk County, MA	189
Camden County, NJ	161
Passaic County, NJ	161
Plymouth County, MA	156

Top 10 Other US Counties

Avg New Confirmed Cases / 1M

Kane County, IL	354
Prince George's County, MD	317
Yakima County, WA	311
Cook County, IL	273
Prince William County, VA	260
Winnebago County, IL	258
Lake County, IL	246
Montgomery County, MD	218
Polk County, IA	205
Fairfax County, VA	204

Note: Includes counties ≥ 250K population

^{*} New York City counties aggregated into one reporting area



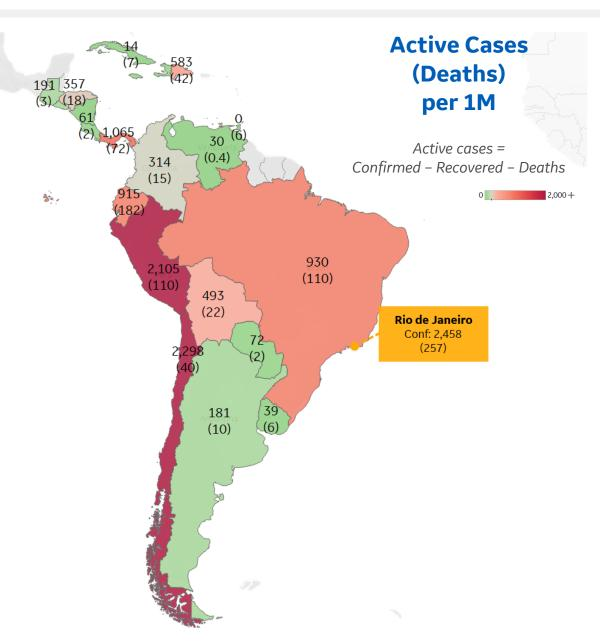
Central & South America

Per 1M in Region

	Today	Change
Active Cases	729	+0.4%
Confirmed	47 new	+4%
Deaths	2 new	+4%
Recovered	42 new	+8%

Chile	2,298
Peru	2,105
Panama	1,065
Brazil	930
Ecuador	915
Dom. Rep.	583
Bolivia	493
Honduras	357
Colombia	314
Guatemala	191

^{*} Excludes regions with population < 1M



COMMAND CENTERS

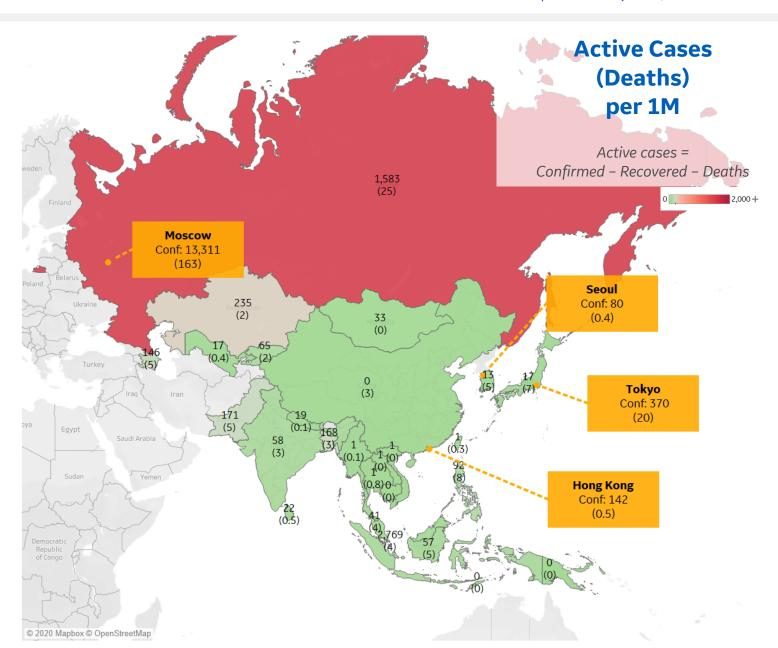


Per 1M in Region

	Today	Change
Active Cases	99	+2%
Confirmed	5 new	+3%
Deaths	0.1 new	+2%
Recovered	2 new	+3%

Singapore	2,769
Russia	1,583
Kazakhstan	235
Pakistan	171
Bangladesh	168
Azerbaijan	146
Philippines	92
Kyrgyzstan	65
India	58
Indonesia	57

^{*} Excludes regions with population < 1M



COMMAND CENTERS

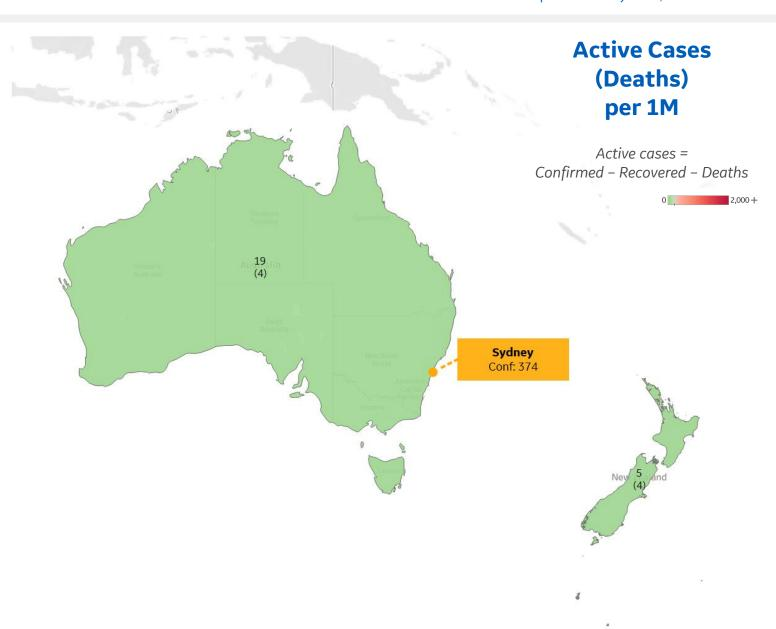


Per 1M in Region

	Today	Change
Active Cases	16	-3%
Confirmed	0 new	+0%
Deaths	0 new	+0%
Recovered	1 new	+0.4%

Australia	19
New Zealand	5

^{*} Excludes regions with population < 1M



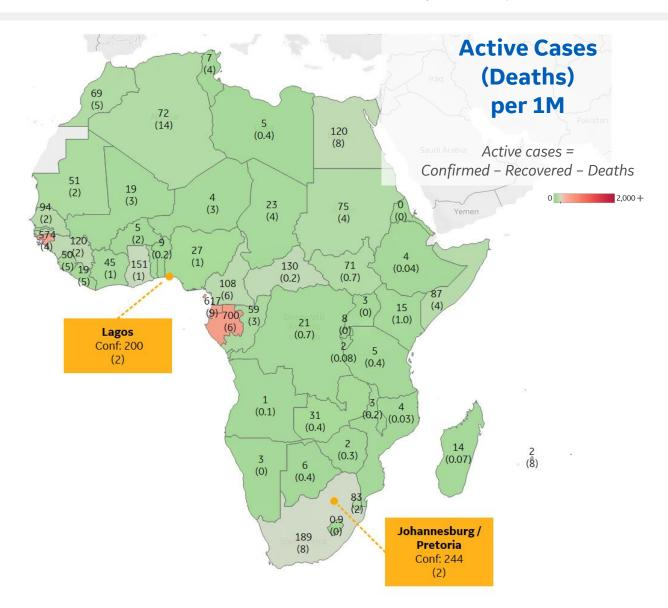


Per 1M in Region

	Today	Change
Active Cases	49	+4%
Confirmed	3 new	+4%
Deaths	0.1 new	+4%
Recovered	1 new	+3%

Gabon	700
Eq. Guinea	617
Guinea-Bissau	574
South Africa	189
Ghana	151
Central African R	130
Guinea	120
Egypt	120
Cameroon	108
Senegal	94

^{*} Excludes regions with population < 1M





** Per 1M = Per 1 Million Population unless otherwise noted

Johns Hopkins Coronavirus Resource Center:

https://coronavirus.jhu.edu/map.html

Worldometer Coronavirus Reporting:

https://www.worldometers.info/coronavirus/

Public Health England:

https://www.gov.uk/government/publications/covid-19-track-coronavirus-cases

US Department of Homeland Security, Homeland Infrastructure Foundation-Level Data:

https://hifld-geoplatform.opendata.arcgis.com/datasets/hospitals

City of New York, NYC Health:

https://www1.nyc.gov/site/doh/covid/covid-19-data.page

Chicago Coronavirus Latest Data:

https://www.chicago.gov/city/en/sites/covid-19/home/latest-data.html

National Health Commission of the PRC:

http://www.nhc.gov.cn/xcs/yqtb/202003/bf66696029ba420098164607240074f8.shtml

Korean Centers for Disease Control and Prevention:

http://www.cdc.go.kr/cdc_eng/

CDC, Severe Outcomes Among Patients with Coronavirus Disease 2019 (COVID-19):

https://www.cdc.gov/mmwr/volumes/69/wr/mm6912e2.htm

COVID-19 Information for Switzerland:

https://www.corona-data.ch/

WHO Europe, Surveillance Report:

http://www.euro.who.int/en/health-topics/health-emergencies/coronavirus-covid-19/weekly-surveillance-report

WHO Europe, Principles for Transition:

 $\underline{\text{http://www.euro.who.int/en/media-centre/sections/statements/2020/statement-transition-to-a-new-normal-during-transition-to-a-new-normal-during-transition-to-a-new-normal-during-transition-to-a-new-normal-during-transition-to-a-new-normal-during-transition-to-a-new-normal-during-transition-to-a-new-normal-during-transition-to-a-new-normal-during-transition-to-a-new-normal-during-transition-to-a-new-normal-during-transition-to-a-new-normal-during-transition-to-a-new-normal-during-transition-to-a-new-normal-during-transition-to-a-new-normal-during-transition-to-a-new-normal-during-transition-to-a-new-normal-during-transition-to-a-new-normal-during-transition-to-a-new-normal-during-transition-$

the-covid-19-pandemic-must-be-guided-by-public-health-principles

UK Office for National Statistics

https://www.ons.gov.uk/peoplepopulationandcommunity/birthsdeathsandmarriages/deaths/bulletins/deathsregisteredweeklyinenglandandwalesprovisional/weekending24april2020

Public Health Authority of Sweden:

https://www.folkhalsomyndigheten.se/smittskydd-beredskap/utbrott/aktuella-utbrott/covid-19/bekraftade-fall-i-sverige

National Public Health Agency of France:

https://www.santepubliquefrance.fr/regions/ile-de-france/documents/bulletin-regional/2020/covid-19-point-epidemiologique-en-ile-de-france-du-23-avril-2020

Italian Department of Civil Protection, COVID Monitoring:

http://opendatadpc.maps.arcgis.com/apps/opsdashboard/index.html#/b0c68bce2cce478eaac82fe38d4138b1

The COVID Tracking Project:

https://covidtracking.com/data/

CIA World Factbook:

https://www.cia.gov/library/publications/resources/the-world-factbook/

Italian Ministry of Health:

 $\frac{\text{http://www.salute.gov.it/portale/nuovocoronavirus/dettaglioContenutiNuovoCoronavirus.jsp?lingua=italiano\&id=5351\&area=nuovoCoronavirus\&menu=vuoto}{}$

New South Wales Government:

https://www.health.nsw.gov.au/Infectious/diseases/Pages/covid-19-latest.aspx

Provincial Health Services Authority of Canada. BC Center for Disease Control:

http://www.bccdc.ca/about/news-stories/stories/2020/information-on-novel-coronavirus

Coronavirus Cases in Japan by Prefecture, Nippon Communications Foundation:

https://www.nippon.com/en/japan-data/h00657/coronavirus-cases-in-japan-by-prefecture.html

Coordination Center for Health Emergencies, Spain:

https://www.mscbs.gob.es/profesionales/saludPublica/ccayes/alertasActual/nCov-China/documentos/Actualizacion_78_COVID-

<u>19.pdf</u>

CDC, National Vital Statistics Reports:

https://www.cdc.gov/nchs/data/nvsr/nvsr68/nvsr68_06-508.pdf

Secretary of Health, Mexico:

https://www.gob.mx/salud/en

Deaths by Age Group:

https://dc-covid.site.ined.fr/fr/donnees/

Stringency Feature Sources:

Oxford Stringency Index

https://www.bsg.ox.ac.uk/research/research-projects/coronavirus-government-response-tracker

Canada

https://www.cbc.ca/news/canada/toronto/covid-19-coronavirus-ontario-may-25-testing-guidelines-1.5583132

Spain

https://www.nytimes.com/2020/05/25/world/coronavirus-news-cases-deaths.html

US

https://www.nytimes.com/2020/05/25/world/coronavirus-news-cases-deaths.html#link-7033d66f

Brazıl

https://brazilian.report/power/2020/05/25/without-lockdown-brazilian-cities-pass-prohibition-laws/

France, Japan, Sweden

https://www.cnn.com/world/live-news/coronavirus-pandemic-05-25-20-intl/index.html

Chile

https://www.cnnchile.com/pais/cuarentena-total-38-comunas-region-metropolitana-iquique-alto-hospicio_20200513/

Portugal

 $\underline{https://covid19estamoson.gov.pt/plano-desconfinamento-medidas-gerais/desconfinamento-calendario/lineario/li$

Turkey

https://www.aljazeera.com/news/2020/05/turkey-imposes-broadest-lockdown-eid-al-fitr-200523085407317.html

Italy

https://www.abc.net.au/news/2020-05-26/coronavirus-update-covid19-australian-news-brazil-vaccine-may-26/12284540

Germany

https://www.dw.com/en/hotels-in-germany-gradually-get-back-to-business/a-53563377

https://www.dw.com/en/germany-traffic-deaths-fall-to-lowest-point-since-reunification/a-53556709

Netherlands

https://dutchreview.com/news/coronavirus-netherlands/