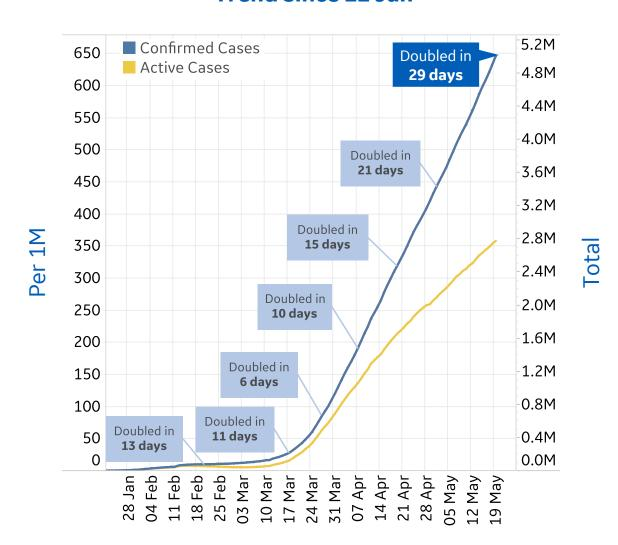


Global Confirmed & Active Cases

Updated 21 May 2020, 3:30 GMT

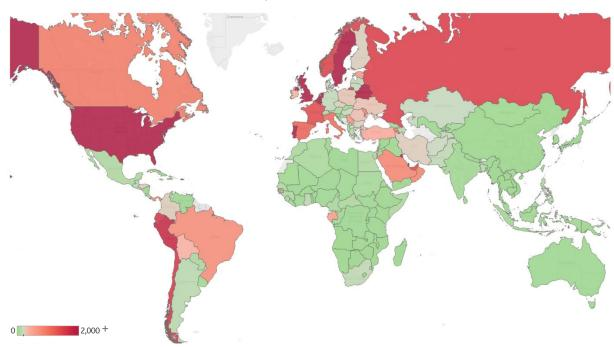
(10°0) H(0°0) H(0°0)

Trend since 22 Jan



Today per 1M

Active cases = Confirmed - Recovered - Deaths



Today	Change
358	+1%
5 new	+1%
13 new	+2%
1 new	+1%
8 new	+3%
	358 5 new 13 new 1 new

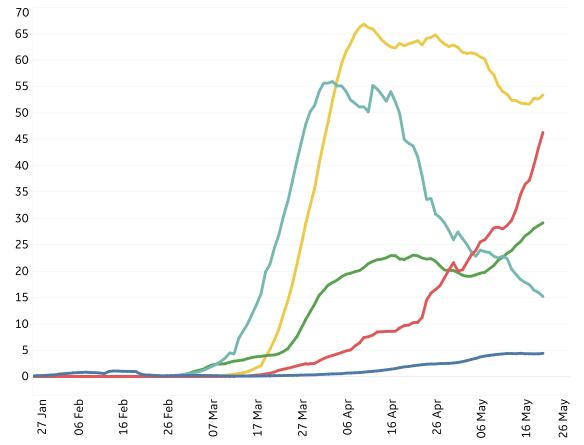


New Confirmed Cases & New Deaths

Key North America Europe Middle East Central/South America Asia

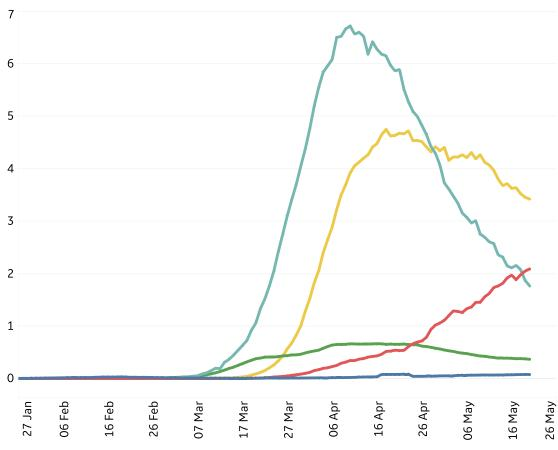
New Confirmed Cases / 1M

7-day rolling average



New Deaths / 1M

7-day rolling average



Top 50 Countries: Per 1M

1 - 25 Today				Tota	26 - 50			
	Active Today	Confirmed	Deaths	Recovered	Total Confirmed	Total Deaths	Total Recovered	
Qatar	10,580	518	0	335	12,876	6	2,291	EU
US	3,517	70	5	15	4,688	282	889	Panama
UK	3.133	-8	5	0	3.677	527	16	Brazil

1 - 25		Today			Tota	l since 2	2 Jan
	Active Today	Confirmed	Deaths	Recovered	Total Confirmed	Total Deaths	Total Recovered
Qatar	10,580	518	0	335	12,876	6	2,291
US	3,517	70	5	15	4,688	282	889
UK	3,133	-8	5	0	3,677	527	16
Singapore	3,100	97	0	144	5,019	4	1,916
Kuwait	2,941	188	1	48	4,114	29	1,144
Belgium	2,760	17	4	14	4,830	789	1,281
Bahrain	2,532	209	0	362	4,636	7	2,097
Netherlands	2,259	12	2	0	2,606	337	10
Sweden	2,250	72	9	0	3,121	379	492
Belarus	2,205	97	0	84	3,432	19	1,208
Portugal	2,152	22	2	2	2,909	124	633
Peru	1,790	138	3	165	3,155	92	1,273
Ecuador	1,610	40	3	6	1,976	164	202
Chile	1,599	211	2	52	2,805	28	1,177
Russia	1,510	60	1	63	2,115	20	585
Norway	1,478	3	0	0	1,528	43	6
UAE	1,412	95	1	103	2,629	24	1,194
France	1,380	12	2	12	2,784	431	972
Spain	1,161	11	2	0	4,974	596	3,216
Italy	1,038	11	3	48	3,760	535	2,188
Armenia	940	78	1	86	1,779	23	816
Canada	918	29	3	19	2,161	163	1,081
Oman	852	73	1	17	1,183	6	325
Moldova	836	53	2	110	1,624	57	732
Saudi Arabia	825	77	0	53	1,797	10	962

26 - 50	Today Total since 22			Today			2 Jan
	Active Today	Confirmed	Deaths	Recovered	Total Confirmed	Total Deaths	Total Recovered
EU	824	11	2	17	2,493	277	1,392
Panama	810	25	1	0	2,312	67	1,436
Brazil	734	93	4	47	1,372	89	549
Serbia	633	11	0	19	1,240	27	580
Eq. Guinea	614	46	0	0	634	5	16
Estonia	583	2	0	14	1,352	48	721
Dom. Rep.	543	23	0	48	1,242	41	658
Gabon	535	29	0	21	704	5	164
Guinea-Bissau	529	26	0	0	553	3	21
Turkey	408	12	0	13	1,809	50	1,352
Bolivia	357	38	1	1	421	17	47
Ireland	341	13	2	322	4,924	318	4,265
Israel	333	1	0	8	1,926	32	1,560
Cyprus	322	3	0	0	764	14	427
Romania	306	10	1	10	904	60	538
Ukraine	291	8	0	7	440	13	136
Poland	280	12	0	7	522	25	216
Colombia	252	15	0	4	348	12	84
Iran	250	28	1	19	1,511	86	1,176
Honduras	248	0	0	0	298	15	35
Finland	242	8	1	-36	1,163	55	866
Czechia	242	7	0	9	814	28	544
Bulgaria	215	5	1	5	330	17	98
Bos. and Herz.	197	5	1	11	713	41	475
Total World	358	13	1	8	645	42	245



Top 50 Countries: Raw Volume

(120	3.30	GMT	

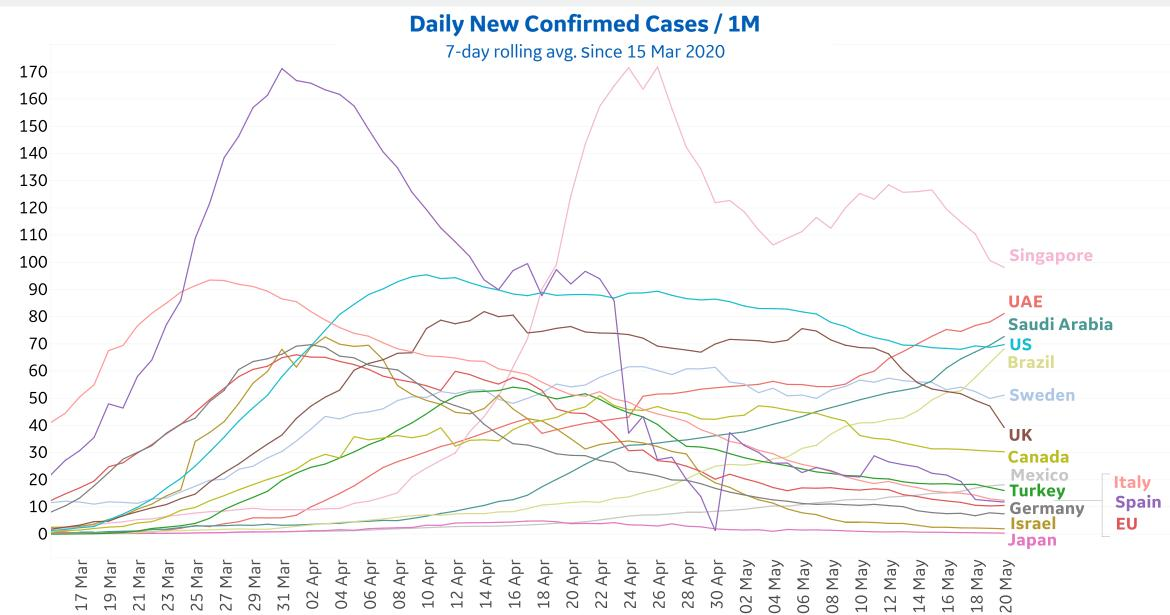
1 - 25		Today Total since 22			22 Jan		
	Active Cases	Confirmed	Deaths	Recovered	Total Confirmed	Total Deaths	Total Recovered
US	1,164,102	23,285	1,518	4,920	1,551,853	93,439	294,312
EU	366,890	5,084	675	7,621	1,109,980	123,241	619,849
Russia	220,341	8,764	135	9,262	308,705	2,972	85,392
UK	212,717	-519	364	17	249,619	35,786	1,116
Brazil	156,037	19,694	876	9,889	291,579	18,859	116,683
France	90,093	767	110	794	181,700	28,135	63,472
Italy	62,752	665	161	2,881	227,364	32,330	132,282
Peru	59,028	4,537	110	5,444	104,020	3,024	41,968
Spain	54,291	518	110	0	232,555	27,888	150,376
Netherlands	38,711	198	33	2	44,647	5,767	169
Canada	34,632	1,082	122	724	81,575	6,150	40,793
Turkey	34,378	972	23	1,092	152,587	4,222	113,987
Belgium	31,986	192	42	160	55,983	9,150	14,847
Qatar	30,481	1,491	1	966	37,097	16	6,600
Chile	30,569	4,038	35	997	53,617	544	22,504
Saudi Arabia	28,728	2,691	10	1,844	62,545	339	33,478
Ecuador	28,409	703	49	100	34,854	2,888	3,557
Sweden	22,721	724	88	0	31,523	3,831	4,971
Portugal	21,945	228	16	21	29,660	1,263	6,452
Belarus	20,832	918	4	795	32,426	179	11,415
Iran	20,958	2,346	64	1,635	126,949	7,183	98,808
Singapore	18,135	570	0	842	29,364	22	11,207
UAE	13,962	941	6	1,018	26,004	233	11,809
Ukraine	12,711	354	16	323	19,230	564	5,955
Colombia	12,801	752	17	206	17,687	630	4,256

26 - 50		Today			Total since 22 Jan		
	Active Cases	Confirmed	Deaths	Recovered	Total Confirmed	Total Deaths	Total Recovered
Kuwait	12,559	804	3	204	17,568	124	4,885
Poland	10,594	471	14	280	19,739	962	8,183
Norway	8,015	14	1	0	8,281	234	32
Dom. Rep.	5,889	254	5	529	13,477	446	7,142
Romania	5,884	196	10	190	17,387	1,147	10,356
Serbia	5,531	100	1	163	10,833	235	5,067
Oman	4,352	372	3	87	6,043	30	1,661
Bahrain	4,308	356	0	616	7,888	12	3,568
Bolivia	4,167	438	10	20	4,919	199	553
Panama	3,496	110	6	0	9,977	287	6,194
Moldova	3,372	213	7	445	6,553	228	2,953
Israel	2,884	8	1	69	16,667	279	13,504
Armenia	2,785	230	3	255	5,271	67	2,419
Czechia	2,587	74	2	104	8,721	304	5,830
Honduras	2,459	0	0	0	2,955	147	349
Ireland	1,684	64	10	1,590	24,315	1,571	21,060
Bulgaria	1,492	33	4	38	2,292	116	684
Finland	1,339	44	3	-200	6,443	304	4,800
Gabon	1,190	65	0	47	1,567	12	365
Guinea-Bissau	1,041	51	0	0	1,089	6	42
Eq. Guinea	861	65	0	0	890	7	22
Estonia	774	3	0	18	1,794	64	956
Bos. and Herz.	645	17	2	35	2,338	136	1,557
Cyprus	389	4	0	1	922	17	516
Total World	2,770,891	98,980	4,830	58,471	4,996,472	328,115	1,897,466



New Confirmed Cases in Select Countries



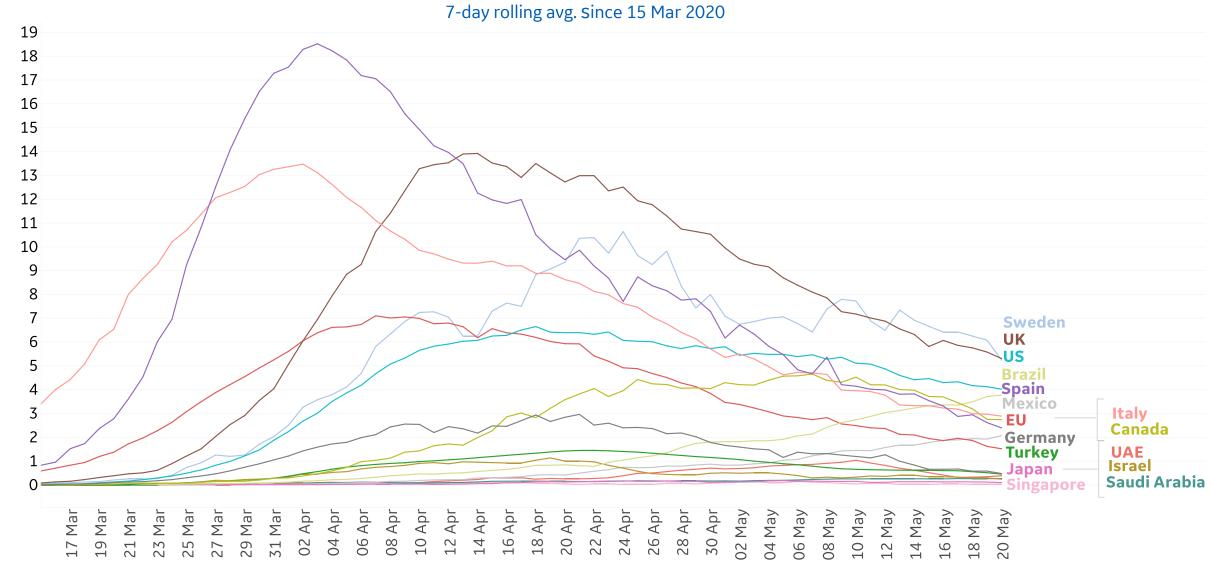




New Deaths in Select Countries

Updated 21 May 2020, 3:30 GMT

Daily New Deaths / 1M

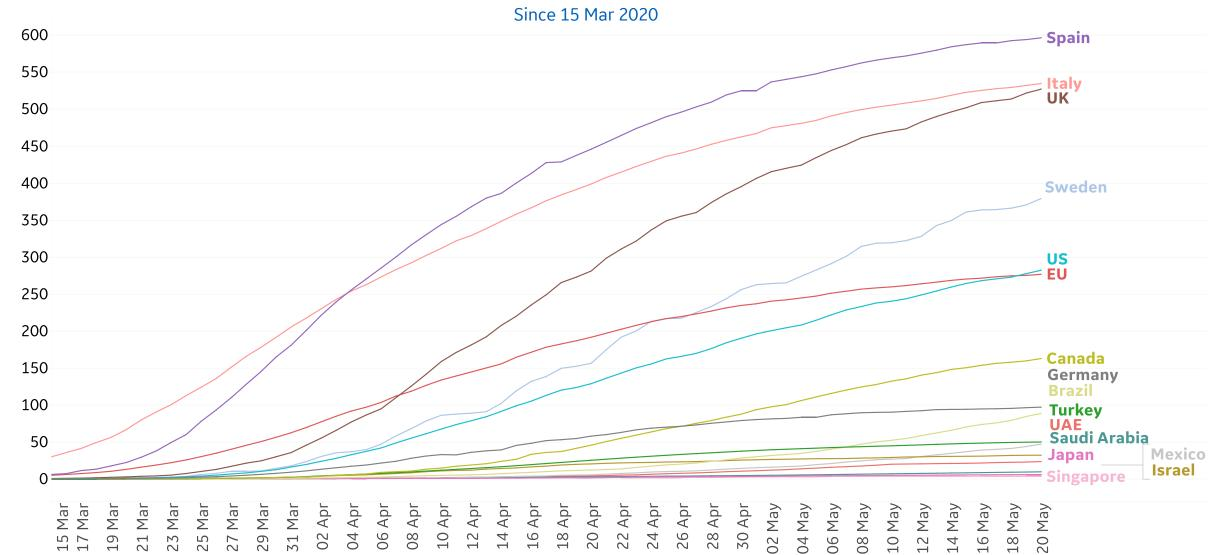


04 Apr 22 Apr 28 Apr 30 Apr 18 May 29 Mar 31 Mar 08 Apr 10 Apr 12 Apr 14 Apr 16 Apr 18 Apr 26 Apr 02 May 04 May 06 May 08 May 10 May 12 May 14 May



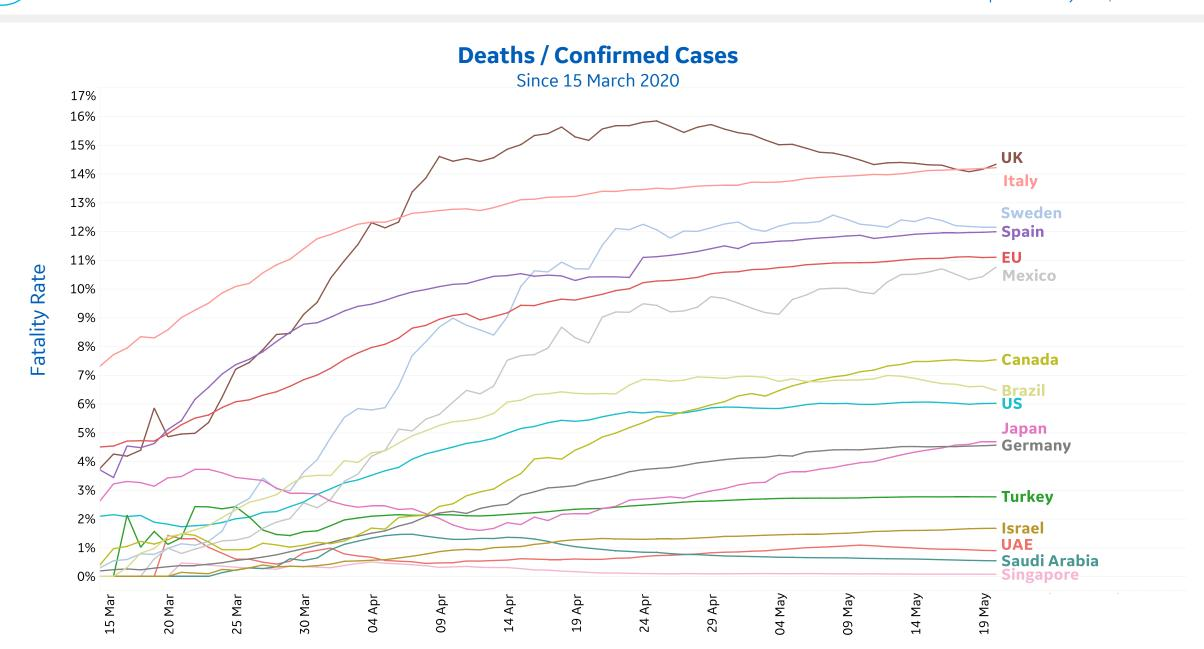
Cumulative Deaths in Select Countries











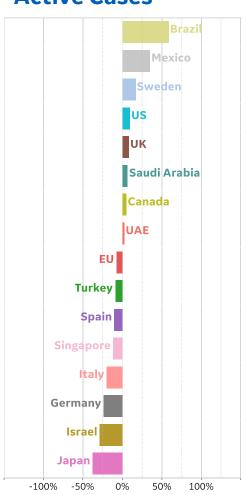




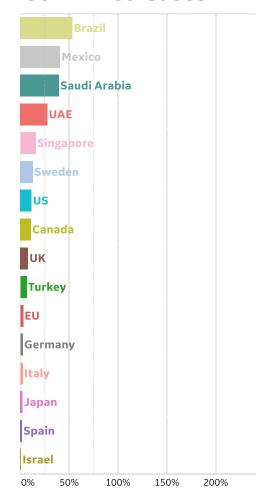
Updated 21 May 2020, 3:30 GMT

Over Previous 7 days

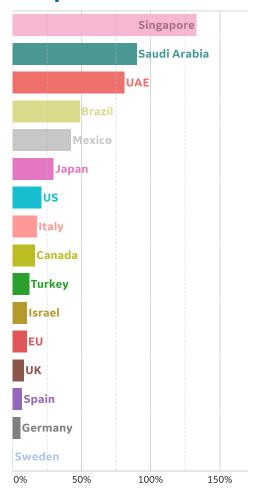
Active Cases



Confirmed Cases



Reported Recoveries



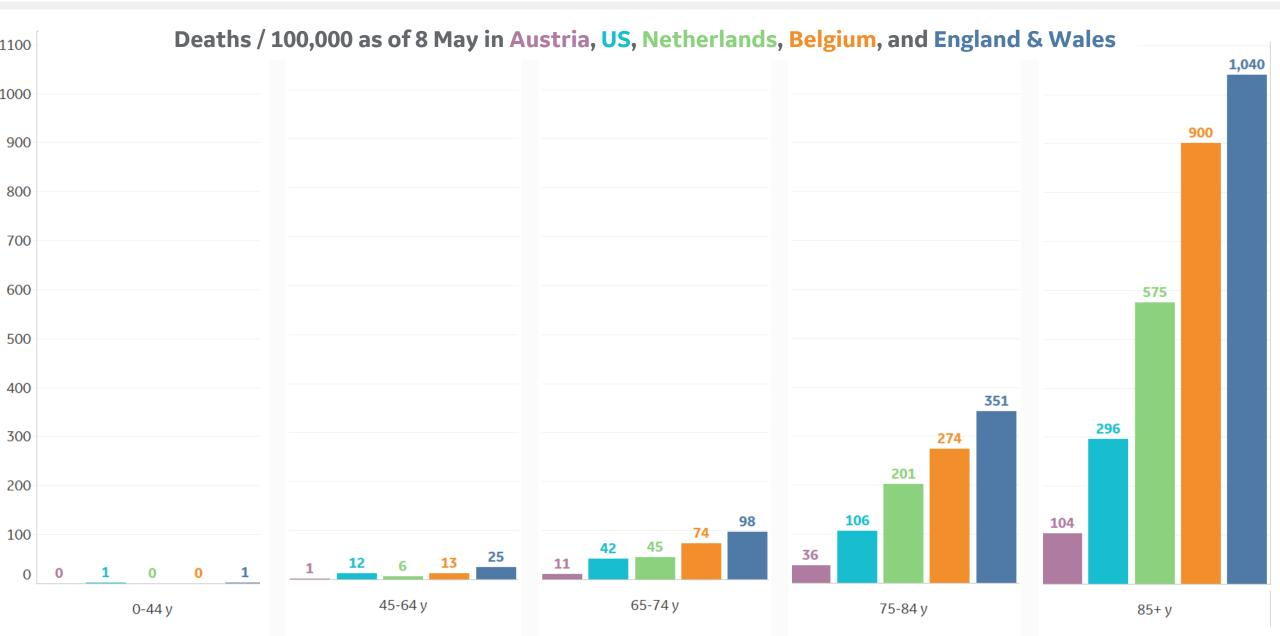
Reported Deaths





Feature: Death Rate by Age, Select Countries

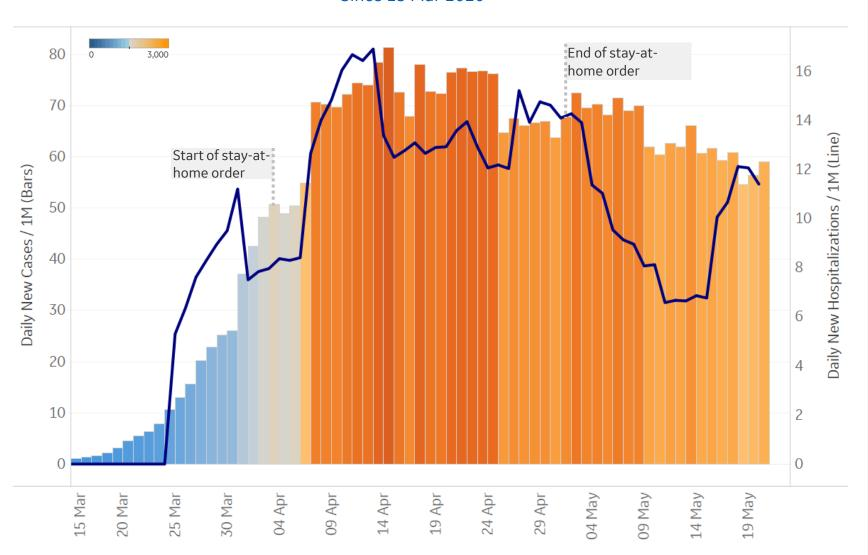






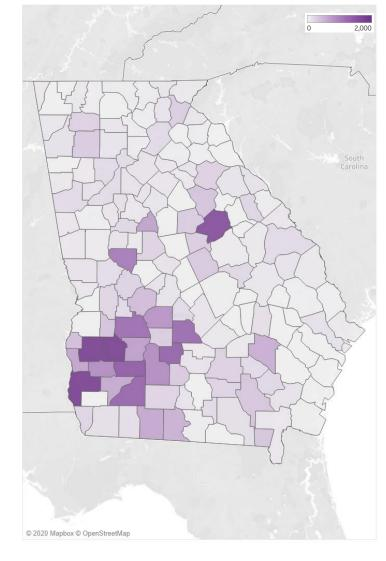
Daily New Confirmed and Daily New Hospitalizations / 1M

Since 15 Mar 2020



Cumulative Deaths / 1M

By county



GE Healthcare

COMMAND CENTERS



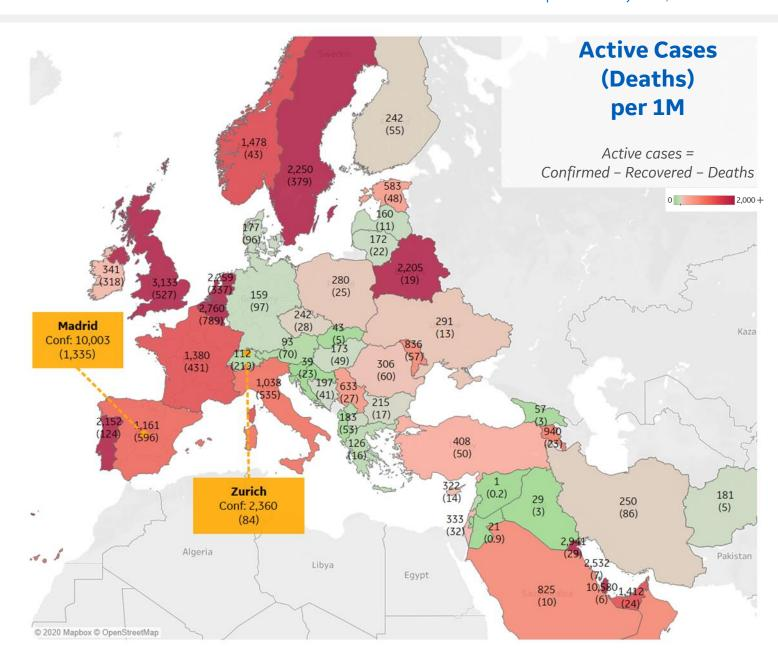
Europe & Middle East

Per 1M in Region

	Today	Change
Active Cases	826	-0.2%
Confirmed	18 new	+1%
Deaths	1 new	+1%
Recovered	19 new	+2%

Qatar	10,580
UK	1,152
Kuwait	2,941
Belgium	2,760
Bahrain	2,532
Netherlands	2,259
Sweden	2,250
Belarus	2,205
Portugal	2,152
Norway	1,478

^{*} Excludes regions with population < 1M

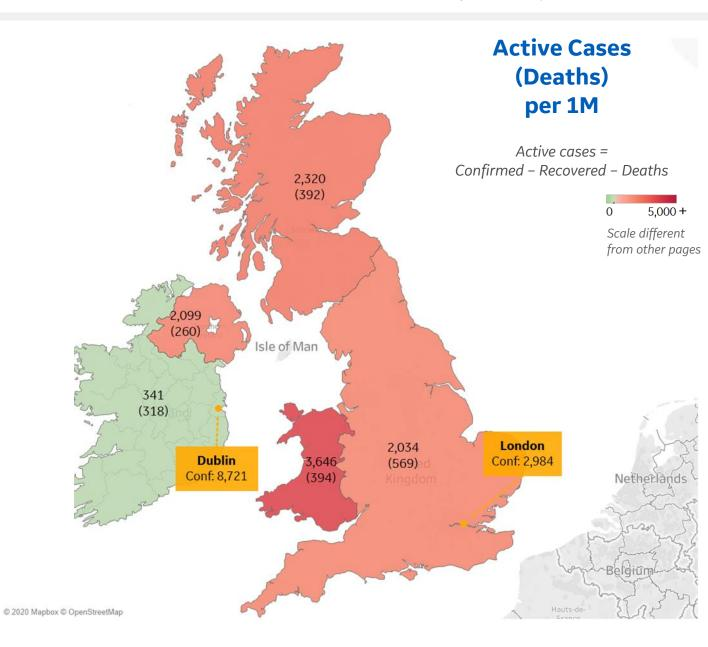






	Today	Change
Active Cases	2,944	+0.3%
Confirmed	-6 new	-0.2%
Deaths	5 new	+1%
Recovered	23 new	+8%

Wales	3,646
Scotland	2,320
Northern Ireland	2,099
England	2,034
Ireland	341



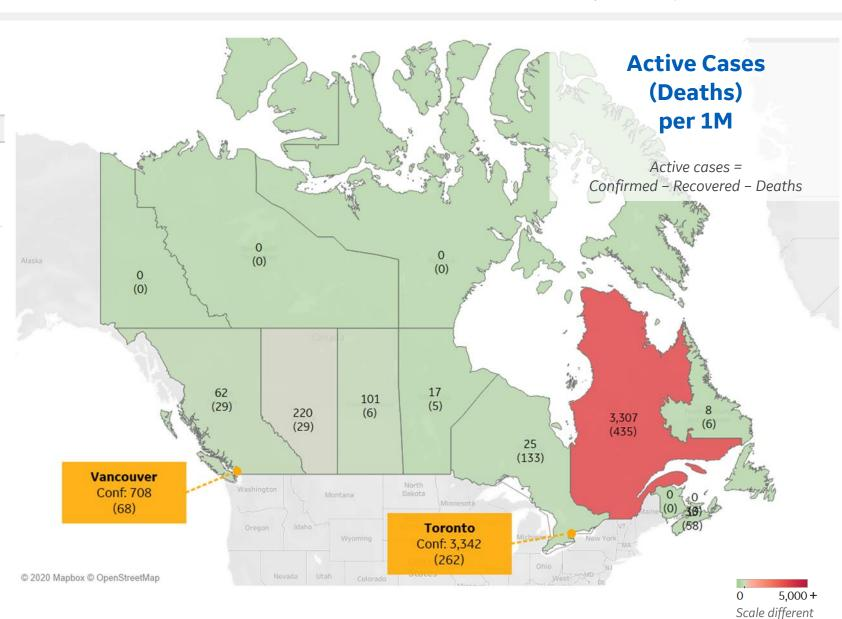
from other pages



Per 1M in Region

	Today	Change
Active Cases	918	+1%
Confirmed	29 new	+1%
Deaths	3 new	+2%
Recovered	19 new	+2%

Quebec	3,307
Alberta	220
Saskatchewan	101
British Columbia	62
Nova Scotia	33
Ontario	25
Manitoba	17
Newfoundland an	8



GE Healthcare

COMMAND CENTERS





Per 1M in Region

	Today	Change
Active Cases	94	+6%
Confirmed	17 new	+4%
Deaths	3 new	+7%
Recovered	9 new	+3%

Distrito Federal	344
Tabasco	274
Yucatan	159
Tlaxcala	154
Queretaro	130
Baja California	126
Hidalgo	121
Morelos	118
Sinaloa	117
Quintana Roo	115



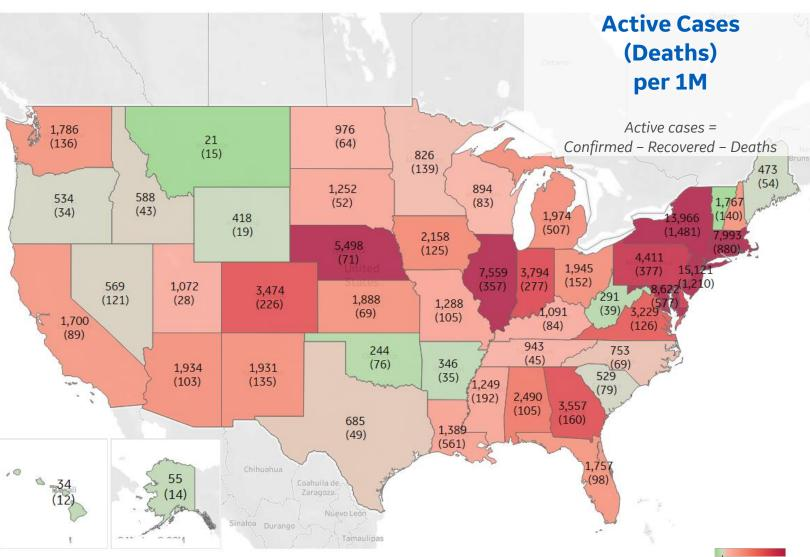
GE Healthcare **COMMAND CENTERS**



Per 1M in Region

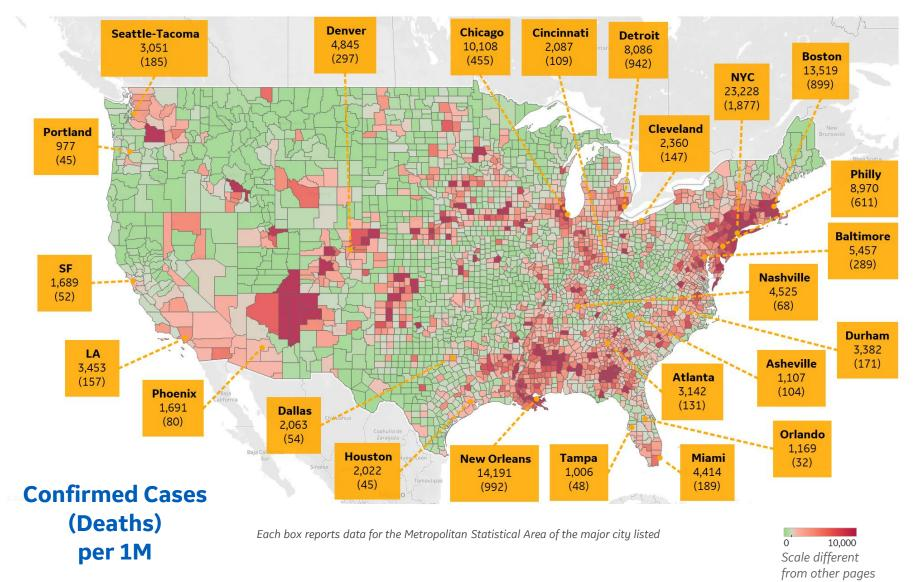
	Today	Change
Active Cases	3,517	+1%
Confirmed	70 new	+2%
Deaths	5 new	+2%
Recovered	15 new	+2%

New Jersey	15,121
New York	13,966
Rhode Island	11,263
DC	8,622
Connecticut	8,197
Massachusetts	7,993
Illinois	7,559
Maryland	6,185
Nebraska	5,498
Pennsylvania	4,411





Updated 21 May 2020, 3:30 GMT



Top 10 Northeast Counties

Total Confirmed Cases / 1M

09
62
53
51
18
85
92
51
60
24

Top 10 Other US Counties

Total Confirmed Cases / 1M

Orleans Parish, LA	17,303
Jefferson Parish, LA	15,859
Prince George's County, MD	11,441
Cook County, IL	11,158
Wayne County, MI	10,615
District of Columbia, DC	9,454
Lake County, IL	8,431
Marion County, IN	8,091
Yakima County, WA	8,022
Brown County, WI	7,461

Note: Includes counties ≥ 250K population

^{*} New York City counties aggregated into one reporting area

US by County & Metro, New in Last 14 days



Denver Chicago Seattle-Tacoma Cincinnati Detroit 83 228 48 25 51 **Boston** (8) (11)(2) (2) (10)163 NYC (17)139 (15)Cleveland **Portland** 43 13 (3)(0) Philly 141 (13)**Baltimore** 121 (7) SF Nashville 27 (1) (1)Durham 59 LA **Asheville** (5) 75 Atlanta 31 (3) 42 (3)**Phoenix** 39 **Dallas** (3)55 Orlando 11 Houston **New Orleans** Miami **Tampa** (0)38

(1)

In Last 14 days

Avg New Confirmed Cases

(Avg New Deaths)

per 1M

Each box reports data for the Metropolitan Statistical Area of the major city listed

(7)

16

(1)

56

(3)

Scale different from other pages

Top 10 Northeast Counties

Avg New Confirmed Cases / 1M

Updated 21 May 2020, 3:30 GMT

Providence County, RI	317
Hudson County, NJ	285
Mercer County, NJ	253
Worcester County, MA	240
Essex County, MA	233
Bristol County, MA	226
Suffolk County, MA	221
Hartford County, CT	217
Passaic County, NJ	207
Camden County, NJ	202

Top 10 Other US Counties

Avg New Confirmed Cases / 1M

Prince George's County, MD	339
Kane County, IL	333
Yakima County, WA	304
Cook County, IL	271
Prince William County, VA	266
Lake County, IL	244
Winnebago County, IL	232
Montgomery County, MD	222
District of Columbia, DC	212
Polk County, IA	197

Note: Includes counties ≥ 250K population

^{*} New York City counties aggregated into one reporting area

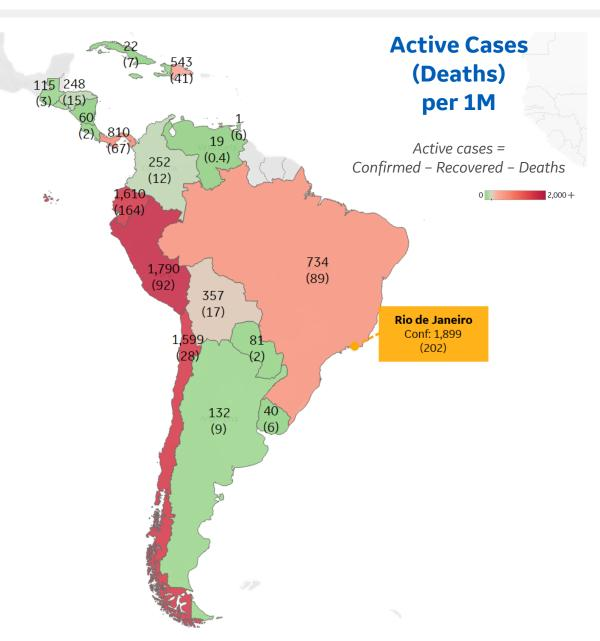


Per 1M in Region

	Today	Change
Active Cases	605	+4%
Confirmed	60 new	+6%
Deaths	2 new	+4%
Recovered	33 new	+9%

Peru 1,790	
Ecuador 1,610	
Chile 1,599	
Panama 810	
Brazil 734	
Dom. Rep. 543	
Bolivia 357	
Colombia 252	
Honduras 248	
El Salvador 155	

^{*} Excludes regions with population < 1M



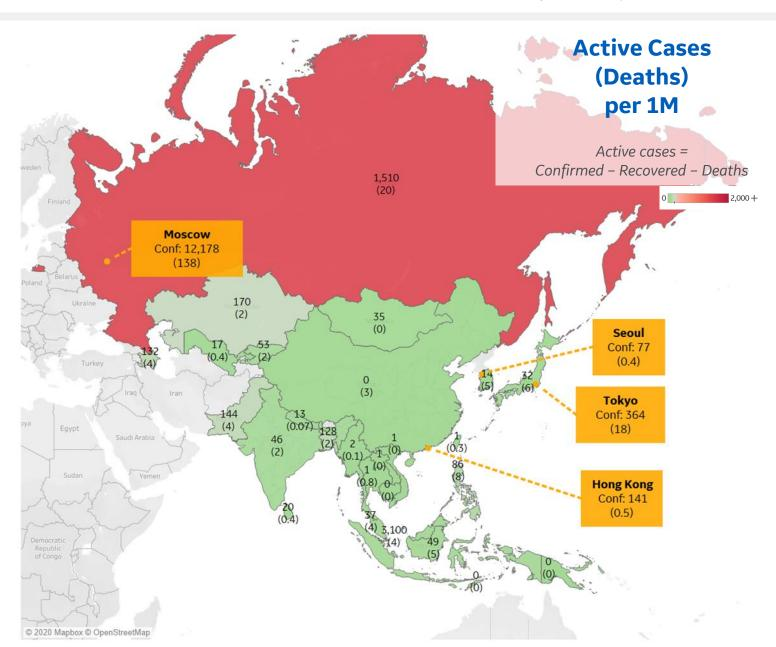


Per 1M in Region

	Today	Change
Active Cases	90	+1%
Confirmed	5 new	+3%
Deaths	0.1 new	+2%
Recovered	3 new	+5%

Singapore	3,100
Russia	1,510
Kazakhstan	170
Pakistan	144
Azerbaijan	132
Bangladesh	128
Philippines	86
Kyrgyzstan	53
Indonesia	49
India	46

^{*} Excludes regions with population < 1M



GE Healthcare

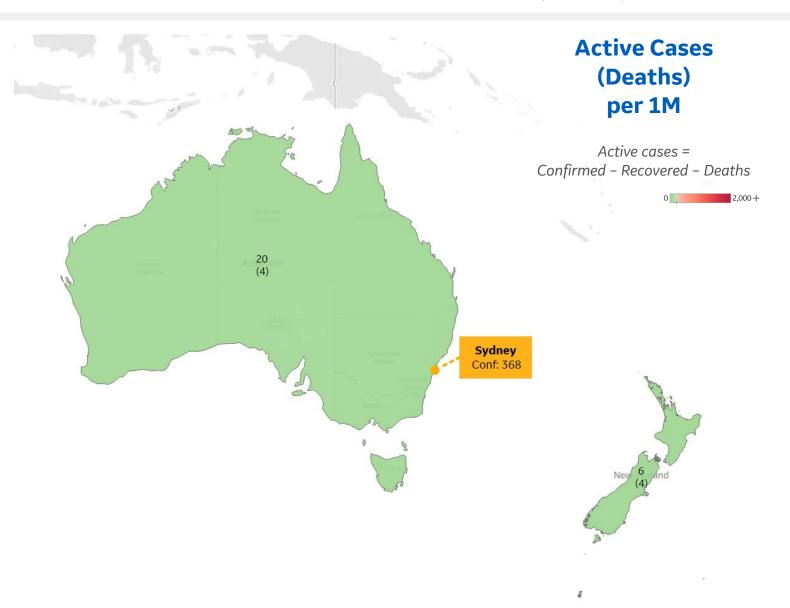
COMMAND CENTERS



	Today	Change
Active Cases	17	-0.1%
Confirmed	0.3 new	+0.1%
Deaths	0 new	+0%
Recovered	1 new	+0.4%

Australia	20
New Zealand	6

^{*} Excludes regions with population < 1M



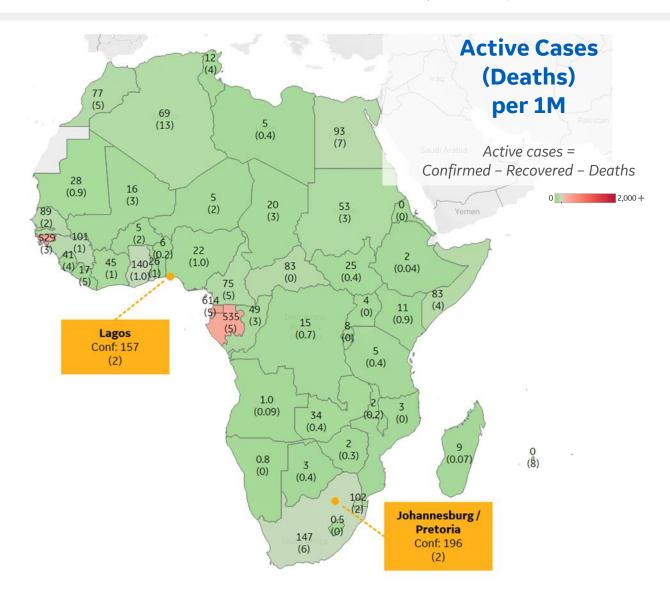


Per 1M in Region

	Today	Change
Active Cases	40	+2%
Confirmed	3 new	+4%
Deaths	0.1 new	+3%
Recovered	1 new	+4%

Eq. Guinea	614
Gabon	535
Guinea-Bissau	529
South Africa	147
Ghana	140
Eswatini	102
Guinea	101
Egypt	93
Senegal	89
Somalia	83

^{*} Excludes regions with population < 1M







** Per 1M = Per 1 Million Population unless otherwise noted

Johns Hopkins Coronavirus Resource Center:

https://coronavirus.jhu.edu/map.html

Worldometer Coronavirus Reporting:

https://www.worldometers.info/coronavirus/

Public Health England:

https://www.gov.uk/government/publications/covid-19-track-coronavirus-cases

US Department of Homeland Security, Homeland Infrastructure Foundation-Level Data:

https://hifld-geoplatform.opendata.arcgis.com/datasets/hospitals

City of New York, NYC Health:

https://www1.nyc.gov/site/doh/covid/covid-19-data.page

Chicago Coronavirus Latest Data:

https://www.chicago.gov/city/en/sites/covid-19/home/latest-data.html

National Health Commission of the PRC:

http://www.nhc.gov.cn/xcs/yqtb/202003/bf66696029ba420098164607240074f8.shtml

Korean Centers for Disease Control and Prevention:

http://www.cdc.go.kr/cdc_eng/

CDC, Severe Outcomes Among Patients with Coronavirus Disease 2019 (COVID-19):

https://www.cdc.gov/mmwr/volumes/69/wr/mm6912e2.htm

COVID-19 Information for Switzerland:

https://www.corona-data.ch/

WHO Europe, Surveillance Report:

http://www.euro.who.int/en/health-topics/health-emergencies/coronavirus-covid-19/weekly-surveillance-report

WHO Europe, Principles for Transition:

http://www.euro.who.int/en/media-centre/sections/statements/2020/statement-transition-to-a-new-normal-during-

the-covid-19-pandemic-must-be-guided-by-public-health-principles

UK Office for National Statistics

https://www.ons.gov.uk/peoplepopulationandcommunity/birthsdeathsandmarriages/deaths/bulletins/deathsregisteredweeklyinenglandandwalesprovisional/weekending24april2020

Public Health Authority of Sweden:

https://www.folkhalsomyndigheten.se/smittskydd-beredskap/utbrott/aktuella-utbrott/covid-19/bekraftade-fall-i-sverige

Italian Ministry of Health:

http://www.salute.gov.it/portale/nuovocoronavirus/dettaglioContenutiNuovoCoronavirus.jsp?lingua=italiano&id=5351&area=nuovoCoronavirus&menu=vuoto

New South Wales Government:

https://www.health.nsw.gov.au/Infectious/diseases/Pages/covid-19-latest.aspx

Provincial Health Services Authority of Canada. BC Center for Disease Control:

http://www.bccdc.ca/about/news-stories/stories/2020/information-on-novel-coronavirus

Coronavirus Cases in Japan by Prefecture, Nippon Communications Foundation:

https://www.nippon.com/en/japan-data/h00657/coronavirus-cases-in-japan-by-prefecture.html

Coordination Center for Health Emergencies, Spain:

https://www.mscbs.gob.es/profesionales/saludPublica/ccayes/alertasActual/nCov-China/documentos/Actualizacion_78_COVID-19.pdf

CDC, National Vital Statistics Reports:

https://www.cdc.gov/nchs/data/nvsr/nvsr68/nvsr68_06-508.pdf

Secretary of Health, Mexico:

https://www.gob.mx/salud/en

The COVID Tracking Project:

https://covidtracking.com/data/

CIA World Factbook:

https://www.cia.gov/library/publications/resources/the-world-factbook/

Deaths by Age Group:

https://dc-covid.site.ined.fr/fr/donnees/

Georgia Department of Public Health:

https://ga-covid19.ondemand.sas.com/

Italian Department of Civil Protection, COVID Monitoring:

http://opendatadpc.maps.arcgis.com/apps/opsdashboard/index.html#/b0c68bce2cce478eaac82fe38d4138b1

National Public Health Agency of France:

 $\frac{\text{https://www.santepubliquefrance.fr/regions/ile-de-france/documents/bulletin-regional/2020/covid-19-point-epidemiologique-en-ile-de-france-du-23-avril-2020}{\text{https://www.santepubliquefrance.fr/regions/ile-de-france/documents/bulletin-regional/2020/covid-19-point-epidemiologique-en-ile-de-france-du-23-avril-2020}{\text{https://www.santepubliquefrance.fr/regions/ile-de-france/documents/bulletin-regional/2020/covid-19-point-epidemiologique-en-ile-de-france-du-23-avril-2020}{\text{https://www.santepubliquefrance.fr/regions/ile-de-france/documents/bulletin-regional/2020/covid-19-point-epidemiologique-en-ile-de-france-du-23-avril-2020}{\text{https://www.santepubliquefrance.fr/regions/ile-de-france-du-23-avril-2020}}{\text{https://www.santepubliquefrance.fr/regions/ile-de-france-du-23-avril-2020}}{\text{https://www.santepubliquefrance.fr/regions/ile-de-france-du-23-avril-2020}}{\text{https://www.santepubliquefrance.fr/regions/ile-de-france-du-23-avril-2020}}{\text{https://www.santepubliquefrance.fr/regions/ile-de-france-du-23-avril-2020}}{\text{https://www.santepubliquefrance.fr/regions/ile-de-france-du-23-avril-2020}}{\text{https://www.santepubliquefrance.fr/regions/ile-de-france-du-23-avril-2020}}{\text{https://www.santepubliquefrance.fr/regions/ile-de-france-du-23-avril-2020}}{\text{https://www.santepubliquefrance.fr/regions/ile-de-france-du-23-avril-2020}}{\text{https://www.santepubliquefrance.fr/regions/ile-de-france-du-23-avril-2020}}{\text{https://www.santepubliquefrance.fr/regions/ile-de-france-du-23-avril-2020}}{\text{https://www.santepubliquefrance.fr/regions/ile-de-france-du-23-avril-2020}}{\text{https://www.santepubliquefrance-du-23-avril-2020}}{\text{https://www.santepubliquefrance-du-23-avril-2020}}{\text{https://www.santepubliquefrance-du-23-avril-2020}}{\text{https://www.santepubliquefrance-du-23-avril-2020}}{\text{https://www.santepubliquefrance-du-23-avril-2020}}{\text{https://www.santepubliquefrance-du-23-avril-2020}}{\text{https://www.santepubliquefrance-du-23-avril-2020}}{\text{https://www.santepubliquefrance-du-23-avril-2020}}{\text{https://www.santepubliquefrance-du-23-avril-2020$