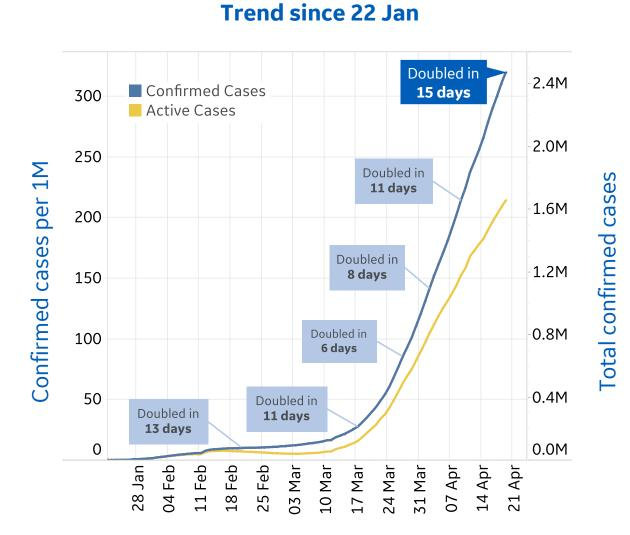
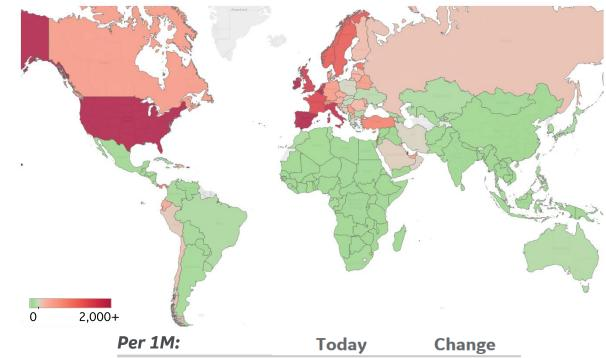
Global Confirmed & Active Cases





Today per 1M Active cases = Confirmed – Recovered – Deaths



Per IM:	loday	Change
Active Cases	214	+3%
Confirmed	9 new	+3%
Deaths	0.6 new	+3%
Recovered	3 new	+3%

GE Healthcare

Global Summary



Volume		Today		Tota	since 2	2 Jan	Pe	
	Active Cases	Confirmed	Deaths	Recovered	Total Confirmed	Total Deaths	Total Recovered	
US	669,903	25,240	1,433	1,992	784,326	42,094	72,329	Irelar
UK	108,860	4,684	455	10	125,856	16,550	446	Belgi
Italy	108,237	2,256	454	1,822	181,228	24,114	48,877	Spair
Spain	98,771	1,536	399	3,230	200,210	20,852	80,587	US
France	98,152	2,383	548	853	156,480	20,292	38,036	Portu
Turkey	75,410	4,674	123	1,454	90,980	2,140	13,430	Qata
Germany	50,703	1,881	276	3,500	147,065	4,862	91,500	Italy
Netherlands	29,502	750	67	0	33,588	3,764	322	Neth
Belgium	25,260	1,487	145	138	39,983	5,828	8,895	UK
Canada	23,389	2,025	162	696	37,657	1,725	12,543	Franc
Portugal	19,518	657	21	0	20,863	735	610	Norw
Iran	19,023	1,294	91	2,250	83,505	5,209	59,273	Swed
Ireland	14,888	401	77	0	15,652	687	77	Singa
Sweden	12,647	392	40	0	14,777	1,580	550	Israe
Israel	9,487	222	5	295	13,713	177	4,049	Turke
Japan	9,402	0	0	0	10,797	236	1,159	Cana
Singapore	7,202	1,426	0	33	8,014	11	801	Germ
Norway	6,943	78	16	0	7,156	181	32	Iran
Qatar	5,451	567	1	37	6,015	9	555	Japai
South Korea	2,324	13	2	72	10,674	236	8,114	South
China	1,436	12	0	55	83,817	4,636	77,745	China
Total World	1,656,535	70,880	4,942	21,835	2,472,258	169,985	645,738	Total

Per 1M		Today			Tota	2 Jan	
	Active Cases	Confirmed	Deaths	Recovered	Total Confirmed	Total Deaths	Total Recovered
Ireland	3,015	81	16	0	3,170	139	16
Belgium	2,180	128	13	12	3,450	503	767
Spain	2,113	33	9	69	4,282	446	1,724
US	2,024	76	4	6	2,370	127	219
Portugal	1,914	64	2	0	2,046	72	60
Qatar	1,892	197	0	13	2,088	3	193
Italy	1,790	37	8	30	2,997	399	808
Netherlands	1,722	44	4	0	1,960	220	19
UK	1,604	69	7	0	1,854	244	7
France	1,504	37	8	13	2,397	311	583
Norway	1,281	14	3	0	1,320	33	6
Sweden	1,252	39	4	0	1,463	156	54
Singapore	1,231	244	0	6	1,370	2	137
Israel	1,096	26	1	34	1,584	20	468
Turkey	894	55	1	17	1,079	25	159
Canada	620	54	4	18	998	46	332
Germany	605	22	3	42	1,755	58	1,092
Iran	226	15	1	27	994	62	706
Japan	74	0	0	0	85	2	9
South Korea	45	0	0	1	208	5	158
China	1	0	0	0	58	3	54
Total World	214	9	1	3	320	22	84

In the last 4 days, active cases **worldwide** increased 9%

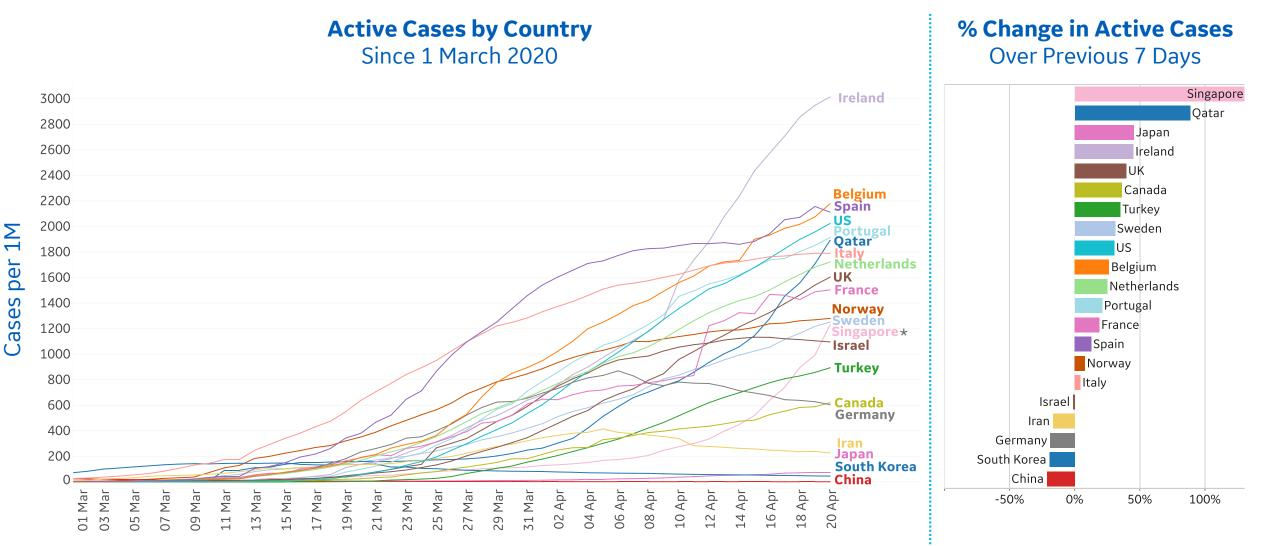
Since 15 April, recovered cases in **Germany** increased 29%



Updated 21 April 2020, 1:00 GMT

Trends in Active Cases



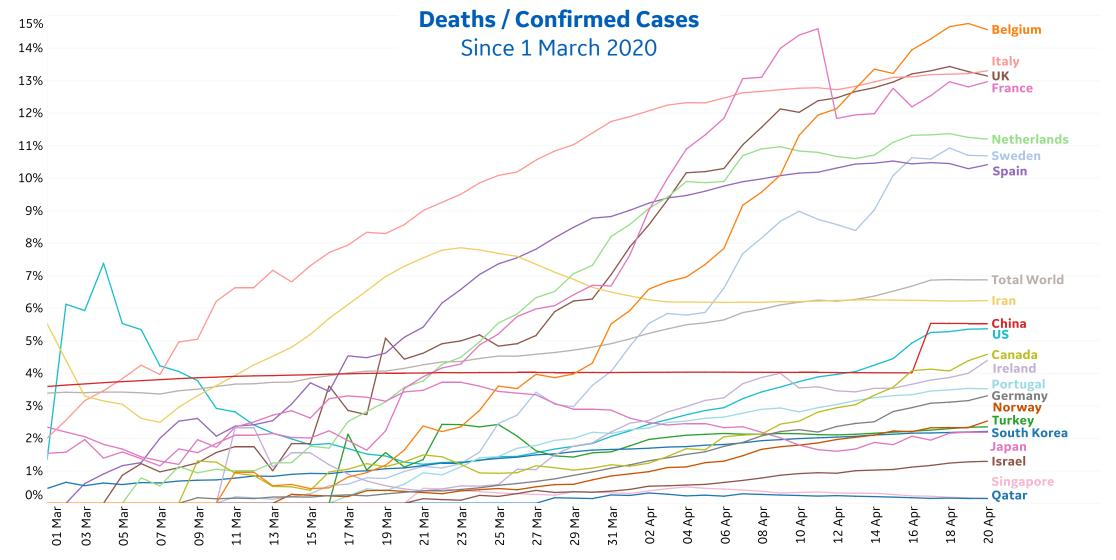


* The sudden rise in Singapore's active cases is the result of increased testing among work permit holders.



Updated 21 April 2020, 1:00 GMT

Fatality Rate over time by Country



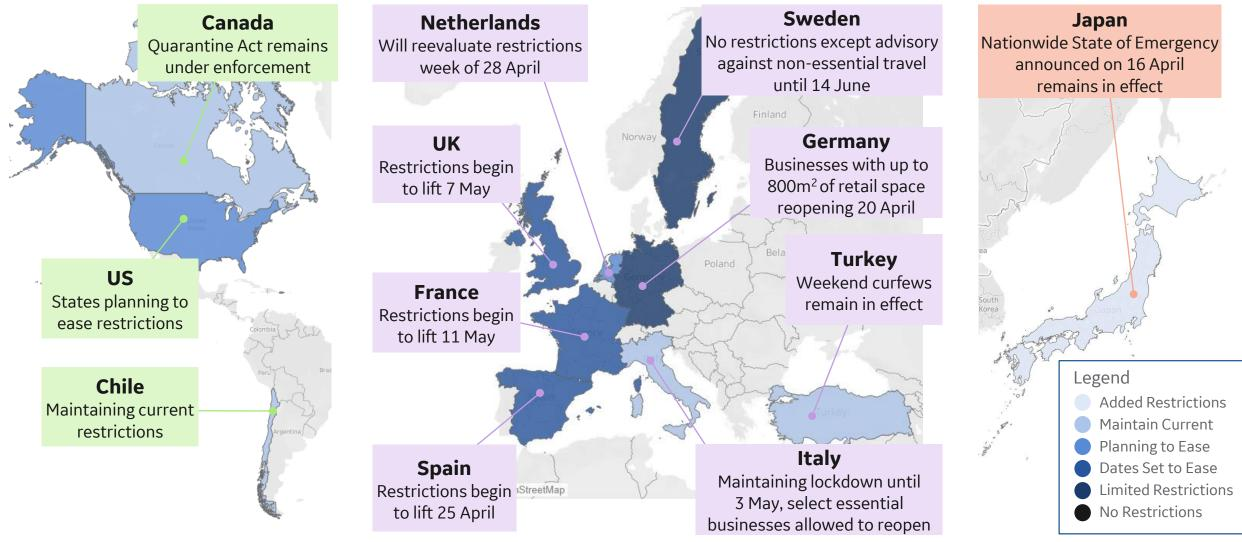
Updated 21 April 2020, 1:00 GMT

4

၀ိ၀

Feature: Opening Up – Current Policies in Select Countries 🤔



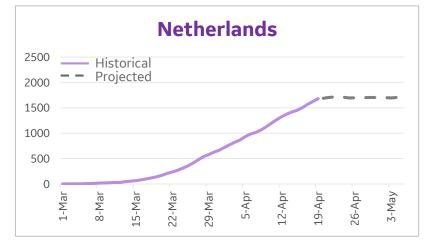


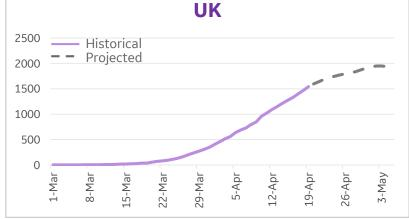
Healthcare

Feature: Active Cases per 1M in Select European Countries

Historical and Projected* Active Cases per 1M

* Projections modeled by GE Research using the SIR System Dynamics Model

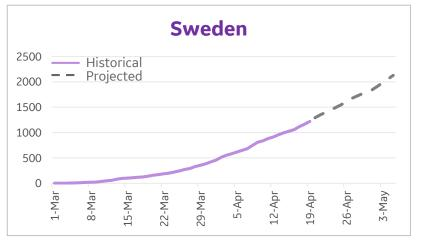














Updated 21 April 2020, 1:00 GMT

Europe & Middle East

Per 1M in Region .

	Today	Change
Active Cases	805	+1%
Confirmed	30 new	+2%
Deaths	3 new	+3%
Recovered	17 new	+4%

Most Active Cases per 1M

Ireland	3,015
Belgium	2,180
Spain	2,113
Portugal	1,914
Qatar	1,892
Italy	1,790
Netherlands	1,722
UK	1,604
France	1,504
Norway	1,281

* Excludes regions with population < 1M

GE Healthcare

Active Cases (Deaths) per 1M 319 (18) 1,281 (33) Active cases = 1,252 Confirmed – Recovered – Deaths (156) 1,003 (30 2,000+ 0 342 (3)385 (14) 603 1,72 213 (5) 604 (10) 605 (244)(58) 48R 119 (3) (18) 166 137 410 501 Madrid (52) 1,504 (17) (21) 335 (311) (165) Conf: 8,550 (25) (37) 268 645 (1, 103)(15) (14) 103 76-466 (6) 80(26) 249 Zurich 894 2,113 178 Conf: 2,156 . (25) (446)(66) 2 81 (0.2) 562 (10) 11 (2) 226 (62) 1,096 (20) 379 Algeria 12 Libya Egypt .892 255 593 133 (3)(4) (1) © 2020 Mapbox © OpenStreetMap

Updated 21 April 2020, 1:00 GMT

1.4.1

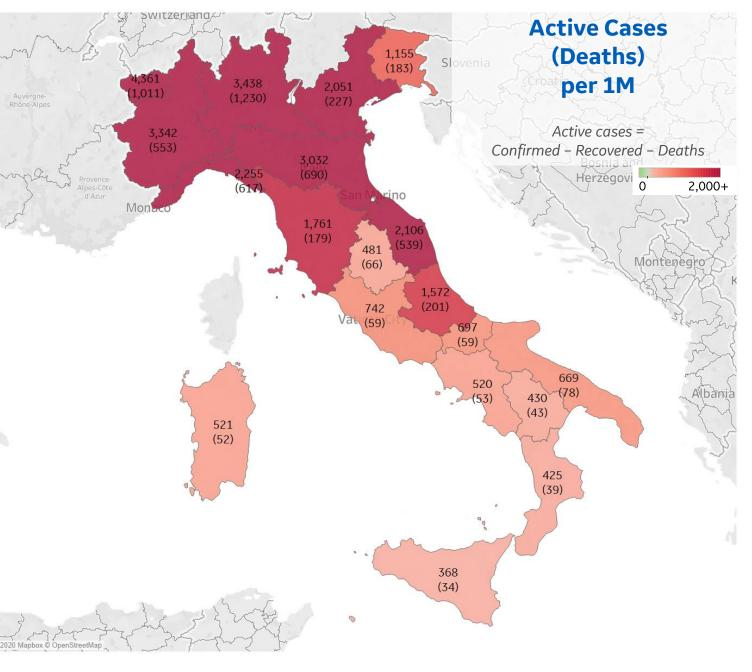
GE HEALTHCARE COMMAND CENTERS

Italy

Per :	1M in Region	
	Today	Change
Active Cases	1,790	-0.02%
Confirmed	37 new	+3%
Deaths	8 new	+3%
Recovered	30 new	+3%

Most Active Cases per 1M

Lombardia	3,438
Piemonte	3,342
Emilia-Romagna	3,032
Liguria	2,255
Marche	2,106
Veneto	2,051
Trentino-Alto Adi	1,851
Toscana	1,761
Abruzzo	1,572
Sudtirol	1,436



GE Healthcare

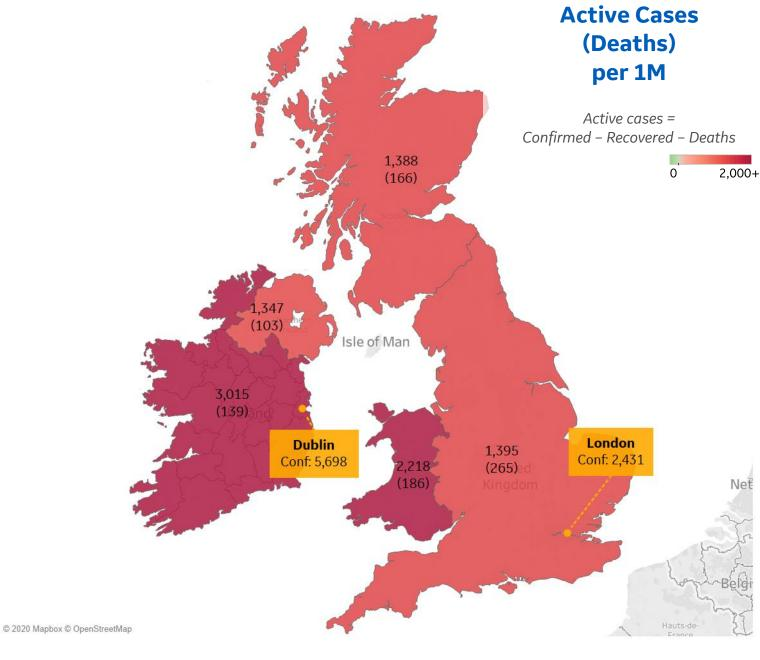
Updated 21 April 2020, 1:00 GMT

UK & Ireland

Per 1M		
	Today	Change
Active Cases	1,699	+4%
Confirmed	70 new	+4%
Deaths	7 new	+3%
Recovered	0.1 new	+2%

Most Active Cases per 1M

Ireland	3,015
Wales	2,218
England	1,395
Scotland	1,388
Northern Ireland	1,347





Updated 21 April 2020, 1:00 GMT

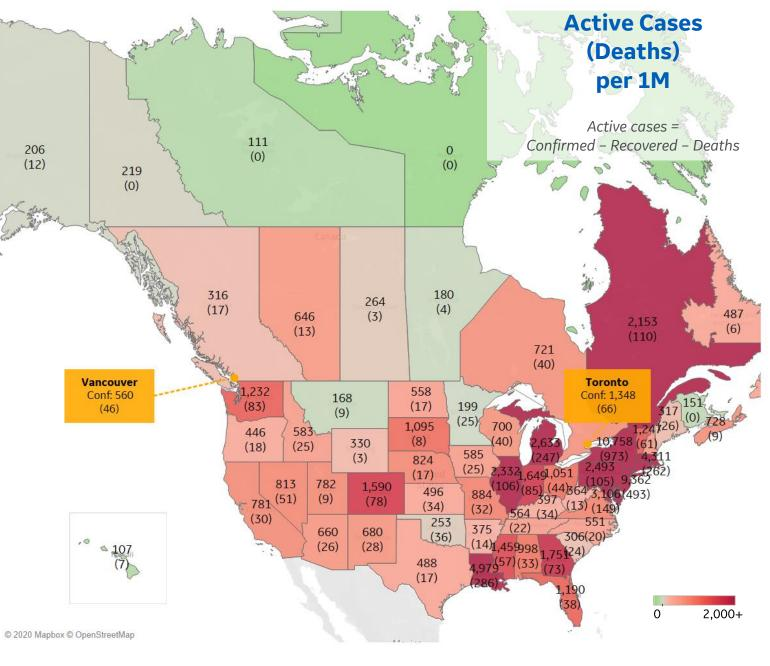
GE HEALTHCARE COMMAND CENTERS

US & Canada

Per 1M		
	Today	Change
Active Cases	1,880	+3%
Confirmed	74 new	+3%
Deaths	4 new	+4%
Recovered	7 new	+3%

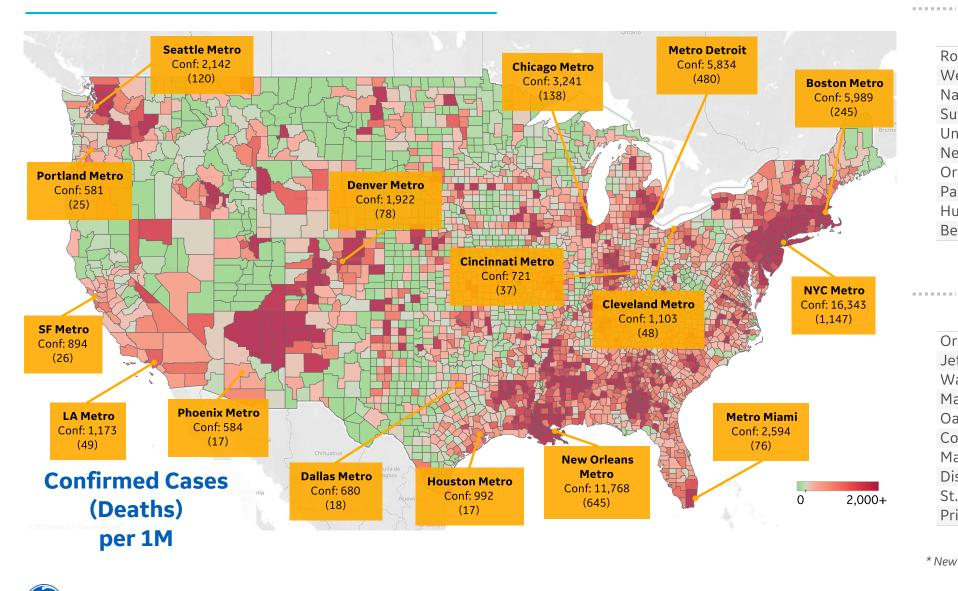
Most Active Cases per 1M

New York	10,758
New Jersey	9,362
Connecticut	5,166
Louisiana	4,979
Rhode Island	4,649
Massachusetts	4,311
DC	3,106
Michigan	2,633
Pennsylvania	2,493
Illinois	2,332





US by County & Metro Area



Top 10 Northeast Counties Confirmed Cases per 1M

.

.

Rockland County, NY	29,028
Westchester County, NY	25,122
Nassau County, NY	22,608
Suffolk County, NY	19,048
Union County, NJ	17,924
New York City*	16,941
Orange County, NY	16,922
Passaic County, NJ	16,896
Hudson County, NJ	16,583
Bergen County, NJ	13,957

Top 10 Other US Counties Confirmed Cases per 1M

Orleans Parish, LA	15,758
Jefferson Parish, LA	13,320
Wayne County, MI	7,953
Macomb County, MI	5,063
Oakland County, MI	4,913
Cook County, IL	4,291
Marion County, IN	4,201
District of Columbia, DC	4,147
St. Tammany Parish, LA	4,059
Prince George's County, MD	3,940

Note: Includes counties ≥ 250K population * New York City counties aggregated into one reporting area

GE HEALTHCARE COMMAND CENTERS 11

Updated 21 April 2020, 1:00 GMT

GE Healthcare

Oceania

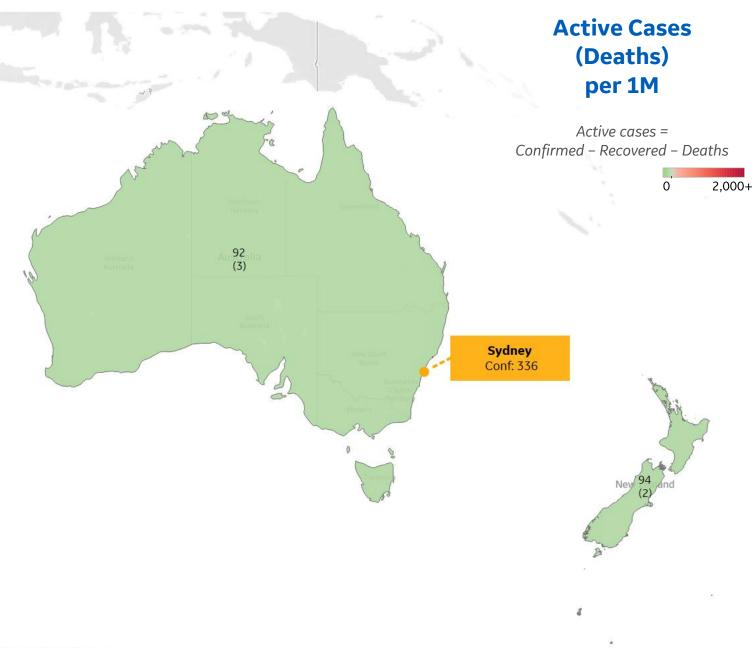
Per 1M in Region

	Today	Change
Active Cases	90	-2%
Confirmed	0.3 new	+0.1%
Deaths	0 new	+0%
Recovered	2 new	+1%

Most Active Cases per 1M

New Zealand	94
Australia	92

* Excludes regions with population < 1M





© 2020 Mapbox © OpenStreetMap

Latin & South America

Per 1M in Region

	Today	Change
Active Cases	94	+8%
Confirmed	9 new	+6%
Deaths	0.4 new	+6%
Recovered	1 new	+2%

Most Active Cases per 1M

Panama	968
Ecuador	480
Dominican Repub	398
Chile	298
Peru	270
Costa Rica	104
Brazil	75
Cuba	68
Jamaica	65
Uruguay	61

* Excludes regions with population < 1M

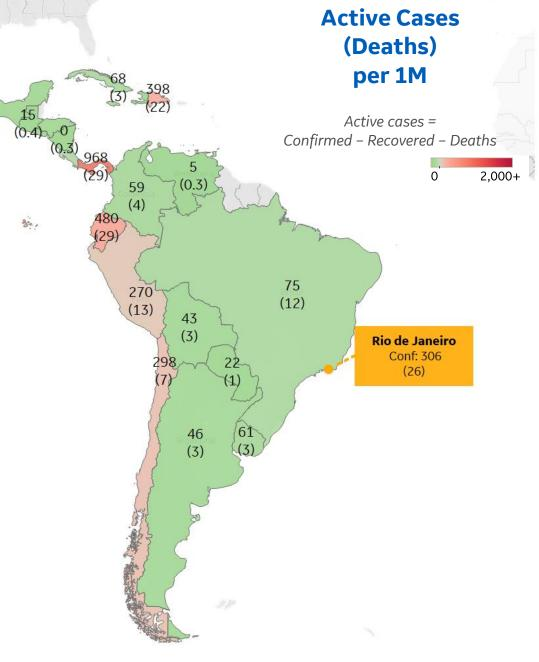




Updated 21 April 2020, 1:00 GMT

38

(5)



Asia

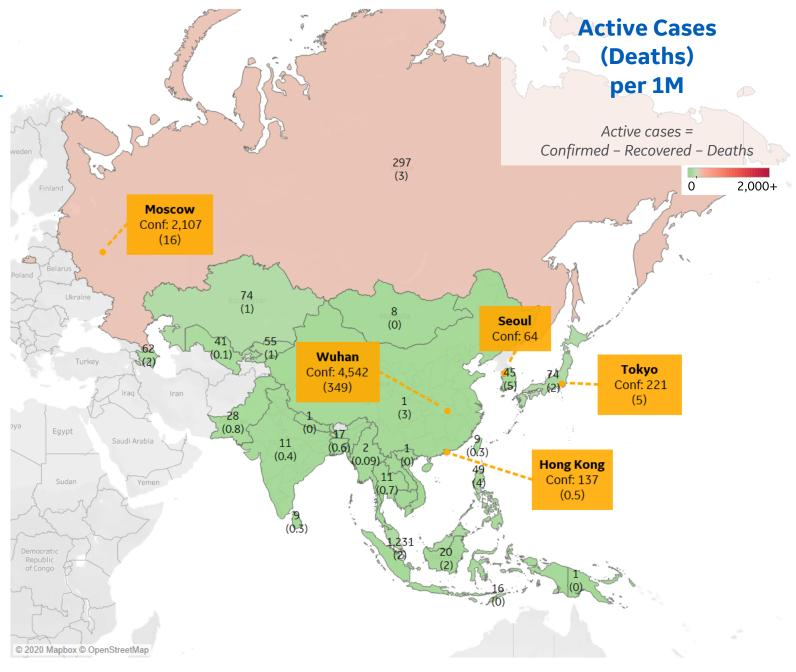
P	er 1M in Region	
	Today	Change
Active Cases	24	+7%
Confirmed	2 new	+4%
Deaths	0.03 new	+2%
Recovered	0.3 new	+1%

Most Active Cases per 1M

Singapore	1,231
Russia	297
Japan	74
Kazakhstan	74
Malaysia	63
Azerbaijan	62
Kyrgyzstan	55
Philippines	49
South Korea	45
Uzbekistan	41

* Excludes regions with population < 1M





Africa

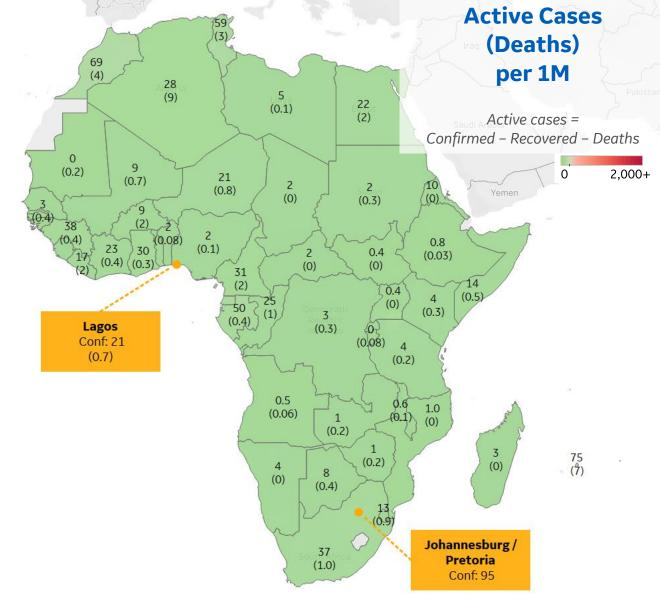
Per 1M in Region		
	Today	Change
Active Cases	12	+4%
Confirmed	0.9 new	+5%
Deaths	0.03 new	+3%
Recovered	0.4 new	+11%

Most Active Cases per 1M

Mauritius	75
Morocco	69
Tunisia	59
Equatorial Guinea	51
Gabon	50
Guinea	38
South Africa	37
Cameroon	31
Ghana	30
Algeria	28

* Excludes regions with population < 1M

GE Healthcare



© 2020 Mapbox © OpenStreetMap

Sources

Johns Hopkins Coronavirus Resource Center: https://coronavirus.jhu.edu/map.html

WHO Situation Reports: https://www.who.int/emergencies/diseases/novel-coronavirus-2019/situation-reports

Worldometer Coronavirus Reporting: https://www.worldometers.info/coronavirus/

Public Health England: https://www.gov.uk/government/publications/covid-19-track-coronavirus-cases

US Department of Homeland Security, Homeland Infrastructure Foundation-Level Data: https://hifld-geoplatform.opendata.arcgis.com/datasets/hospitals

City of New York, NYC Health: https://www1.nyc.gov/site/doh/covid/covid-19-data.page

Chicago Coronavirus Latest Data: https://www.chicago.gov/city/en/sites/covid-19/home/latest-data.html

National Health Commission of the PRC: http://www.nhc.gov.cn/xcs/yqtb/202003/bf66696029ba420098164607240074f8.shtml

Korean Centers for Disease Control and Prevention: http://www.cdc.go.kr/cdc_eng/

CDC, Severe Outcomes Among Patients with Coronavirus Disease 2019 (COVID-19): https://www.cdc.gov/mmwr/volumes/69/wr/mm6912e2.htm

Netherlands National Institute for Public Health and Environment: https://www.rivm.nl/

County of Los Angeles Public Health: http://publichealth.lacounty.gov/media/Coronavirus/

COVID-19 Information for Switzerland: https://www.corona-data.ch/

WHO Europe, Surveillance Report: http://www.euro.who.int/en/health-topics/health-emergencies/coronavirus-covid-19/weekly-surveillancereport

CDC, National Vital Statistics Reports: https://www.cdc.gov/nchs/data/nvsr/nvsr68/nvsr68_06-508.pdf The COVID Tracking Project: https://covidtracking.com/data/

New York Times - Coronavirus Data in the United States: https://github.com/nytimes/covid-19-data

Italian Ministry of Health: http://www.salute.gov.it/portale/nuovocoronavirus/dettaglioContenutiNuovoCoronavirus.jsp?lingua=itali ano&id=5351&area=nuovoCoronavirus&menu=vuoto

City of Toronto: <u>https://www.toronto.ca/home/covid-19/media-room/covid-19-status-of-cases-in-toronto/</u>

General Secretariat for Health, Spain: https://www.mscbs.gob.es/profesionales/saludPublica/ccayes/alertasActual/nCov-China/home.htm

US News & World Report, COVID Statistics Revisions: https://www.usnews.com/news/world/articles/2020-04-15/french-coronavirus-death-toll-risesintensive-care-numbers-down & https://www.usnews.com/news/world-report/articles/2020-04-17/china-revises-wuhan-death-toll-adding-nearly-1-300-more-coronavirus-fatalities

New South Wales Government: https://www.health.nsw.gov.au/Infectious/diseases/Pages/covid-19-latest.aspx

Provincial Health Services Authority of Canada. BC Center for Disease Control: <u>http://www.bccdc.ca/about/news-stories/stories/2020/information-on-novel-coronavirus</u>

Swiss Broadcasting Corporation, Coronavirus: the situation in Switzerland: https://www.swissinfo.ch/eng/covid-19_coronavirus--the-situation-in-switzerland/45592192

Coronavirus Cases in Japan by Prefecture, Nippon Communications Foundation: <u>https://www.nippon.com/en/japan-data/h00657/coronavirus-cases-in-japan-by-prefecture.html</u>

Government of Ireland: <u>https://www.gov.ie/en/press-release/a8debf-statement-from-the-national-public-health-emergency-team-friday-apri/</u>

CNA News, COVID Clusters in Singapore: https://www.channelnewsasia.com/news/singapore/covid-19-new-cases-1426-foreign-workersdormitory-citizen-pr-moh-12658250

WHO Europe, Principles for Transition:

http://www.euro.who.int/en/media-centre/sections/statements/2020/statement-transition-to-a-new-normal-during-the-covid-19-pandemic-must-be-guided-by-public-health-principles



Updated 21 April 2020, 1:00 GMT

GE HEALTHCARE COMMAND CENTERS 16