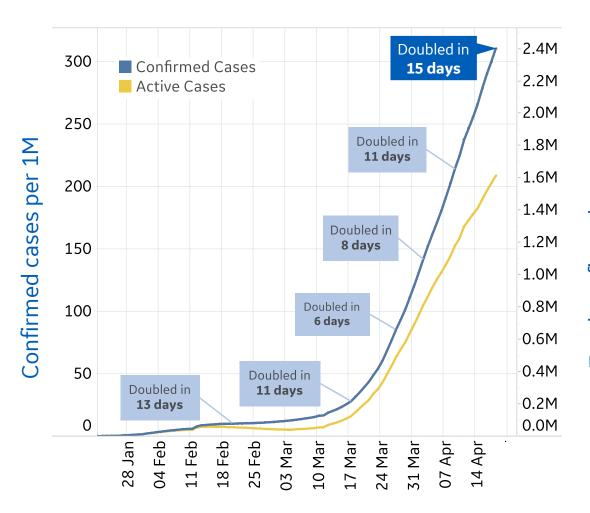
Global Confirmed & Active Cases



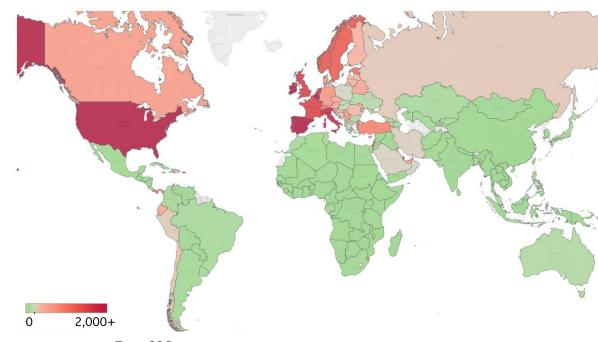
Trend since 22 Jan



Total confirmed cases

Today per 1M

Active cases = Confirmed - Recovered - Deaths



Per 1M:	Today	Change
Active Cases	209	+3%
Confirmed	11 new	+4%
Deaths	0.7 new	+3%
Recovered	4 new	+5%



Global Summary



Volume	e	Today		Total since 22 Jan			
	Active Cases	Confirmed	Deaths	Recovered	Total Confirmed	Total Deaths	Total Recovered
US	648,088	26,889	1,997	5,497	759,086	40,661	70,337
Italy	108,257	3,047	433	2,128	178,972	23,660	47,055
UK	104,641	5,858	597	22	121,172	16,095	436
Spain	100,864	6,948	410	2,560	198,674	20,453	77,357
France	97,170	4,948	399	596	154,097	19,744	37,183
Turkey	72,313	3,977	127	1,523	86,306	2,017	11,976
Germany	52,598	1,842	127	2,600	145,184	4,586	88,000
Netherlands	28,819	1,072	84	5	32,838	3,697	322
Belgium	24,056	1,313	230	409	38,496	5,683	8,757
Canada	22,222	1,277	164	883	35,632	1,563	11,847
Iran	20,070	1,343	87	1,036	82,211	5,118	57,023
Portugal	18,882	521	27	0	20,206	714	610
Ireland	14,564	493	39	0	15,251	610	77
Sweden	12,295	563	29	0	14,385	1,540	550
Israel	9,565	226	8	298	13,491	172	3,754
Japan	9,402	501	14	90	10,797	236	1,159
Norway	6,881	42	1	0	7,078	165	32
Qatar	4,922	440	0	8	5,448	8	518
South Korea	2,385	8	2	105	10,661	234	8,042
China	1,479	18	0	76	83,805	4,636	77,690
Estonia	1,324	16	2	2	1,528	40	164
Total World	1,612,432	83,620	5,534	31,584	2,401,378	165,043	623,903

Per 1M		Today		Tota	since 2	2 Jan	
	Active Cases	Confirmed	Deaths	Recovered	Total Confirmed	Total Deaths	Total Recovered
Ireland	2,950	100	8	0	3,089	124	16
Spain	2,157	149	9	55	4,249	437	1,655
Belgium	2,076	113	20	35	3,322	490	756
US	1,958	81	6	17	2,293	123	212
Portugal	1,852	51	3	0	1,982	70	60
Italy	1,791	50	7	35	2,960	391	778
Qatar	1,708	153	0	3	1,891	3	180
Netherlands	1,682	63	5	0	1,916	216	19
UK	1,541	86	9	0	1,785	237	6
France	1,489	76	6	9	2,361	302	570
Norway	1,269	8	0	0	1,306	30	6
Sweden	1,217	56	3	0	1,424	152	54
Israel	1,105	26	1	34	1,559	20	434
Estonia	998	12	2	2	1,152	30	124
Turkey	857	47	2	18	1,023	24	142
Germany	628	22	2	31	1,733	55	1,050
Canada	589	34	4	23	944	41	314
Iran	239	16	1	12	979	61	679
Japan	74	4	0	1	85	2	9
South Korea	47	0	0	2	208	5	157
China	1	0	0	0	58	3	54
Total World	209	11	1	4	311	21	81

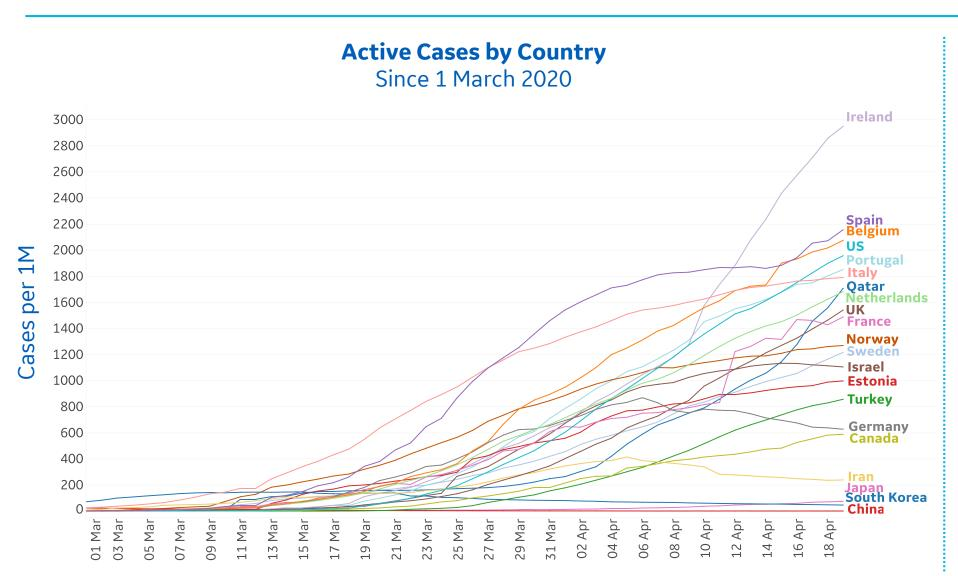
Since 16 April, active cases in **Canada** have increased 21%

Qatar reported the highest number of new confirmed cases per million

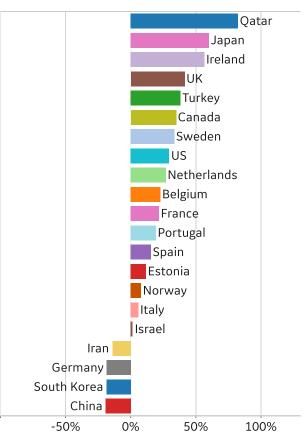


Trends in Active Cases





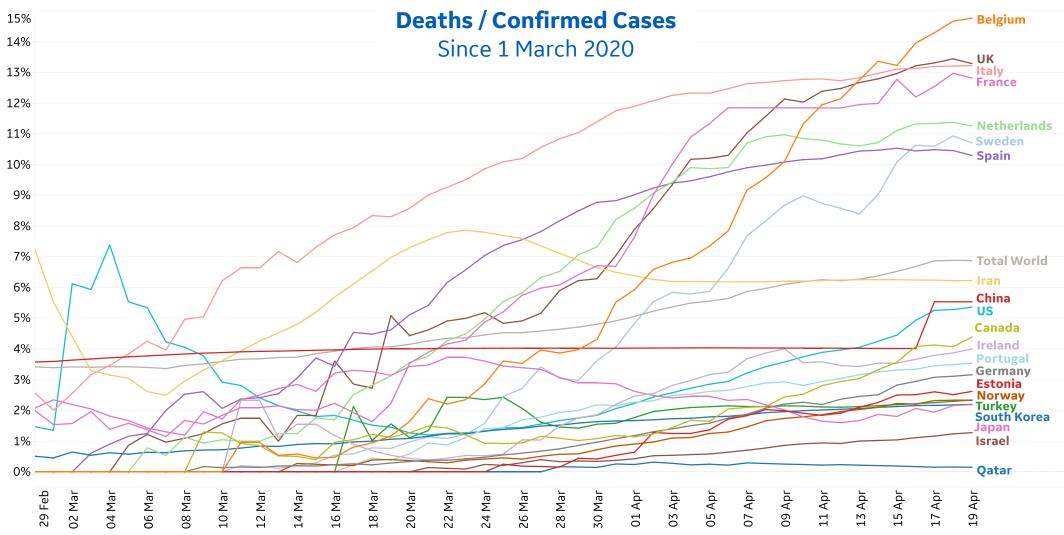
% Change in Active Cases Over Previous 7 Days





Fatality Rate over time by Country





* Large fluctuations in the French fatality rate curve during early April are caused by batched reporting from nursing homes and catch-up reporting from the Easter holiday weekend
** The sharp rise in the Chinese fatality rate curve on 17 April is due to an official revision which adds previously unaccounted for COVID deaths in Wuhan during the early days of the outbreak

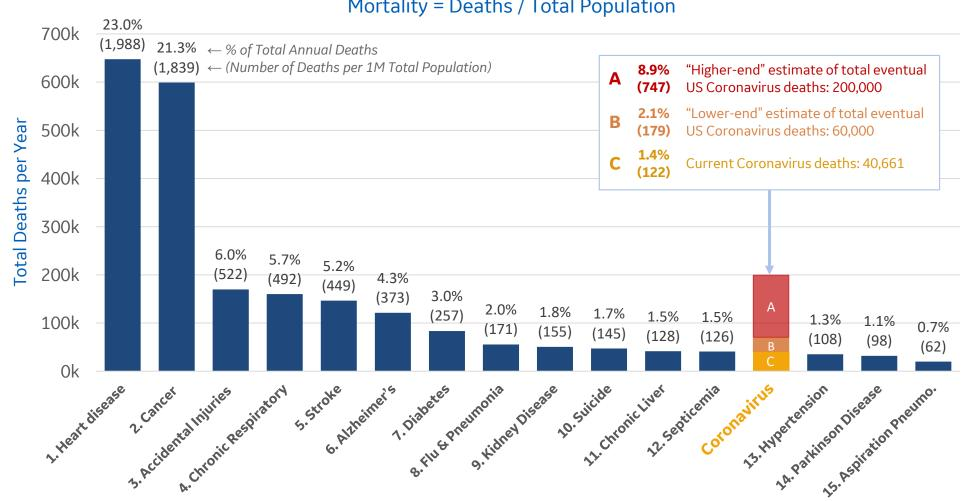


Feature: Coronavirus Mortality in the US



Top 15 Causes of US Mortality Compared to Coronavirus

Mortality = Deaths / Total Population



If other mortality rates remain steady Coronavirus will likely rank within the 3rd through 8th leading causes of US deaths in 2020.

Note: Chart uses most recent complete CDC mortality data available, 2017. Population growth since 2017 (<3%) would not significantly affect the proportions.



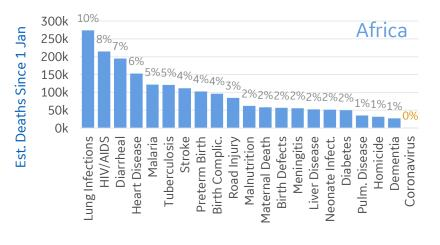
Feature: Coronavirus Mortality by WHO Region

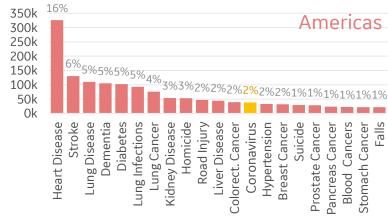
Top 20 Causes of Mortality Compared to Coronavirus: 1 January thru 19 April*

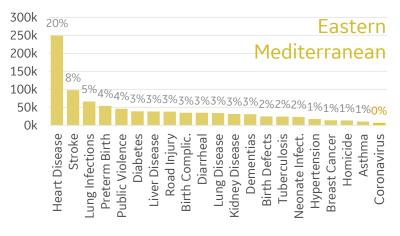
Mortality = Deaths / Total Population. Based on Coronavirus deaths officially reported to the WHO

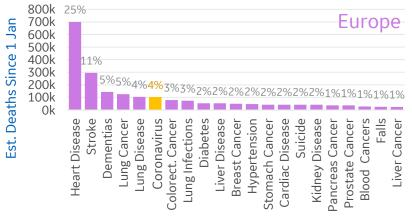


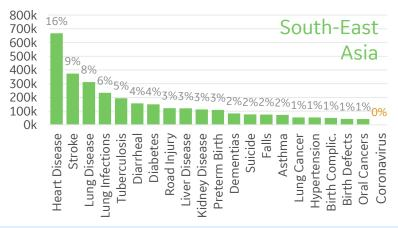


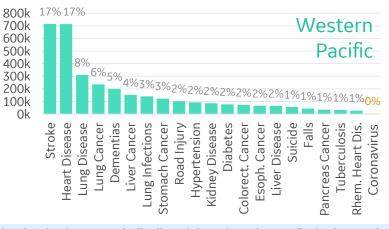












* Uses annual death data from most recent complete WHO mortality report available (2016). For simplicity, non-COVID deaths for 1 Jan – 19 Apr are estimated by assuming that deaths are evenly distributed throughout the year (i.e. basic proration).



Europe & Middle East

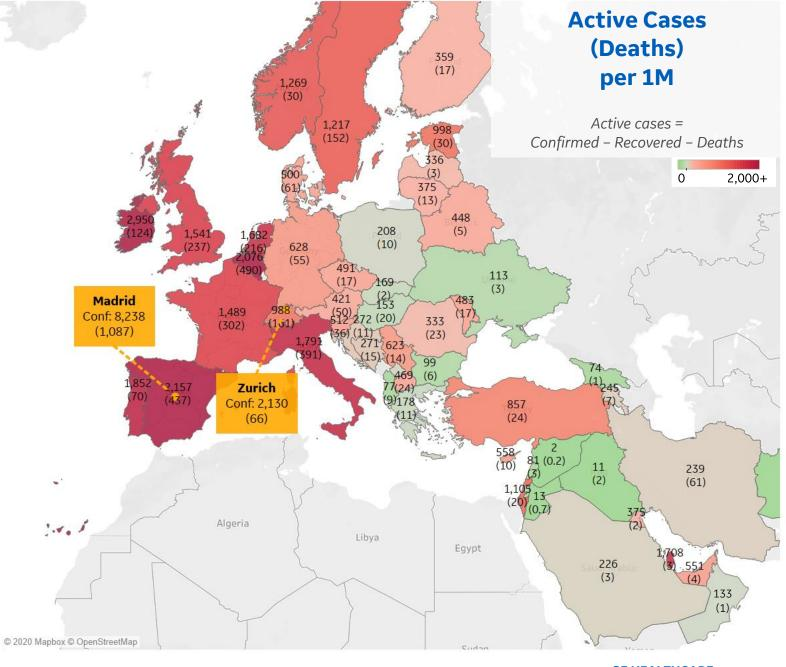
Per 1M in Region

	Today	Change
Active Cases	795	+3%
Confirmed	39 new	+3%
Deaths	3 new	+3%
Recovered	14 new	+4%

Ireland	2,950
Spain	2,157
Belgium	2,076
Portugal	1,852
Italy	1,791
Qatar	1,708
Netherlands	1,682
UK	1,541
France	1,489
Norway	1,269

^{*} Excludes regions with population < 1M



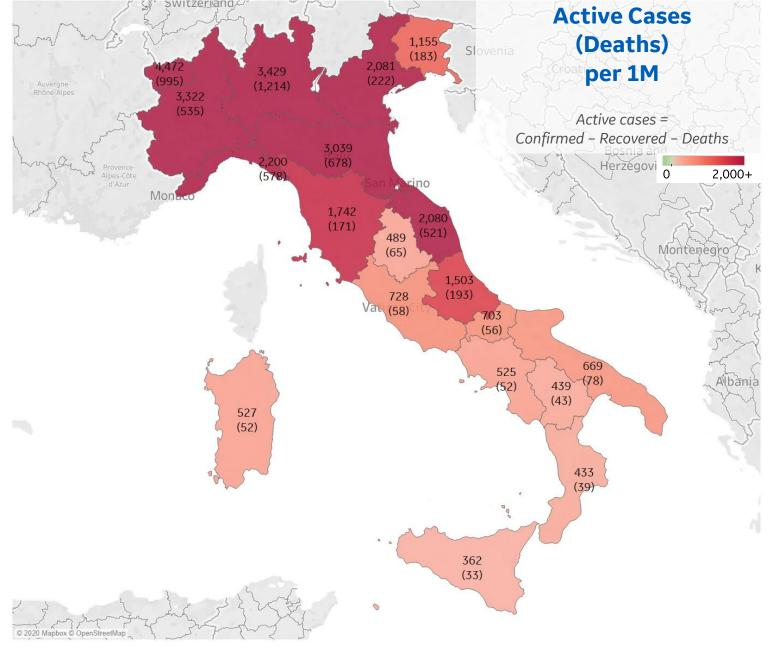


Italy

Per 1M in Region

	Today	Change
Active Cases	1,791	+0.5%
Confirmed	50 new	+4%
Deaths	7 new	+3%
Recovered	35 new	+5%

Lombardia	3,429
Piemonte	3,322
Emilia-Romagna	3,039
Liguria	2,200
Veneto	2,081
Marche	2,080
Trentino-Alto Adi	1,851
Toscana	1,742
Abruzzo	1,503
Sudtirol	1,451



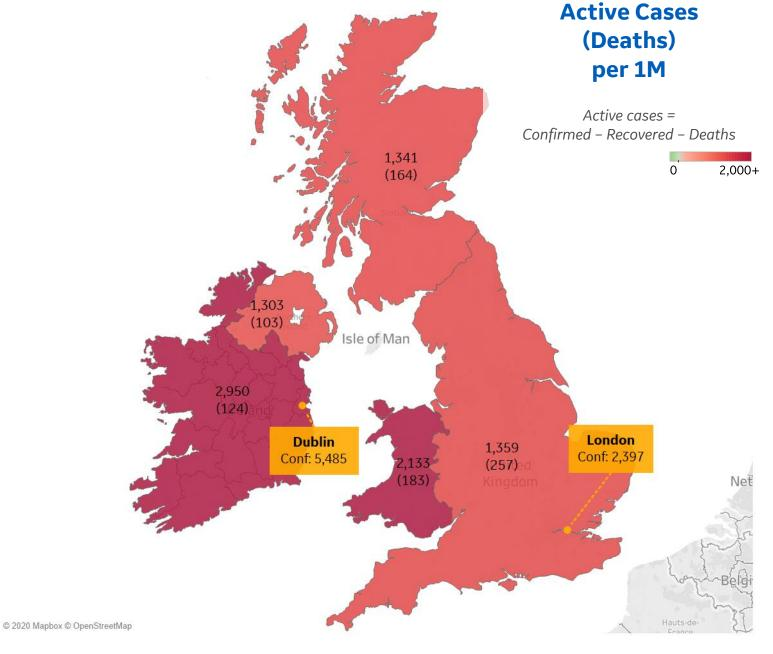


UK & Ireland

Per 1M in Region

	Today	Change
Active Cases	1,637	+5%
Confirmed	87 new	+5%
Deaths	9 new	+4%
Recovered	0.3 new	+4%

Ireland	2,950
Wales	2,133
	•
England	1,359
Scotland	1,341
Northern Ireland	1,303



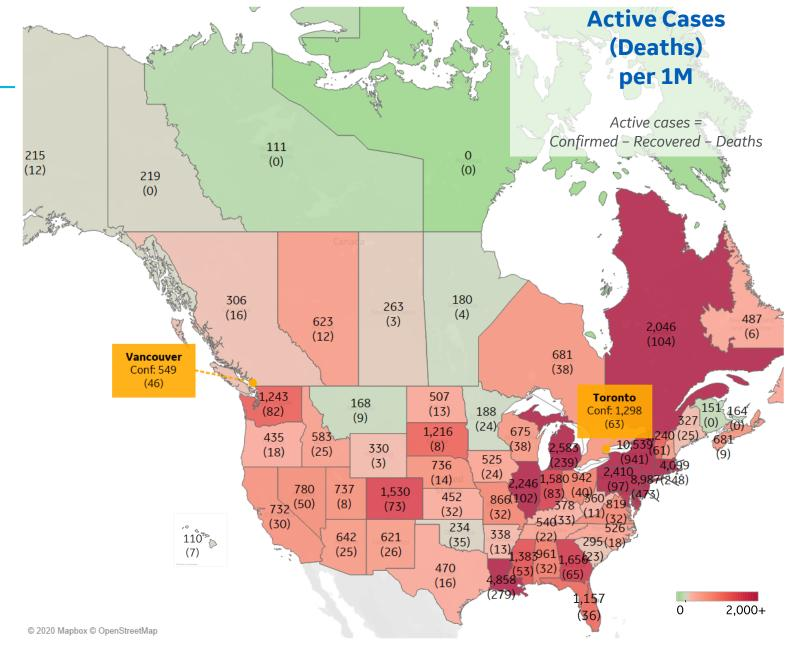


US & Canada

Per 1M in Region

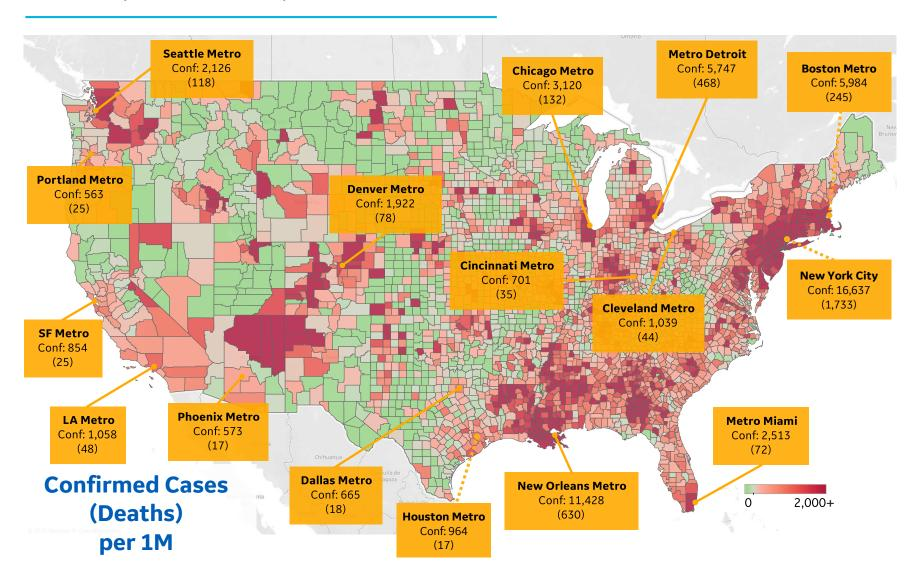
	Today	Change
Active Cases	1,818	+3%
Confirmed	76 new	+4%
Deaths	6 new	+5%
Recovered	17 new	+8%

New York	10,539
New Jersey	8,987
Louisiana	4,858
Connecticut	4,704
Rhode Island	4,291
Massachusetts	4,099
DC	2,940
Michigan	2,583
Pennsylvania	2,410
Illinois	2,246





US by County & Metro Area



Top 10 Northeast Counties

Confirmed Cases per 1M

Rockland County, NY	28,743
Westchester County, NY	24,602
Nassau County, NY	22,118
Suffolk County, NY	18,209
Union County, NJ	17,272
Orange County, NY	16,922
New York City**	16,637
Passaic County, NJ	16,516
Hudson County, NJ	15,595
Bergen County, NJ	13,558

Top 10 Other US Counties

Confirmed Cases per 1M

Orleans Parish, LA	15,379
Jefferson Parish, LA	12,930
Wayne County, MI	7,827
Macomb County, MI	4,989
Oakland County, MI	4,858
Cook County, IL	4,130
Marion County, IN	4,032
District of Columbia, DC	3,957
St. Tammany Parish, LA	3,882
Prince George's County, MD	3,679

* Includes counties ≥ 250K population



^{**} New York City counties aggregated into one reporting area

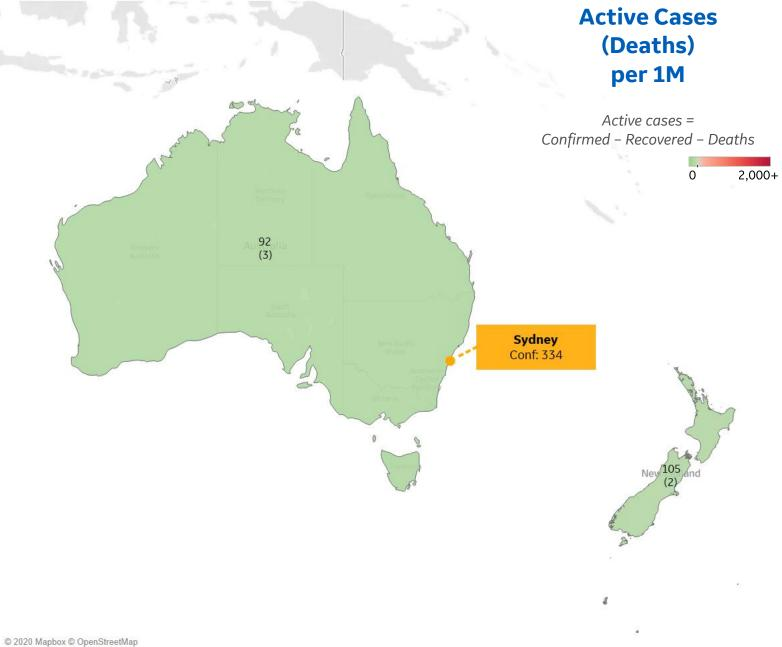
Oceania

Per 1M in Region

	Today	Change
Active Cases	92	-1%
Confirmed	0.3 new	+0.1%
Deaths	0.03 new	+1%
Recovered	1 new	+1%

N 1 1	405
New Zealand	105
Australia	92

^{*} Excludes regions with population < 1M





Latin & South America

Per 1M in Region

	Today	Change
Active Cases	94	+3%
Confirmed	8 new	+7%
Deaths	0.5 new	+9%
Recovered	6 new	+15%

Panama	930
Ecuador	450
Dominican Repub	377
Chile	294
Peru	255
Costa Rica	107
Brazil	66
Cuba	66
Trinidad and Toba	61
Uruguay	60

^{*} Excludes regions with population < 1M








Asia

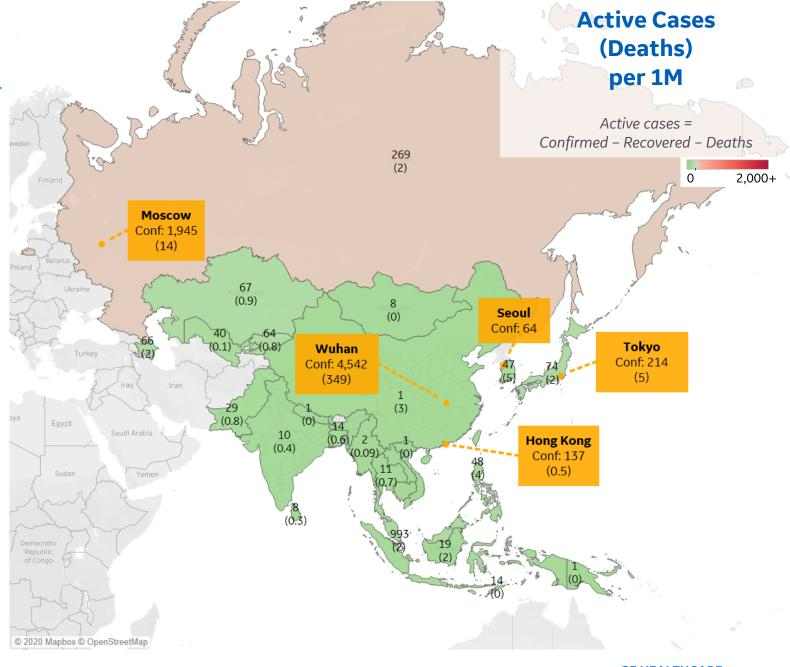
Per 1M in Region

	Today	Change
Active Cases	23	+10%
Confirmed	3 new	+6%
Deaths	0.04 new	+3%
Recovered	0.4 new	+1%

Singapore	993
Russia	269
Japan	74
Kazakhstan	67
Azerbaijan	66
Malaysia	65
Kyrgyzstan	64
Philippines	48
South Korea	47
Uzbekistan	40

^{*} Excludes regions with population < 1M





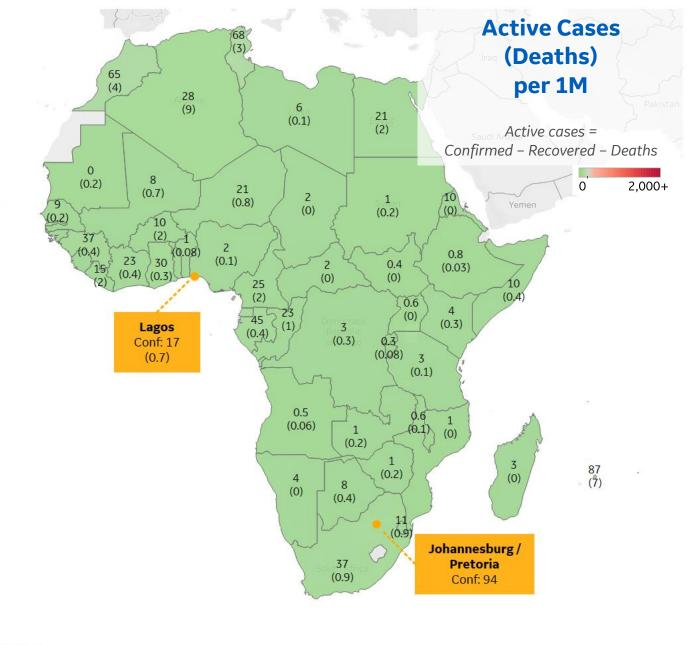
Africa

Per 1M in Region

	Today	Change
Active Cases	12	+4%
Confirmed	0.9 new	+6%
Deaths	0.05 new	+6%
Recovered	0.4 new	+10%

Mauritius	87
Tunisia	68
Morocco	65
Equatorial Guinea	53
Gabon	45
South Africa	37
Guinea	37
Ghana	30
Algeria	28
Cameroon	25

^{*} Excludes regions with population < 1M







Sources



Johns Hopkins Coronavirus Resource Center:

https://coronavirus.jhu.edu/map.html

WHO Situation Reports:

https://www.who.int/emergencies/diseases/novel-coronavirus-2019/situation-reports

Worldometer Coronavirus Reporting:

https://www.worldometers.info/coronavirus/

Public Health England:

https://www.gov.uk/government/publications/covid-19-track-coronavirus-cases

US Department of Homeland Security, Homeland Infrastructure Foundation-Level Data:

https://hifld-geoplatform.opendata.arcgis.com/datasets/hospitals

City of New York, NYC Health:

https://www1.nyc.gov/site/doh/covid/covid-19-data.page

Chicago Coronavirus Latest Data:

https://www.chicago.gov/city/en/sites/covid-19/home/latest-data.html

National Health Commission of the PRC:

http://www.nhc.gov.cn/xcs/yqtb/202003/bf66696029ba420098164607240074f8.shtml

Netherlands National Institute for Public Health and Environment:

https://www.rivm.nl/

CDC, Severe Outcomes Among Patients with Coronavirus Disease 2019 (COVID-19):

https://www.cdc.gov/mmwr/volumes/69/wr/mm6912e2.htm

Italian Ministry of Health:

http://www.salute.gov.it/portale/nuovocoronavirus/dettaglioContenutiNuovoCoronavirus.jsp?lingua=italiano&i

d=5351&area=nuovoCoronavirus&menu=vuoto

County of Los Angeles Public Health:

http://publichealth.lacounty.gov/media/Coronavirus/

COVID-19 Information for Switzerland:

https://www.corona-data.ch/

WHO Europe, Surveillance Report:

http://www.euro.who.int/en/health-topics/health-emergencies/coronavirus-covid-19/weekly-surveillance-report

CDC, National Vital Statistics Reports:

https://www.cdc.gov/nchs/data/nvsr/nvsr68/nvsr68_06-508.pdf

The COVID Tracking Project:

https://covidtracking.com/data/

New York Times - Coronavirus Data in the United States:

https://github.com/nytimes/covid-19-data

City of Toronto:

https://www.toronto.ca/home/covid-19/media-room/covid-19-status-of-cases-in-toronto/

General Secretariat for Health, Spain:

https://www.mscbs.gob.es/profesionales/saludPublica/ccayes/alertasActual/nCov-China/home.htm

Korean Centers for Disease Control and Prevention:

http://www.cdc.go.kr/cdc_eng/

US News & World Report, COVID Statistics Revisions:

 $\frac{\text{https://www.usnews.com/news/world/articles/2020-04-15/french-coronavirus-death-toll-rises-intensive-care-numbers-down}{\& \text{https://www.usnews.com/news/world-report/articles/2020-04-15/french-coronavirus-death-toll-rises-intensive-care-numbers-down & \text{https://www.usnews.com/news/world-rises-intensive-care-numbers-down & \text{https://www.usnews.com/news/world-ri$

17/china-revises-wuhan-death-toll-adding-nearly-1-300-more-coronavirus-fatalities

New South Wales Government:

https://www.health.nsw.gov.au/Infectious/diseases/Pages/covid-19-latest.aspx

Provincial Health Services Authority of Canada. BC Center for Disease Control:

http://www.bccdc.ca/about/news-stories/stories/2020/information-on-novel-coronavirus

Swiss Broadcasting Corporation, Coronavirus: the situation in Switzerland:

https://www.swissinfo.ch/eng/covid-19_coronavirus--the-situation-in-switzerland/45592192

Coronavirus Cases in Japan by Prefecture, Nippon Communications Foundation:

https://www.nippon.com/en/japan-data/h00657/coronavirus-cases-in-japan-by-prefecture.html

Population Pyramid, Ireland:

https://www.populationpyramid.net/ireland/2019/

Government of Ireland:

https://www.gov.ie/en/press-release/a8debf-statement-from-the-national-public-health-emergency-team-friday-apri/

Department of Health of Ireland, Public Health Measures in place until 5 May:

https://www.gov.ie/en/publication/cf9b0d-new-public-health-measures-effective-now-to-prevent-further-spread-o/

WHO, Disease Burden and Mortality Estimates:

https://www.who.int/healthinfo/global_burden_disease/estimates/en/

